COUNTY PROFILE: Baker County, Florida

US COUNTY PERFORMANCE

The Institute for Health Metrics and Evaluation (IHME) at the University of Washington analyzed the performance of all 3,142 US counties or county-equivalents in terms of life expectancy at birth, mortality rates for select causes, alcohol use, smoking prevalence, obesity prevalence, and recommended physical activity using novel small area estimation techniques and the most up-to-date county-level information.

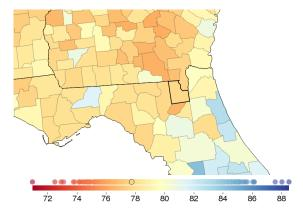
Explore more results using the interactive US Health Map data visualization (http://vizhub.healthdata.org/subnational/usa).

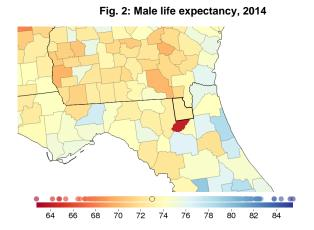
FINDINGS: LIFE EXPECTANCY

% change 1980-2014	National rank	National	Florida	Baker County	Sex
+3.0	2735	81.5	82.0	77.7	Female
+7.6	2518	76.7	76.9	73.0	Male

life expectancy at birth (years), 2014

Fig. 1: Female life expectancy, 2014





FINDINGS: ALL-CAUSE MORTALITY

Sex	Baker County	Florida	National	National rank	% change 1980-2014
Female	885.0	600.9	667.8	2748	-8.9
Male	1188.8	861.9	930.1	2490	-27.0

Fig. 3: Female all-cause mortality, 2014

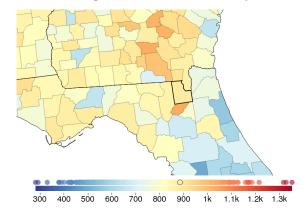
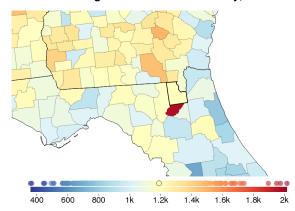


Fig. 4: Male all-cause mortality, 2014



FINDINGS: ISCHEMIC HEART DISEASE

% change 1980-2014	National rank	National	Florida	Baker County	Sex
-50.1	2131	124.9	114.9	151.9	Female
-53.1	2002	191.5	178.1	227.8	Male

rate per 100,000 population, age-standardized, 2014

Fig. 5: Female ischemic heart disease, 2014

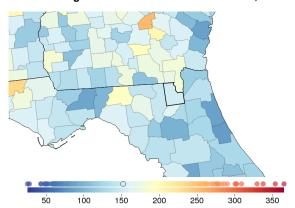


Fig. 6: Male ischemic heart disease, 2014

FINDINGS: CEREBROVASCULAR DISEASE (STROKE)

% change 1980-2014	National rank	National	Florida	Baker County	Sex
-44.9	2194	47.4	41.8	57.3	Female
-54.7	1944	48.8	41.4	55.4	Male

Fig. 7: Female cerebrovascular disease (stroke), 2014

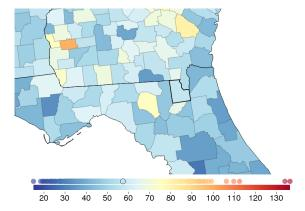
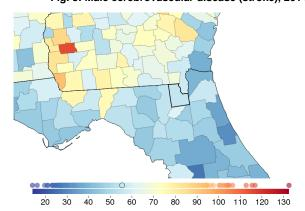


Fig. 8: Male cerebrovascular disease (stroke), 2014



FINDINGS: TRACHEAL, BRONCHUS, AND LUNG CANCER

% change 1980-2014	National rank	National	Florida	Baker County	Sex
+60.2	2839	43.8	42.7	63.9	Female
-34.1	2724	67.6	65.8	110.5	Male

rate per 100,000 population, age-standardized, 2014

Fig. 9: Female tracheal, bronchus, and lung cancer, 2014

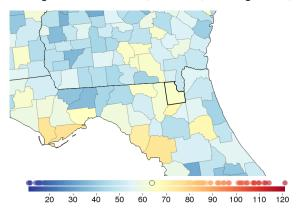
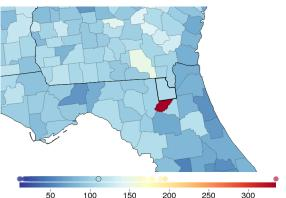


Fig. 10: Male tracheal, bronchus, and lung cancer, 2014



FINDINGS: BREAST CANCER

% change 1980-2014	National rank	National	Florida	Baker County	Sex
-2.1	2654	25.9	24.6	29.9	Female
-9.4	2448	0.3	0.3	0.4	Male

Fig. 11: Female breast cancer, 2014

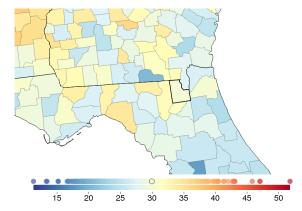
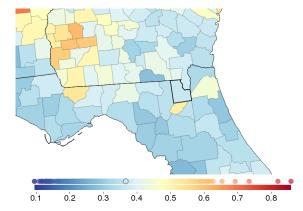


Fig. 12: Male breast cancer, 2014

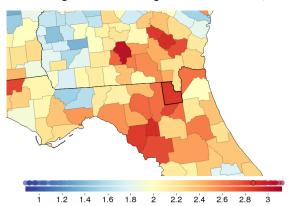


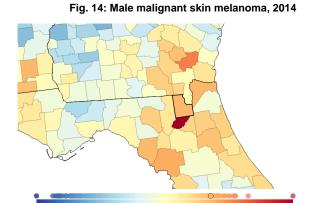
FINDINGS: MALIGNANT SKIN MELANOMA

% change 1980-2014	National rank	National	Florida	Baker County	Sex
+34.6	3104	1.9	2.0	2.9	Female
+64.7	3111	4.5	4.8	7.0	Male

rate per 100,000 population, age-standardized, 2014

Fig. 13: Female malignant skin melanoma, 2014





FINDINGS: DIABETES, UROGENITAL, BLOOD, AND ENDOCRINE DISEASES MORTALITY

% change 1980-2014	National rank	National	Florida	Baker County	Sex
+31.4	2878	49.6	40.6	81.4	Female
+39.3	2603	63.8	58.7	85.9	Male

Fig. 15: Female diabetes, urogenital, blood, and endocrine diseases mortality, 2014

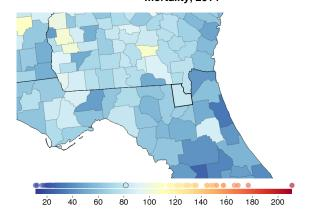
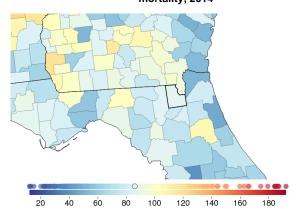


Fig. 16: Male diabetes, urogenital, blood, and endocrine diseases mortality, 2014



FINDINGS: SELF-HARM AND INTERPERSONAL VIOLENCE MORTALITY

% change 1980-2014	National rank	National	Florida	Baker County	Sex
-8.9	2367	9.0	10.1	11.8	Female
-26.9	1637	30.9	33.8	33.2	Male

rate per 100,000 population, age-standardized, 2014

Fig. 17: Female self-harm and interpersonal violence mortality, 2014

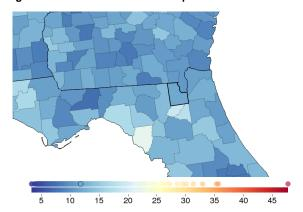


Fig. 18: Male self-harm and interpersonal violence mortality, 2014

FINDINGS: TRANSPORT INJURIES MORTALITY

% change 1980-2014	National rank	National	Florida	Baker County	Sex
-22.6	2501	8.1	8.5	18.4	Female
-42.3	1935	19.8	23.3	34.6	Male

rate per 100,000 population, age-standardized, 2014

Fig. 19: Female transport injuries mortality, 2014

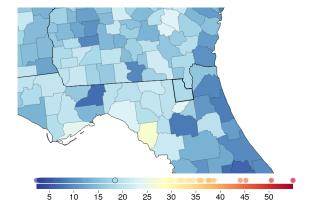
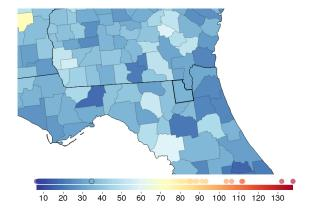


Fig. 20: Male transport injuries mortality, 2014



http://www.healthdata.org Baker County, Florida | page 5

FINDINGS: MENTAL AND SUBSTANCE USE DISORDERS MORTALITY

% change 1980-2014	National rank	National	Florida	Baker County	Sex
+401.8	1996	8.2	9.0	9.3	Female
+245.6	1863	18.7	18.9	17.3	Male

rate per 100,000 population, age-standardized, 2014

Fig. 21: Female mental and substance use disorders mortality, 2014

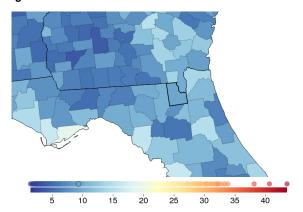
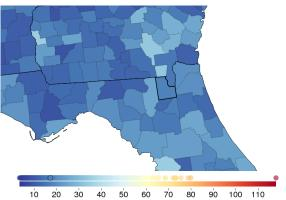


Fig. 22: Male mental and substance use disorders mortality, 2014



FINDINGS: CIRRHOSIS AND OTHER CHRONIC LIVER DISEASES MORTALITY

% change 1980-2014	National rank	National	Florida	Baker County	Sex
+5.8	2766	11.8	11.7	17.6	Female
-12.8	2368	22.2	24.3	27.8	Male

Fig. 23: Female cirrhosis and other chronic liver diseases mortality,

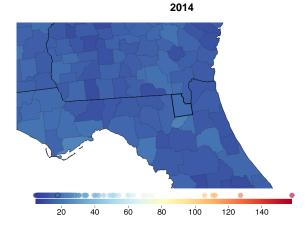
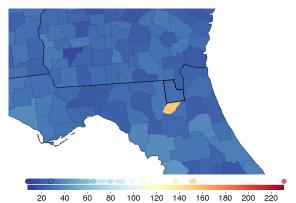


Fig. 24: Male cirrhosis and other chronic liver diseases mortality, 2014

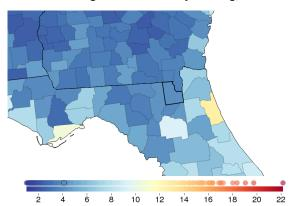


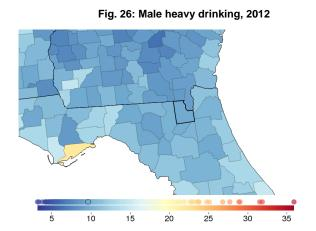
FINDINGS: HEAVY DRINKING

% change 2005-2012	National rank	National	Florida	Baker County	Sex
+10.5	1034	6.7	7.2	4.1	Female
-3.5	1286	9.9	11.0	9.6	Male

prevalence (%), age-standardized, 2012

Fig. 25: Female heavy drinking, 2012





FINDINGS: BINGE DRINKING

% change 2002-2012	National rank	National	Florida	Baker County	Sex
+9.0	1008	12.4	12.2	8.6	Female
-10.1	910	24.5	23.8	20.8	Male

prevalence (%), age-standardized, 2012

Fig. 27: Female binge drinking, 2012

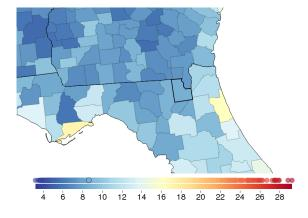
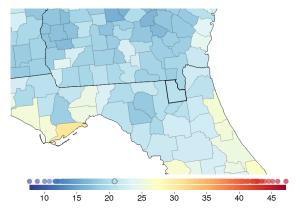


Fig. 28: Male binge drinking, 2012

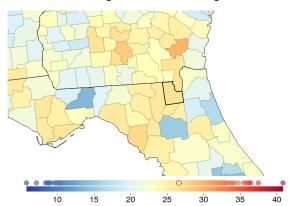


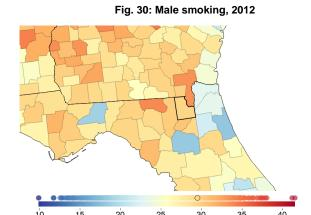
FINDINGS: SMOKING

% change 1996-2012	National rank	National	Florida	Baker County	Sex
-0.2	2749	17.9	17.6	26.6	Female
-7.6	2554	22.2	23.3	29.5	Male

prevalence (%), age-standardized, 2012

Fig. 29: Female smoking, 2012





FINDINGS: OBESITY

% change 2001-2011	National rank	National	Florida	Baker County	Sex
+24.7	2372	36.1	34.0	42.1	Female
+31.8	3032	33.8	34.3	42.7	Male

prevalence (%), age-standardized, 2011

Fig. 31: Female obesity, 2011

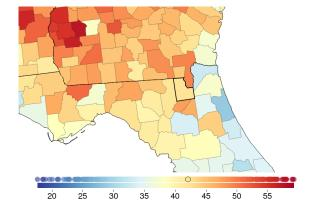
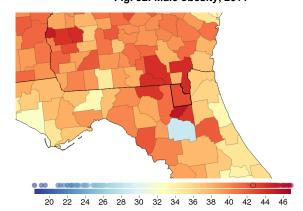


Fig. 32: Male obesity, 2011



FINDINGS: RECOMMENDED PHYSICAL ACTIVITY

Sex	Baker County	Florida	National	National rank	% change 2001-2011
Female	44.8	52.8	52.6	2362	+16.5
Male	48.2	56.0	56.3	2489	-5.2

prevalence (%), age-standardized, 2011

Fig. 33: Female recommended physical activity, 2011

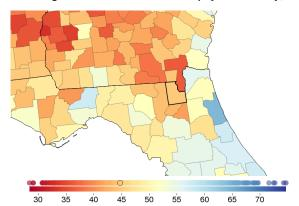
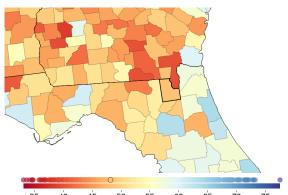


Fig. 34: Male recommended physical activity, 2011



CITATION:

Institute for Health Metrics and Evaluation (IHME), US County Profile: Baker County, Florida. Seattle, WA: IHME, 2016.

Institute for Health Metrics and Evaluation 2301 Fifth Ave., Suite 600 Seattle, WA 98121 USA

Telephone: +1-206-897-2800 E-mail: engage@healthdata.org

www.healthdata.org

