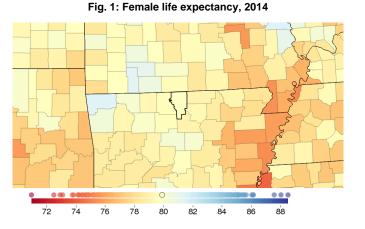
#### US COUNTY PERFORMANCE

The Institute for Health Metrics and Evaluation (IHME) at the University of Washington analyzed the performance of all 3,142 US counties or county-equivalents in terms of life expectancy at birth, mortality rates for select causes, alcohol use, smoking prevalence, obesity prevalence, and recommended physical activity using novel small area estimation techniques and the most up-to-date county-level information.

Explore more results using the interactive US Health Map data visualization (http://vizhub.healthdata.org/subnational/usa).

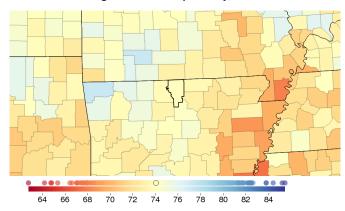
### FINDINGS: LIFE EXPECTANCY

Sex	<b>Baxter County</b>	Arkansas	National	National rank	% change 1980-2014
Female	79.9	78.9	81.5	1808	+1.2
Male	74.0	73.5	76.7	2212	+5.2



life expectancy at birth (years), 2014

Fig. 2: Male life expectancy, 2014



## FINDINGS: ALL-CAUSE MORTALITY

Sex	<b>Baxter County</b>	Arkansas	National	National rank	% change 1980-2014
Female	754.8	811.6	667.8	1811	+1.4
Male	1083.9	1150.3	930.1	2032	-17.4

rate per 100,000 population, age-standardized, 2014

Fig. 3: Female all-cause mortality, 2014

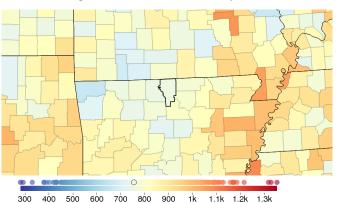
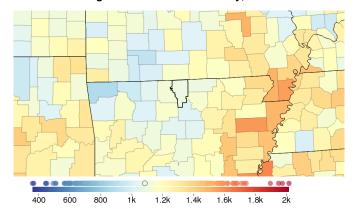


Fig. 4: Male all-cause mortality, 2014



# FINDINGS: ISCHEMIC HEART DISEASE

Sex	<b>Baxter County</b>	Arkansas	National	National rank	% change 1980-2014
Female	118.1	163.2	124.9	1102	-39.1
Male	203.3	252.2	191.5	1481	-51.3

rate per 100,000 population, age-standardized, 2014

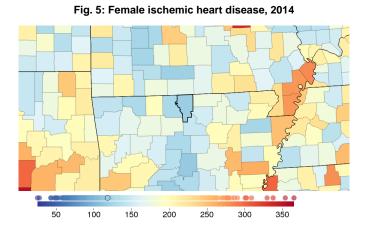
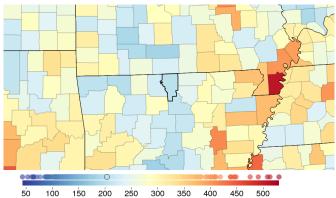


Fig. 6: Male ischemic heart disease, 2014



#### FINDINGS: CEREBROVASCULAR DISEASE (STROKE)

Sex	<b>Baxter County</b>	Arkansas	National	National rank	% change 1980-2014
Female	57.4	62.0	47.4	2202	-40.0
Male	62.6	62.4	48.8	2539	-47.7

rate per 100,000 population, age-standardized, 2014

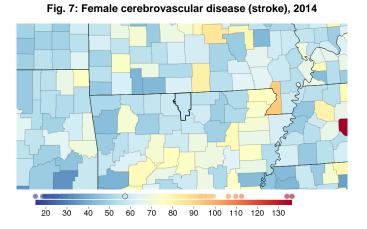
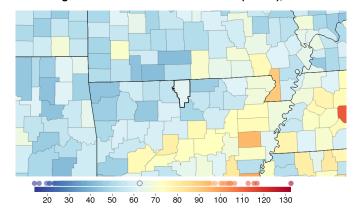


Fig. 8: Male cerebrovascular disease (stroke), 2014



### FINDINGS: TRACHEAL, BRONCHUS, AND LUNG CANCER

Sex	<b>Baxter County</b>	Arkansas	National	National rank	% change 1980-2014
Female	59.7	53.2	43.8	2640	+76.3
Male	93.0	97.4	67.6	2218	-23.6

rate per 100,000 population, age-standardized, 2014

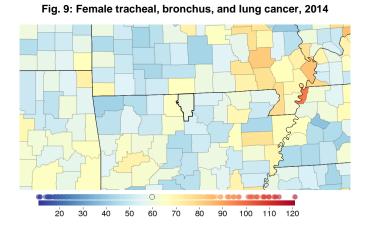


Fig. 10: Male tracheal, bronchus, and lung cancer, 2014

#### FINDINGS: BREAST CANCER

Sex	<b>Baxter County</b>	Arkansas	National	National rank	% change 1980-2014
Female	27.3	27.6	25.9	2036	-13.9
Male	0.3	0.3	0.3	1181	-12.4

rate per 100,000 population, age-standardized, 2014

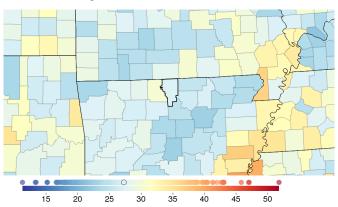
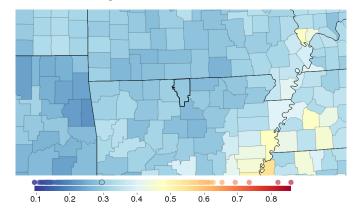


Fig. 11: Female breast cancer, 2014

Fig. 12: Male breast cancer, 2014



#### FINDINGS: MALIGNANT SKIN MELANOMA

Sex	<b>Baxter County</b>	Arkansas	National	National rank	% change 1980-2014
Female	2.2	1.9	1.9	1954	-4.7
Male	5.2	4.7	4.5	1920	+32.1

rate per 100,000 population, age-standardized, 2014

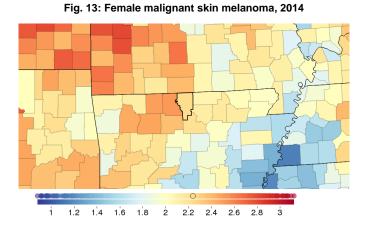


Fig. 14: Male malignant skin melanoma, 2014

ģ

### FINDINGS: DIABETES, UROGENITAL, BLOOD, AND ENDOCRINE DISEASES MORTALITY

Sex	<b>Baxter County</b>	Arkansas	National	National rank	% change 1980-2014
Female	58.5	60.9	49.6	1825	+70.6
Male	76.8	73.7	63.8	2175	+76.5

2

å

rate per 100,000 population, age-standardized, 2014

Fig. 15: Female diabetes, urogenital, blood, and endocrine diseases mortality, 2014

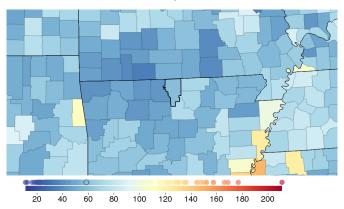
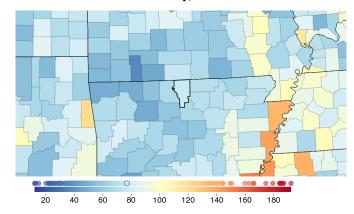


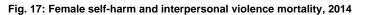
Fig. 16: Male diabetes, urogenital, blood, and endocrine diseases mortality, 2014



#### FINDINGS: SELF-HARM AND INTERPERSONAL VIOLENCE MORTALITY

Sex	<b>Baxter County</b>	Arkansas	National	National rank	% change 1980-2014
Female	14.2	13.3	9.0	2829	+31.7
Male	48.9	42.6	30.9	2873	+14.6

rate per 100,000 population, age-standardized, 2014



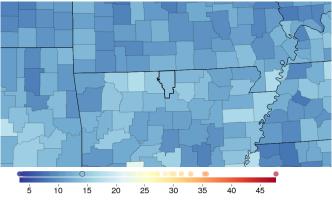
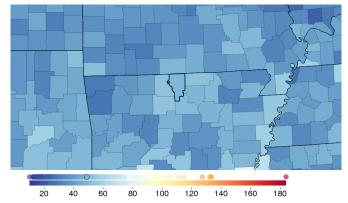


Fig. 18: Male self-harm and interpersonal violence mortality, 2014



## FINDINGS: TRANSPORT INJURIES MORTALITY

Sex	<b>Baxter County</b>	Arkansas	National	National rank	% change 1980-2014
Female	12.9	14.5	8.1	1446	-21.8
Male	37.1	33.6	19.8	2142	-26.2

rate per 100,000 population, age-standardized, 2014

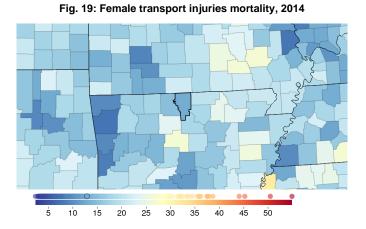
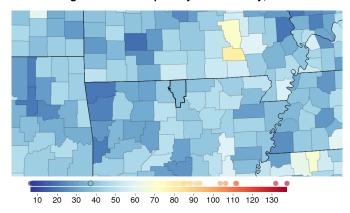


Fig. 20: Male transport injuries mortality, 2014



#### FINDINGS: MENTAL AND SUBSTANCE USE DISORDERS MORTALITY

Sex	<b>Baxter County</b>	Arkansas	National	National rank	% change 1980-2014
Female	10.6	7.1	8.2	2291	+1019.4
Male	21.2	15.1	18.7	2324	+401.8

rate per 100,000 population, age-standardized, 2014



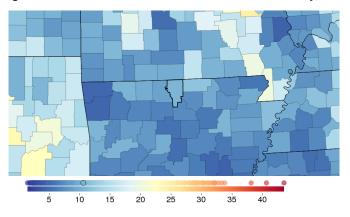
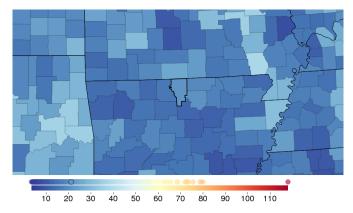


Fig. 22: Male mental and substance use disorders mortality, 2014

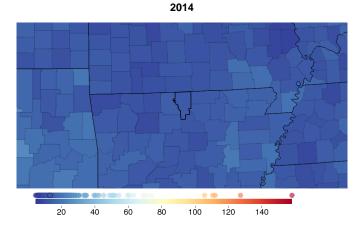


#### FINDINGS: CIRRHOSIS AND OTHER CHRONIC LIVER DISEASES MORTALITY

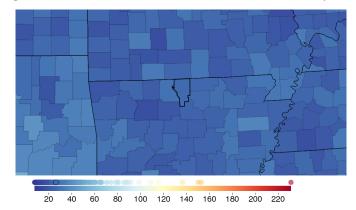
Sex	<b>Baxter County</b>	Arkansas	National	National rank	% change 1980-2014
Female	13.2	13.8	11.8	1852	+20.5
Male	26.1	24.5	22.2	2171	+50.7

rate per 100,000 population, age-standardized, 2014

Fig. 23: Female cirrhosis and other chronic liver diseases mortality,



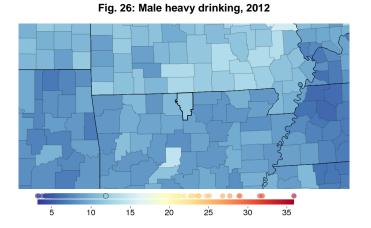
#### Fig. 24: Male cirrhosis and other chronic liver diseases mortality, 2014



#### FINDINGS: HEAVY DRINKING

Sex	<b>Baxter County</b>	Arkansas	National	National rank	% change 2005-2012
Female	5.7	5.1	6.7	1792	+29.1
Male	11.9	8.8	9.9	2207	+11.6

prevalence (%), age-standardized, 2012



#### FINDINGS: BINGE DRINKING

Sex	<b>Baxter County</b>	Arkansas	National	National rank	% change 2002-2012
Female	11.2	9.0	12.4	1655	-0.2
Male	24.1	20.4	24.5	1546	-3.4

prevalence (%), age-standardized, 2012

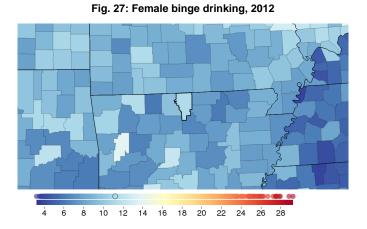
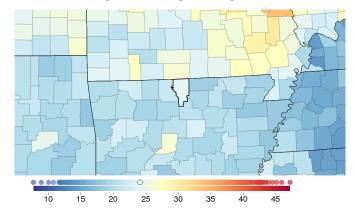
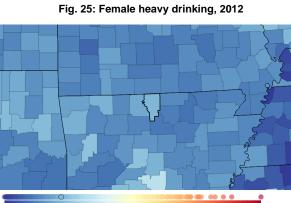


Fig. 28: Male binge drinking, 2012



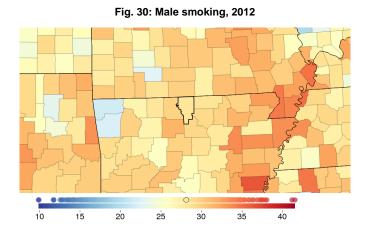


#### FINDINGS: SMOKING

Sex	<b>Baxter County</b>	Arkansas	National	National rank	% change 1996-2012
Female	26.7	23.6	17.9	2764	-15.2
Male	28.1	27.6	22.2	2227	-13.1

prevalence (%), age-standardized, 2012

Fig. 29: Female smoking, 2012



### FINDINGS: OBESITY

Sex	<b>Baxter County</b>	Arkansas	National	National rank	% change 2001-2011
Female	34.0	39.3	36.1	433	+20.0
Male	34.7	37.2	33.8	598	+27.5

prevalence (%), age-standardized, 2011

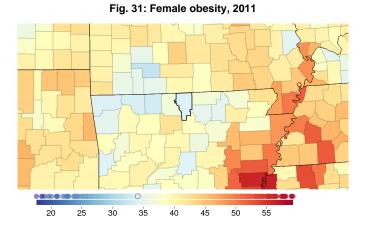
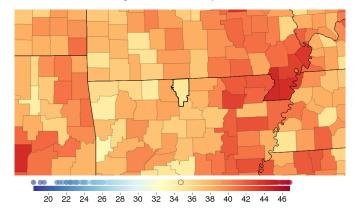


Fig. 32: Male obesity, 2011



# http://www.healthdata.org

#### FINDINGS: RECOMMENDED PHYSICAL ACTIVITY

Sex	<b>Baxter County</b>	Arkansas	National	National rank	% change 2001-2011
Female	50.0	45.2	52.6	1606	+1.6
Male	57.4	51.3	56.3	738	+3.2

prevalence (%), age-standardized, 2011

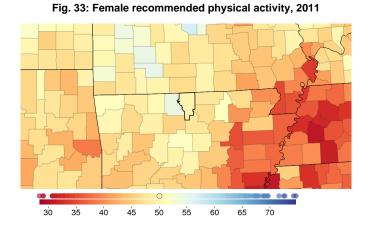
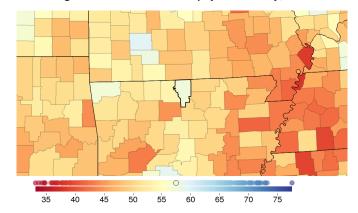


Fig. 34: Male recommended physical activity, 2011



#### **CITATION:**

Institute for Health Metrics and Evaluation (IHME), US County Profile: Baxter County, Arkansas. Seattle, WA: IHME, 2016.

Institute for Health Metrics and Evaluation 2301 Fifth Ave., Suite 600 Seattle, WA 98121 USA Telephone: +1-206-897-2800 E-mail: engage@healthdata.org www.healthdata.org

