US COUNTY PERFORMANCE

The Institute for Health Metrics and Evaluation (IHME) at the University of Washington analyzed the performance of all 3,142 US counties or county-equivalents in terms of life expectancy at birth, mortality rates for select causes, alcohol use, smoking prevalence, obesity prevalence, and recommended physical activity using novel small area estimation techniques and the most up-to-date county-level information.

Explore more results using the interactive US Health Map data visualization (http://vizhub.healthdata.org/subnational/usa).

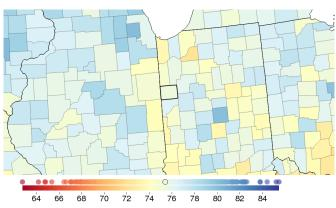
FINDINGS: LIFE EXPECTANCY

Sex	Benton County	Indiana	National	National rank	% change 1980-2014
Female	81.5	80.0	81.5	927	+3.6
Male	75.4	75.3	76.7	1692	+6.3

Fig. 1: Female life expectancy, 2014

life expectancy at birth (years), 2014

Fig. 2: Male life expectancy, 2014



FINDINGS: ALL-CAUSE MORTALITY

Sex	Benton County	Indiana	National	National rank	% change 1980-2014
Female	658.1	748.0	667.8	864	-16.4
Male	1021.4	1050.9	930.1	1630	-25.3

rate per 100,000 population, age-standardized, 2014

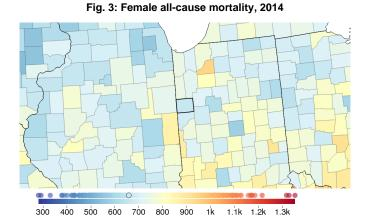
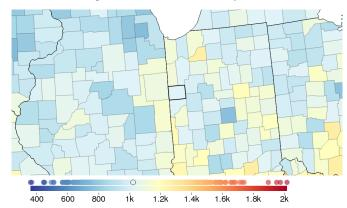


Fig. 4: Male all-cause mortality, 2014



FINDINGS: ISCHEMIC HEART DISEASE

Sex	Benton County	Indiana	National	National rank	% change 1980-2014
Female	111.4	135.8	124.9	897	-58.0
Male	240.8	213.3	191.5	2250	-53.5

rate per 100,000 population, age-standardized, 2014

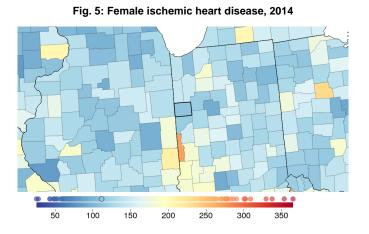
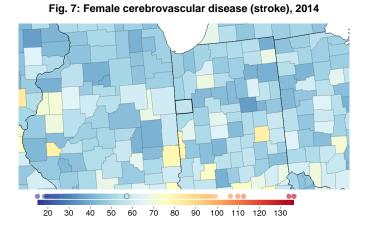


Fig. 6: Male ischemic heart disease, 2014

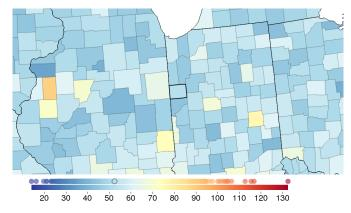
FINDINGS: CEREBROVASCULAR DISEASE (STROKE)

Sex	Benton County	Indiana	National	National rank	% change 1980-2014
Female	57.2	53.1	47.4	2183	-41.2
Male	52.4	55.3	48.8	1617	-52.5

rate per 100,000 population, age-standardized, 2014







FINDINGS: TRACHEAL, BRONCHUS, AND LUNG CANCER

Sex	Benton County	Indiana	National	National rank	% change 1980-2014
Female	52.4	52.9	43.8	2088	+76.3
Male	98.5	86.5	67.6	2406	-8.0

rate per 100,000 population, age-standardized, 2014

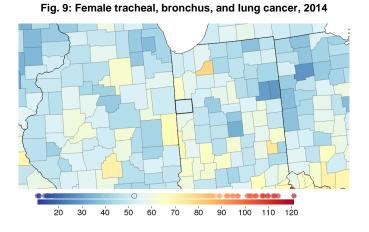


Fig. 10: Male tracheal, bronchus, and lung cancer, 2014

ΣΟ 100 150 200 250 300

FINDINGS: BREAST CANCER

Sex	Benton County	Indiana	National	National rank	% change 1980-2014
Female	21.0	26.7	25.9	194	-35.1
Male	0.3	0.4	0.3	2053	+1.3

rate per 100,000 population, age-standardized, 2014

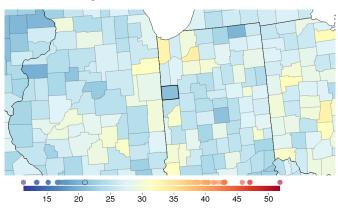


Fig. 11: Female breast cancer, 2014

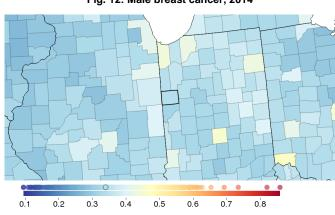
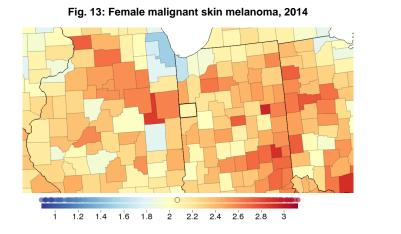


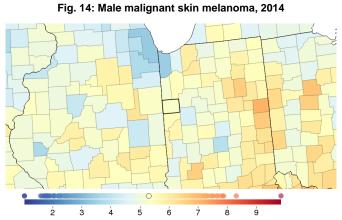
Fig. 12: Male breast cancer, 2014

FINDINGS: MALIGNANT SKIN MELANOMA

Sex	Benton County	Indiana	National	National rank	% change 1980-2014
Female	2.1	2.2	1.9	1403	+13.5
Male	5.3	5.1	4.5	2067	+52.6

rate per 100,000 population, age-standardized, 2014





FINDINGS: DIABETES, UROGENITAL, BLOOD, AND ENDOCRINE DISEASES MORTALITY

Sex	Benton County	Indiana	National	National rank	% change 1980-2014
Female	48.2	59.9	49.6	1004	+36.9
Male	60.2	75.5	63.8	1022	+23.4

rate per 100,000 population, age-standardized, 2014

Fig. 15: Female diabetes, urogenital, blood, and endocrine diseases mortality, 2014

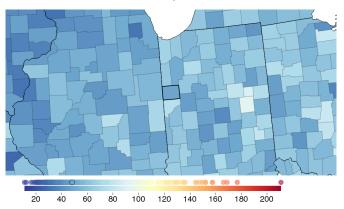
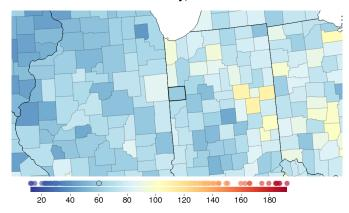


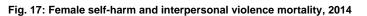
Fig. 16: Male diabetes, urogenital, blood, and endocrine diseases mortality, 2014



FINDINGS: SELF-HARM AND INTERPERSONAL VIOLENCE MORTALITY

Sex	Benton County	Indiana	National	National rank	% change 1980-2014
Female	9.0	10.5	9.0	1346	+33.6
Male	26.9	34.5	30.9	818	+22.4

rate per 100,000 population, age-standardized, 2014



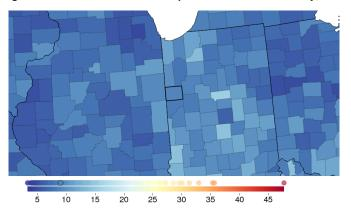
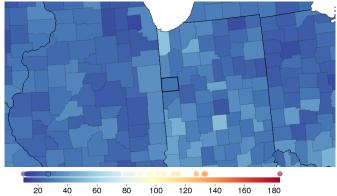


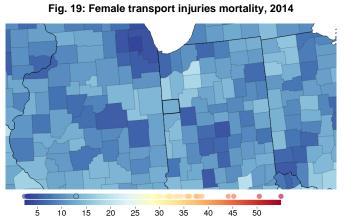
Fig. 18: Male self-harm and interpersonal violence mortality, 2014



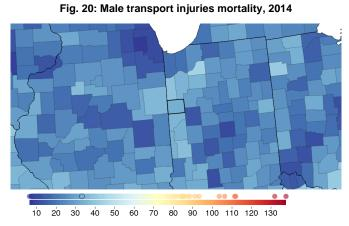
FINDINGS: TRANSPORT INJURIES MORTALITY

Sex	Benton County	Indiana	National	National rank	% change 1980-2014
Female	12.9	8.5	8.1	1455	-27.1
Male	33.2	20.1	19.8	1807	-27.7

rate per 100,000 population, age-standardized, 2014







http://www.healthdata.org

FINDINGS: MENTAL AND SUBSTANCE USE DISORDERS MORTALITY

Sex	Benton County	Indiana	National	National rank	% change 1980-2014
Female	8.8	9.6	8.2	1857	+714.5
Male	13.9	20.6	18.7	1275	+673.7

rate per 100,000 population, age-standardized, 2014

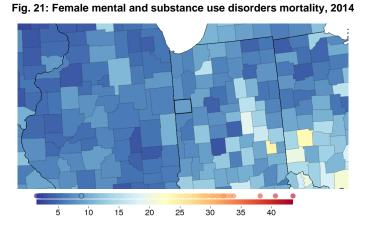
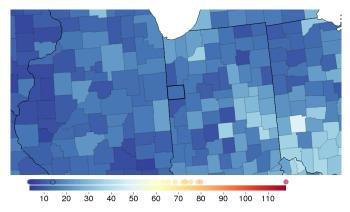


Fig. 22: Male mental and substance use disorders mortality, 2014



FINDINGS: CIRRHOSIS AND OTHER CHRONIC LIVER DISEASES MORTALITY

Sex	Benton County	Indiana	National	National rank	% change 1980-2014
Female	6.3	11.6	11.8	21	-13.6
Male	16.2	21.2	22.2	590	-1.0

rate per 100,000 population, age-standardized, 2014

Fig. 23: Female cirrhosis and other chronic liver diseases mortality,

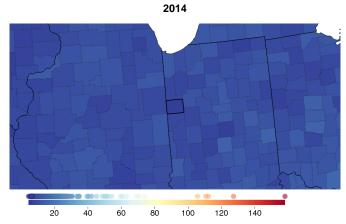
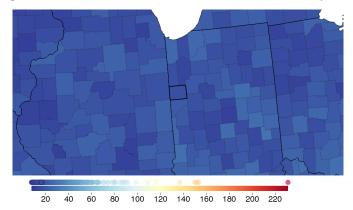


Fig. 24: Male cirrhosis and other chronic liver diseases mortality, 2014



FINDINGS: HEAVY DRINKING

Sex	Benton County	Indiana	National	National rank	% change 2005-2012
Female	3.7	5.6	6.7	850	+38.1
Male	11.5	9.7	9.9	2064	+6.3

Fig. 25: Female heavy drinking, 2012

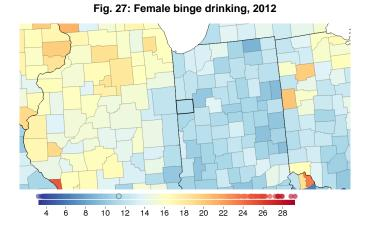
prevalence (%), age-standardized, 2012

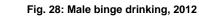
Fig. 26: Male heavy drinking, 2012

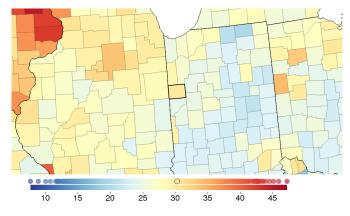
FINDINGS: BINGE DRINKING

Sex	Benton County	Indiana	National	National rank	% change 2002-2012
Female	11.3	12.1	12.4	1687	+25.3
Male	30.3	24.1	24.5	2547	+3.5

prevalence (%), age-standardized, 2012



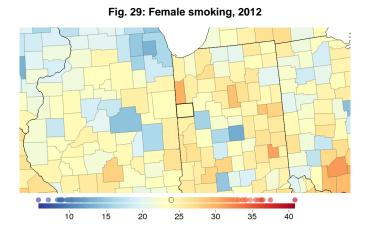


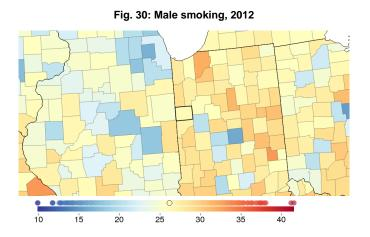


FINDINGS: SMOKING

Sex	Benton County	Indiana	National	National rank	% change 1996-2012
Female	23.9	22.5	17.9	2212	-3.5
Male	26.2	26.4	22.2	1769	-17.0

prevalence (%), age-standardized, 2012





FINDINGS: OBESITY

Sex	Benton County	Indiana	National	National rank	% change 2001-2011
Female	36.8	39.5	36.1	1108	+21.9
Male	36.2	36.3	33.8	1062	+26.6

prevalence (%), age-standardized, 2011

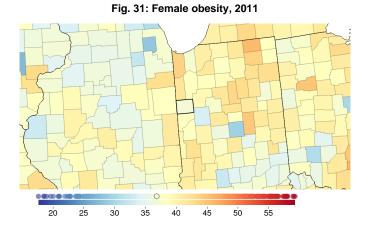
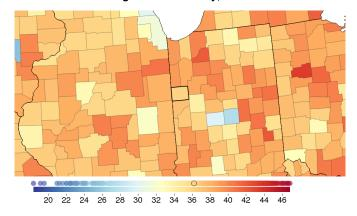


Fig. 32: Male obesity, 2011



http://www.healthdata.org

FINDINGS: RECOMMENDED PHYSICAL ACTIVITY

Sex	Benton County	Indiana	National	National rank	% change 2001-2011
Female	50.5	47.6	52.6	1532	+9.8
Male	56.8	52.5	56.3	850	+4.4

prevalence (%), age-standardized, 2011

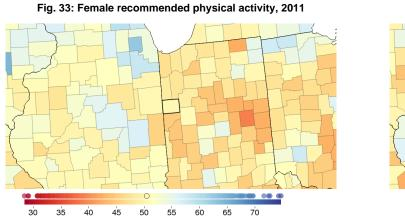
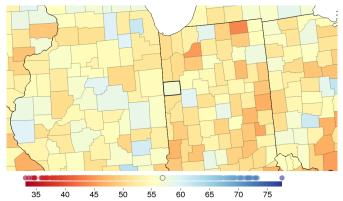


Fig. 34: Male recommended physical activity, 2011



CITATION:

Institute for Health Metrics and Evaluation (IHME), US County Profile: Benton County, Indiana. Seattle, WA: IHME, 2016.

Institute for Health Metrics and Evaluation 2301 Fifth Ave., Suite 600 Seattle, WA 98121 USA Telephone: +1-206-897-2800 E-mail: engage@healthdata.org www.healthdata.org

