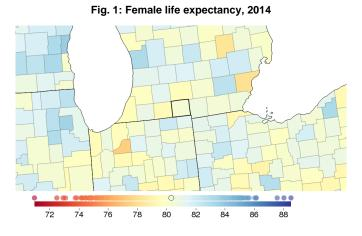
US COUNTY PERFORMANCE

The Institute for Health Metrics and Evaluation (IHME) at the University of Washington analyzed the performance of all 3,142 US counties or county-equivalents in terms of life expectancy at birth, mortality rates for select causes, alcohol use, smoking prevalence, obesity prevalence, and recommended physical activity using novel small area estimation techniques and the most up-to-date county-level information.

Explore more results using the interactive US Health Map data visualization (http://vizhub.healthdata.org/subnational/usa).

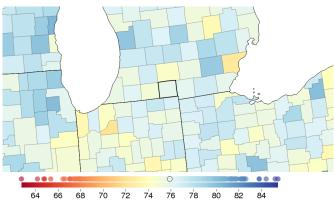
FINDINGS: LIFE EXPECTANCY

Sex	Branch County	Michigan	National	National rank	% change 1980-2014
Female	80.3	80.5	81.5	1576	+3.4
Male	75.9	76.0	76.7	1450	+8.2



life expectancy at birth (years), 2014

Fig. 2: Male life expectancy, 2014



FINDINGS: ALL-CAUSE MORTALITY

Sex	Branch County	Michigan	National	National rank	% change 1980-2014
Female	736.1	714.0	667.8	1643	-14.1
Male	1027.6	988.1	930.1	1679	-31.6

rate per 100,000 population, age-standardized, 2014

Fig. 3: Female all-cause mortality, 2014

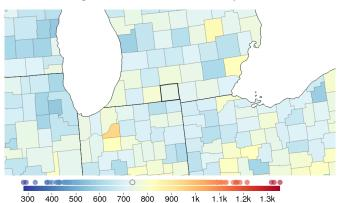
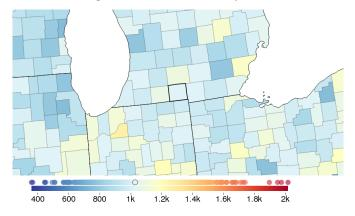


Fig. 4: Male all-cause mortality, 2014



FINDINGS: ISCHEMIC HEART DISEASE

Sex	Branch County	Michigan	National	National rank	% change 1980-2014
Female	154.8	152.0	124.9	2192	-41.5
Male	221.7	226.2	191.5	1889	-60.6

rate per 100,000 population, age-standardized, 2014

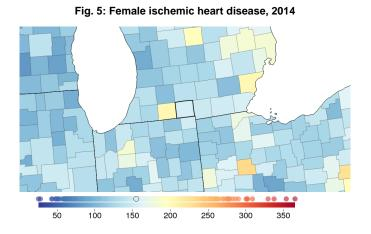
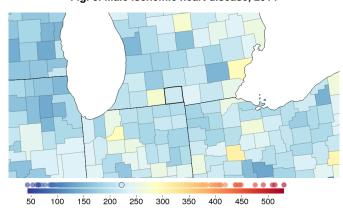


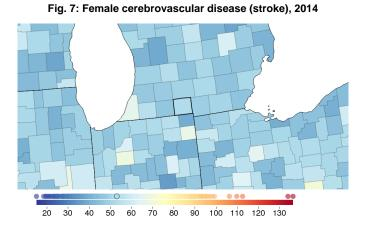
Fig. 6: Male ischemic heart disease, 2014



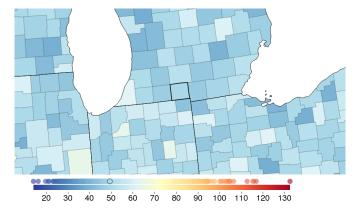
FINDINGS: CEREBROVASCULAR DISEASE (STROKE)

Sex	Branch County	Michigan	National	National rank	% change 1980-2014
Female	53.0	48.2	47.4	1769	-46.2
Male	49.3	48.7	48.8	1272	-50.5

rate per 100,000 population, age-standardized, 2014







FINDINGS: TRACHEAL, BRONCHUS, AND LUNG CANCER

Sex	Branch County	Michigan	National	National rank	% change 1980-2014
Female	54.0	48.9	43.8	2209	+60.9
Male	76.0	72.6	67.6	1511	-30.7

rate per 100,000 population, age-standardized, 2014

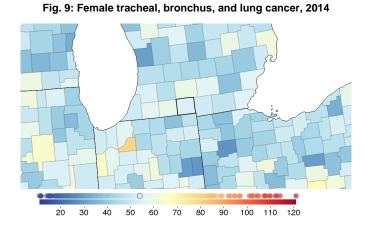
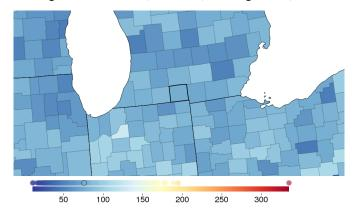


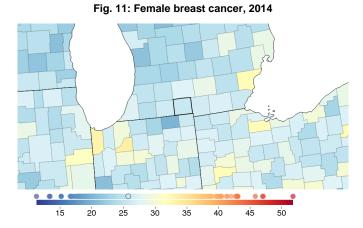
Fig. 10: Male tracheal, bronchus, and lung cancer, 2014



FINDINGS: BREAST CANCER

Sex	Branch County	Michigan	National	National rank	% change 1980-2014
Female	25.8	26.2	25.9	1551	-30.4
Male	0.3	0.4	0.3	1717	-13.1

rate per 100,000 population, age-standardized, 2014



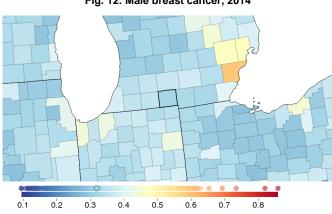
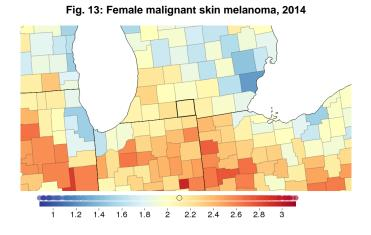


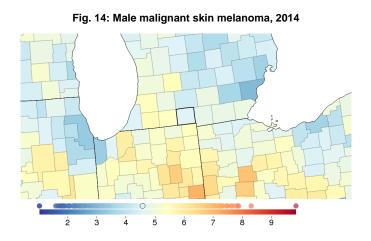
Fig. 12: Male breast cancer, 2014

FINDINGS: MALIGNANT SKIN MELANOMA

Sex	Branch County	Michigan	National	National rank	% change 1980-2014
Female	2.1	1.7	1.9	1527	+13.7
Male	4.6	4.1	4.5	1175	+37.3

rate per 100,000 population, age-standardized, 2014





FINDINGS: DIABETES, UROGENITAL, BLOOD, AND ENDOCRINE DISEASES MORTALITY

Sex	Branch County	Michigan	National	National rank	% change 1980-2014
Female	63.8	53.7	49.6	2200	+24.7
Male	81.7	69.6	63.8	2429	+25.3

rate per 100,000 population, age-standardized, 2014

Fig. 15: Female diabetes, urogenital, blood, and endocrine diseases mortality, 2014

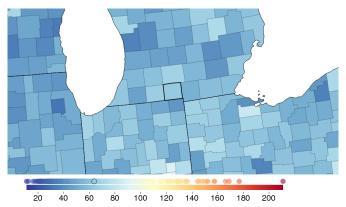
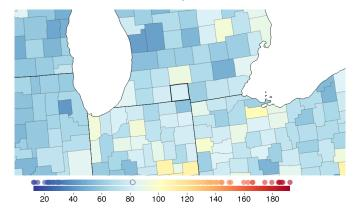


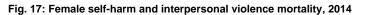
Fig. 16: Male diabetes, urogenital, blood, and endocrine diseases mortality, 2014



FINDINGS: SELF-HARM AND INTERPERSONAL VIOLENCE MORTALITY

Sex	Branch County	Michigan	National	National rank	% change 1980-2014
Female	7.0	10.0	9.0	554	+2.0
Male	27.0	32.7	30.9	838	-5.3

rate per 100,000 population, age-standardized, 2014



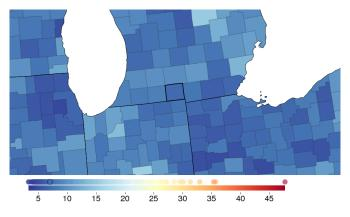
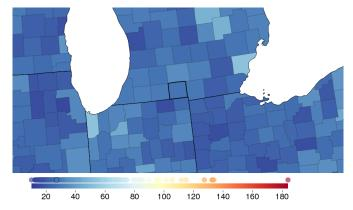


Fig. 18: Male self-harm and interpersonal violence mortality, 2014



FINDINGS: TRANSPORT INJURIES MORTALITY

Sex	Branch County	Michigan	National	National rank	% change 1980-2014
Female	11.3	7.5	8.1	1091	-40.5
Male	22.5	16.9	19.8	780	-48.9

rate per 100,000 population, age-standardized, 2014

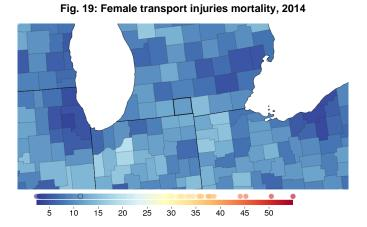
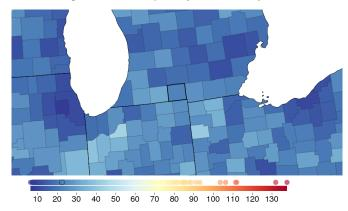


Fig. 20: Male transport injuries mortality, 2014



FINDINGS: MENTAL AND SUBSTANCE USE DISORDERS MORTALITY

Sex	Branch County	Michigan	National	National rank	% change 1980-2014
Female	7.9	9.7	8.2	1594	+621.0
Male	16.3	21.7	18.7	1713	+490.6

rate per 100,000 population, age-standardized, 2014



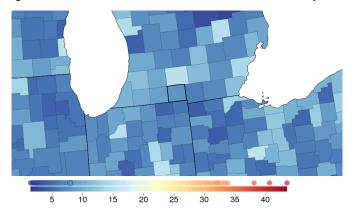
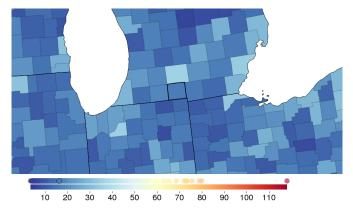


Fig. 22: Male mental and substance use disorders mortality, 2014



FINDINGS: CIRRHOSIS AND OTHER CHRONIC LIVER DISEASES MORTALITY

Sex	Branch County	Michigan	National	National rank	% change 1980-2014
Female	12.9	11.6	11.8	1774	+12.4
Male	22.1	20.6	22.2	1521	-11.1

rate per 100,000 population, age-standardized, 2014

Fig. 23: Female cirrhosis and other chronic liver diseases mortality,

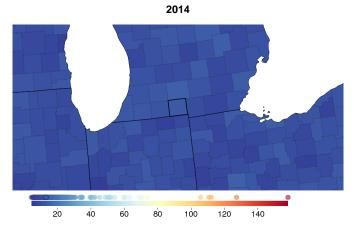
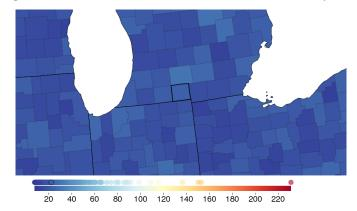
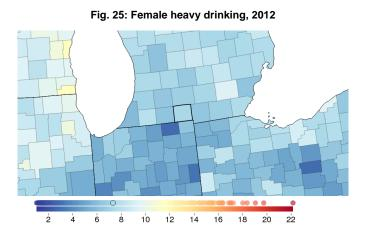


Fig. 24: Male cirrhosis and other chronic liver diseases mortality, 2014

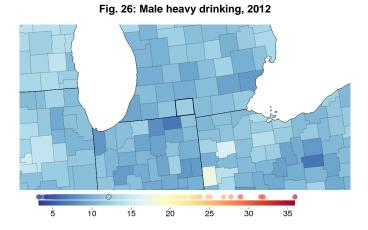


FINDINGS: HEAVY DRINKING

Sex	Branch County	Michigan	National	National rank	% change 2005-2012
Female	7.3	7.5	6.7	2398	+48.3
Male	12.1	10.6	9.9	2284	+8.8



prevalence (%), age-standardized, 2012



FINDINGS: BINGE DRINKING

Sex	Branch County	Michigan	National	National rank	% change 2002-2012
Female	14.2	14.8	12.4	2335	+31.0
Male	27.8	27.5	24.5	2206	+2.9

prevalence (%), age-standardized, 2012

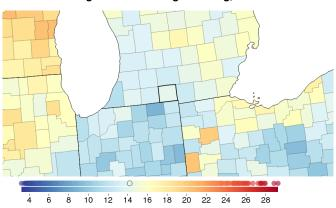
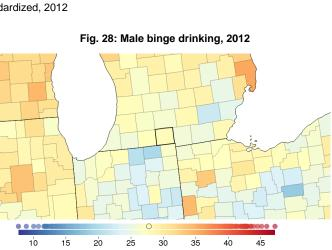
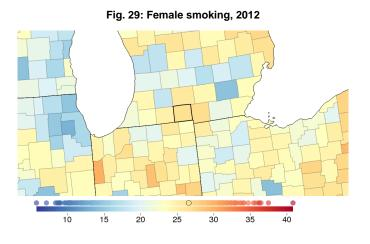


Fig. 27: Female binge drinking, 2012

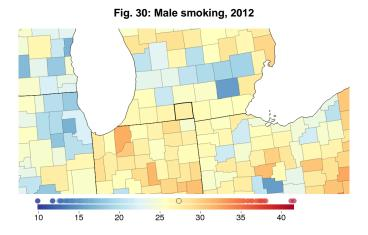


FINDINGS: SMOKING

Sex	Branch County	Michigan	National	National rank	% change 1996-2012
Female	26.6	21.5	17.9	2744	-5.1
Male	27.3	24.2	22.2	2048	-8.3



prevalence (%), age-standardized, 2012



FINDINGS: OBESITY

Sex	Branch County	Michigan	National	National rank	% change 2001-2011
Female	41.4	39.5	36.1	2240	+35.5
Male	40.0	36.6	33.8	2589	+38.1

prevalence (%), age-standardized, 2011

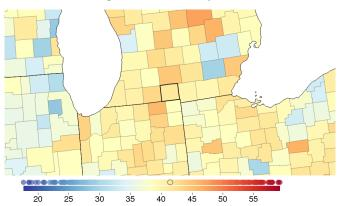
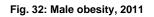
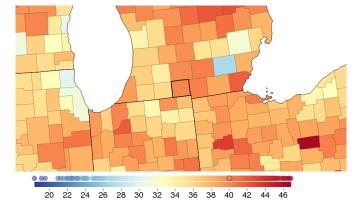


Fig. 31: Female obesity, 2011

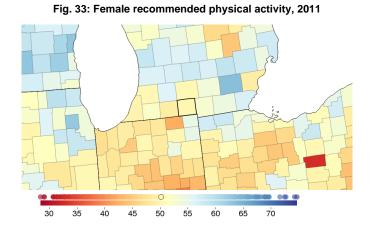


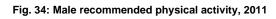


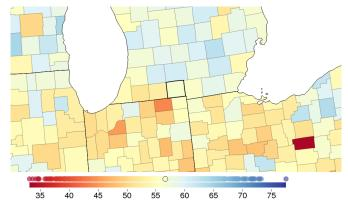
FINDINGS: RECOMMENDED PHYSICAL ACTIVITY

Sex	Branch County	Michigan	National	National rank	% change 2001-2011
Female	50.2	53.8	52.6	1582	+6.7
Male	56.6	57.8	56.3	902	+0.4

prevalence (%), age-standardized, 2011







CITATION:

Institute for Health Metrics and Evaluation (IHME), US County Profile: Branch County, Michigan. Seattle, WA: IHME, 2016.

Institute for Health Metrics and Evaluation 2301 Fifth Ave., Suite 600 Seattle, WA 98121 USA Telephone: +1-206-897-2800 E-mail: engage@healthdata.org www.healthdata.org

