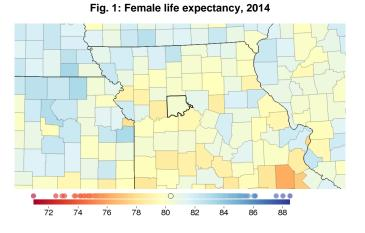
US COUNTY PERFORMANCE

The Institute for Health Metrics and Evaluation (IHME) at the University of Washington analyzed the performance of all 3,142 US counties or county-equivalents in terms of life expectancy at birth, mortality rates for select causes, alcohol use, smoking prevalence, obesity prevalence, and recommended physical activity using novel small area estimation techniques and the most up-to-date county-level information.

Explore more results using the interactive US Health Map data visualization (http://vizhub.healthdata.org/subnational/usa).

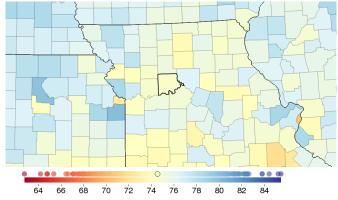
FINDINGS: LIFE EXPECTANCY

Sex	Carroll County	Missouri	National	National rank	% change 1980-2014
Female	80.3	80.2	81.5	1559	+2.9
Male	74.5	75.3	76.7	2046	+6.2



life expectancy at birth (years), 2014

Fig. 2: Male life expectancy, 2014



FINDINGS: ALL-CAUSE MORTALITY

Sex	Carroll County	Missouri	National	National rank	% change 1980-2014
Female	742.2	738.9	667.8	1704	-10.2
Male	1126.5	1038.3	930.1	2241	-21.7

rate per 100,000 population, age-standardized, 2014

Fig. 3: Female all-cause mortality, 2014

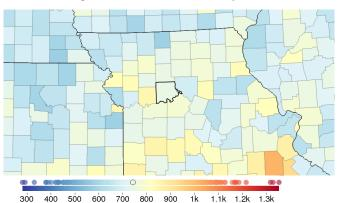
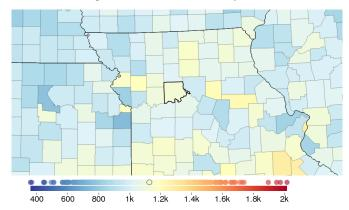


Fig. 4: Male all-cause mortality, 2014



FINDINGS: ISCHEMIC HEART DISEASE

Sex	Carroll County	Missouri	National	National rank	% change 1980-2014
Female	189.8	148.8	124.9	2791	-20.9
Male	249.8	227.9	191.5	2393	-48.8

rate per 100,000 population, age-standardized, 2014

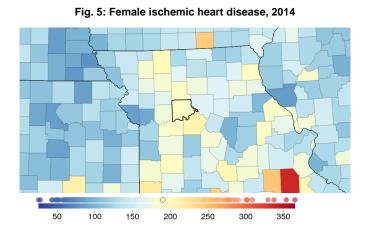


Fig. 6: Male ischemic heart disease, 2014

FINDINGS: CEREBROVASCULAR DISEASE (STROKE)

Sex	Carroll County	Missouri	National	National rank	% change 1980-2014
Female	43.1	54.1	47.4	632	-50.0
Male	45.1	54.8	48.8	772	-53.3

rate per 100,000 population, age-standardized, 2014

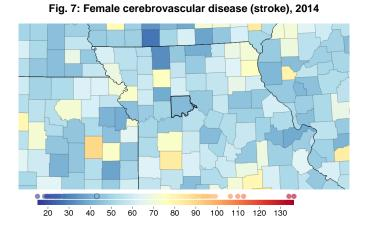
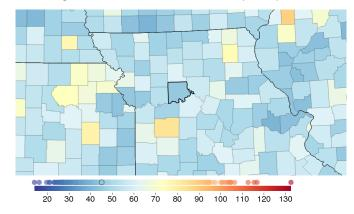


Fig. 8: Male cerebrovascular disease (stroke), 2014



FINDINGS: TRACHEAL, BRONCHUS, AND LUNG CANCER

Sex	Carroll County	Missouri	National	National rank	% change 1980-2014
Female	49.8	52.7	43.8	1812	+54.7
Male	84.5	83.4	67.6	1902	-21.5

rate per 100,000 population, age-standardized, 2014

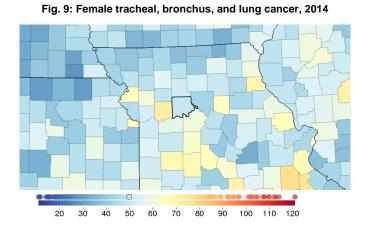
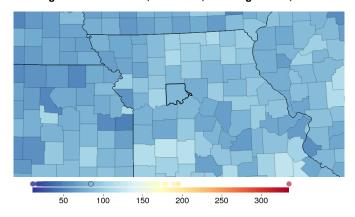


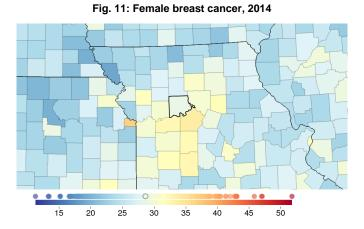
Fig. 10: Male tracheal, bronchus, and lung cancer, 2014

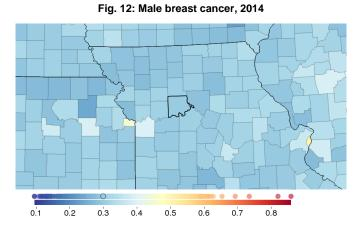


FINDINGS: BREAST CANCER

Sex	Carroll County	Missouri	National	National rank	% change 1980-2014
Female	28.6	27.4	25.9	2396	-18.8
Male	0.3	0.3	0.3	1268	-11.3

rate per 100,000 population, age-standardized, 2014

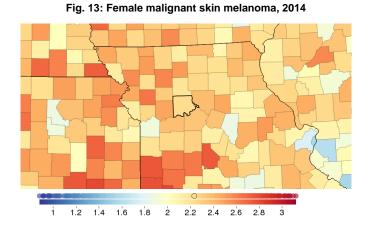


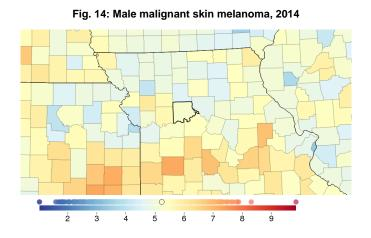


FINDINGS: MALIGNANT SKIN MELANOMA

Sex	Carroll County	Missouri	National	National rank	% change 1980-2014
Female	2.2	2.1	1.9	1938	+4.2
Male	5.2	5.2	4.5	1990	+58.1

rate per 100,000 population, age-standardized, 2014





FINDINGS: DIABETES, UROGENITAL, BLOOD, AND ENDOCRINE DISEASES MORTALITY

Sex	Carroll County	Missouri	National	National rank	% change 1980-2014
Female	40.1	51.7	49.6	425	+3.2
Male	67.7	66.1	63.8	1601	+37.6

rate per 100,000 population, age-standardized, 2014

Fig. 15: Female diabetes, urogenital, blood, and endocrine diseases mortality, 2014

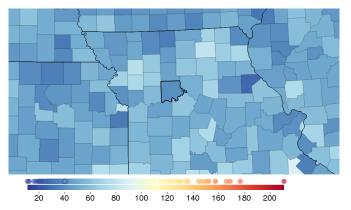
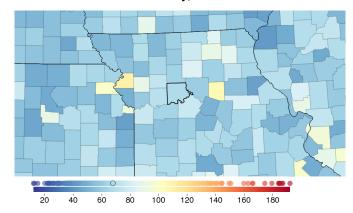


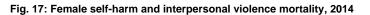
Fig. 16: Male diabetes, urogenital, blood, and endocrine diseases mortality, 2014

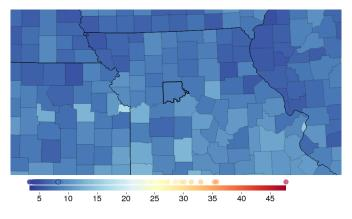


FINDINGS: SELF-HARM AND INTERPERSONAL VIOLENCE MORTALITY

Sex	Carroll County	Missouri	National	National rank	% change 1980-2014
Female	8.3	10.3	9.0	1009	-5.9
Male	37.2	37.7	30.9	2137	-3.4

rate per 100,000 population, age-standardized, 2014





FINDINGS: TRANSPORT INJURIES MORTALITY

Sex	Carroll County	Missouri	National	National rank	% change 1980-2014
Female	17.3	10.5	8.1	2319	-13.5
Male	37.4	24.2	19.8	2164	-29.7

rate per 100,000 population, age-standardized, 2014

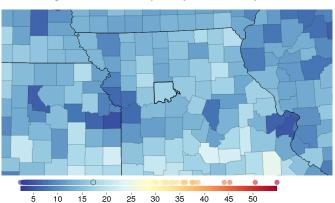
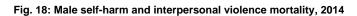
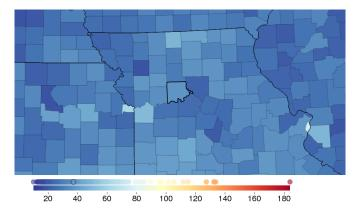
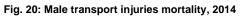
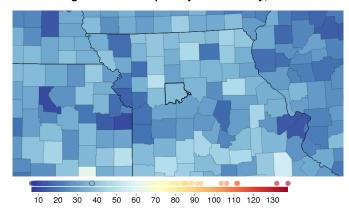


Fig. 19: Female transport injuries mortality, 2014









FINDINGS: MENTAL AND SUBSTANCE USE DISORDERS MORTALITY

Sex	Carroll County	Missouri	National	National rank	% change 1980-2014
Female	6.7	9.9	8.2	1198	+522.0
Male	14.0	21.1	18.7	1302	+320.5

rate per 100,000 population, age-standardized, 2014



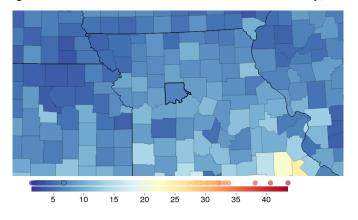
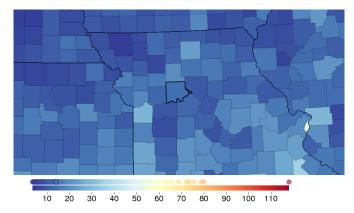


Fig. 22: Male mental and substance use disorders mortality, 2014



FINDINGS: CIRRHOSIS AND OTHER CHRONIC LIVER DISEASES MORTALITY

Sex	Carroll County	Missouri	National	National rank	% change 1980-2014
Female	10.7	10.8	11.8	960	+7.9
Male	20.2	20.9	22.2	1232	+26.6

rate per 100,000 population, age-standardized, 2014

Fig. 23: Female cirrhosis and other chronic liver diseases mortality,

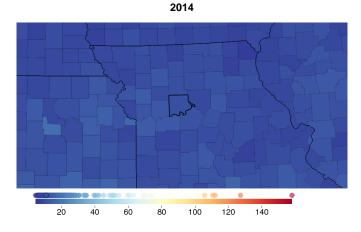
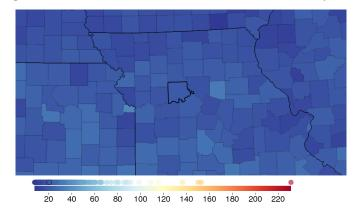


Fig. 24: Male cirrhosis and other chronic liver diseases mortality, 2014

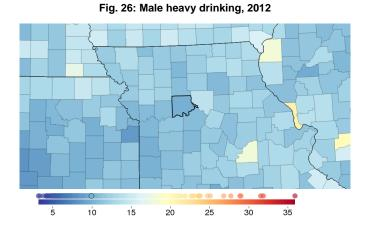


FINDINGS: HEAVY DRINKING

Sex	Carroll County	Missouri	National	National rank	% change 2005-2012
Female	4.1	6.1	6.7	1036	+62.2
Male	9.9	11.5	9.9	1418	+30.4

6 8 10 12 14 16 18 20 22 þ 4

prevalence (%), age-standardized, 2012



FINDINGS: BINGE DRINKING

Sex	Carroll County	Missouri	National	National rank	% change 2002-2012
Female	10.7	12.8	12.4	1501	+20.3
Male	24.7	27.5	24.5	1655	+3.6

prevalence (%), age-standardized, 2012

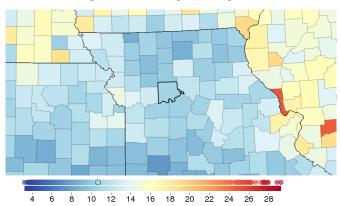
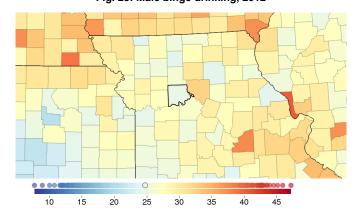


Fig. 27: Female binge drinking, 2012

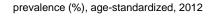


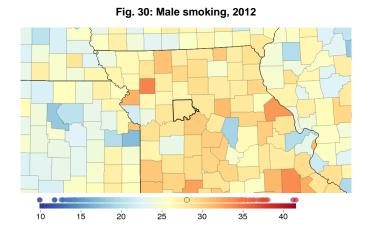


FINDINGS: SMOKING

Sex	Carroll County	Missouri	National	National rank	% change 1996-2012
Female	25.9	23.1	17.9	2637	+3.6
Male	28.1	26.5	22.2	2217	-13.9

Fig. 29: Female smoking, 2012





FINDINGS: OBESITY

Sex	Carroll County	Missouri	National	National rank	% change 2001-2011
Female	39.2	38.9	36.1	1719	+31.8
Male	38.2	36.6	33.8	1909	+17.8

prevalence (%), age-standardized, 2011

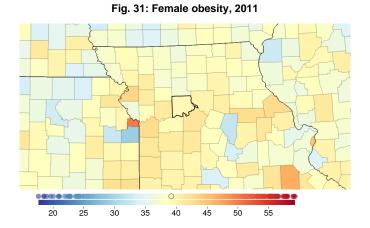
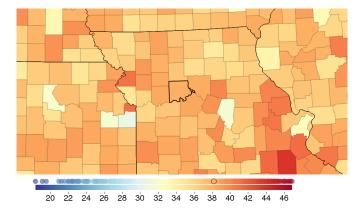


Fig. 32: Male obesity, 2011



FINDINGS: RECOMMENDED PHYSICAL ACTIVITY

Sex	Carroll County	Missouri	National	National rank	% change 2001-2011
Female	46.5	50.3	52.6	2124	+14.0
Male	50.8	53.6	56.3	2088	-1.1

prevalence (%), age-standardized, 2011

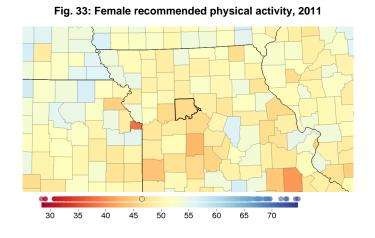
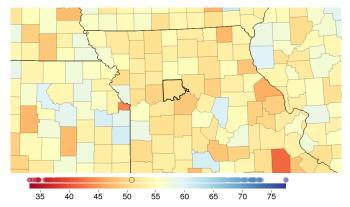


Fig. 34: Male recommended physical activity, 2011



CITATION:

Institute for Health Metrics and Evaluation (IHME), US County Profile: Carroll County, Missouri. Seattle, WA: IHME, 2016.

Institute for Health Metrics and Evaluation 2301 Fifth Ave., Suite 600 Seattle, WA 98121 USA Telephone: +1-206-897-2800 E-mail: engage@healthdata.org www.healthdata.org

