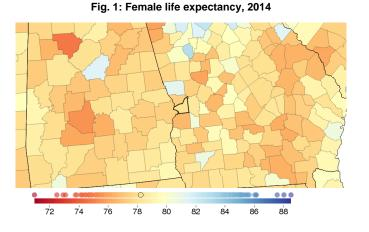
US COUNTY PERFORMANCE

The Institute for Health Metrics and Evaluation (IHME) at the University of Washington analyzed the performance of all 3,142 US counties or county-equivalents in terms of life expectancy at birth, mortality rates for select causes, alcohol use, smoking prevalence, obesity prevalence, and recommended physical activity using novel small area estimation techniques and the most up-to-date county-level information.

Explore more results using the interactive US Health Map data visualization (http://vizhub.healthdata.org/subnational/usa).

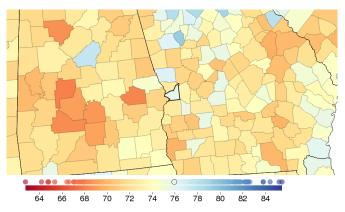
FINDINGS: LIFE EXPECTANCY

Sex	Chattahoochee County	Georgia	National	National rank	% change 1980-2014
Female	78.2	79.7	81.5	2560	+4.5
Male	75.9	75.0	76.7	1415	+9.0



life expectancy at birth (years), 2014

Fig. 2: Male life expectancy, 2014



FINDINGS: ALL-CAUSE MORTALITY

Sex	Chattahoochee County	Georgia	National	National rank	% change 1980-2014
Female	849.5	758.7	667.8	2533	-18.2
Male	1039.0	1044.9	930.1	1753	-35.8

rate per 100,000 population, age-standardized, 2014

Fig. 3: Female all-cause mortality, 2014

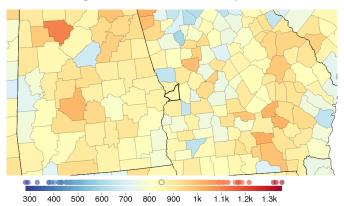
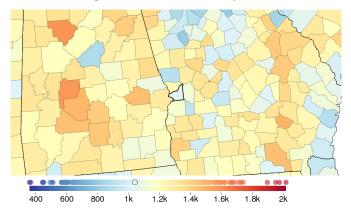


Fig. 4: Male all-cause mortality, 2014



FINDINGS: ISCHEMIC HEART DISEASE

Sex	Chattahoochee County	Georgia	National	National rank	% change 1980-2014
Female	201.6	129.9	124.9	2916	-40.2
Male	208.3	194.1	191.5	1614	-64.6

rate per 100,000 population, age-standardized, 2014

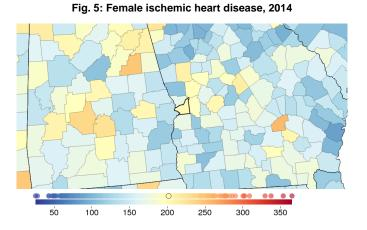
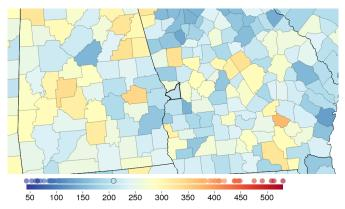


Fig. 6: Male ischemic heart disease, 2014



FINDINGS: CEREBROVASCULAR DISEASE (STROKE)

Sex	Chattahoochee County	Georgia	National	National rank	% change 1980-2014
Female	41.9	54.1	47.4	512	-65.2
Male	44.4	57.8	48.8	698	-70.7

rate per 100,000 population, age-standardized, 2014

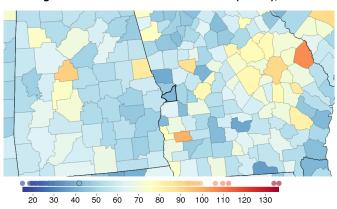


Fig. 7: Female cerebrovascular disease (stroke), 2014

Fig. 8: Male cerebrovascular disease (stroke), 2014

FINDINGS: TRACHEAL, BRONCHUS, AND LUNG CANCER

Sex	Chattahoochee County	Georgia	National	National rank	% change 1980-2014
Female	66.7	46.4	43.8	2936	+67.3
Male	104.7	80.2	67.6	2576	-38.5

rate per 100,000 population, age-standardized, 2014

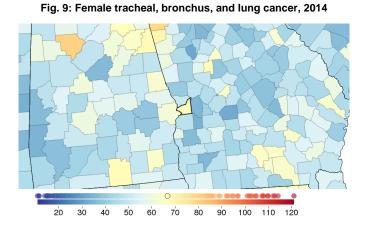
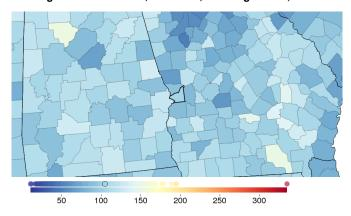


Fig. 10: Male tracheal, bronchus, and lung cancer, 2014



FINDINGS: BREAST CANCER

Sex	Chattahoochee County	Georgia	National	National rank	% change 1980-2014
Female	33.2	28.6	25.9	2977	-8.0
Male	0.4	0.4	0.3	2337	-34.4

rate per 100,000 population, age-standardized, 2014

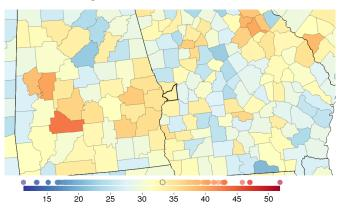


Fig. 11: Female breast cancer, 2014

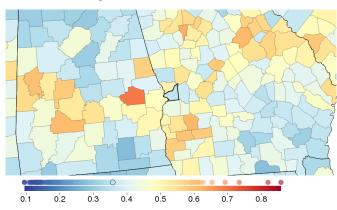


Fig. 12: Male breast cancer, 2014

FINDINGS: MALIGNANT SKIN MELANOMA

Sex	Chattahoochee County	Georgia	National	National rank	% change 1980-2014
Female	2.2	1.7	1.9	1873	+20.3
Male	5.1	4.4	4.5	1855	+31.1

rate per 100,000 population, age-standardized, 2014

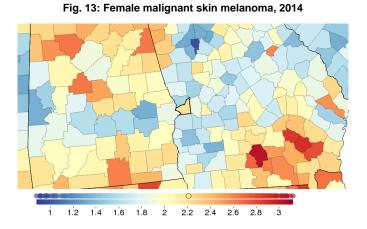
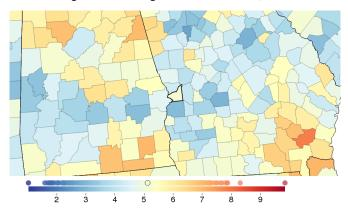


Fig. 14: Male malignant skin melanoma, 2014



FINDINGS: DIABETES, UROGENITAL, BLOOD, AND ENDOCRINE DISEASES MORTALITY

Sex	Chattahoochee County	Georgia	National	National rank	% change 1980-2014
Female	80.4	58.6	49.6	2854	+22.2
Male	58.5	71.3	63.8	908	-12.2

rate per 100,000 population, age-standardized, 2014

Fig. 15: Female diabetes, urogenital, blood, and endocrine diseases mortality, 2014

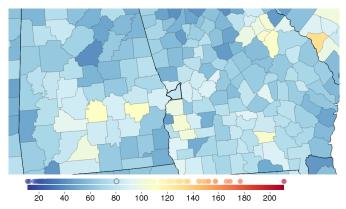
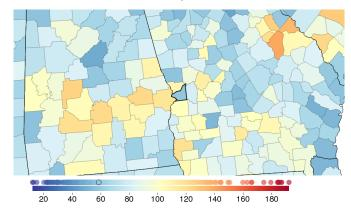


Fig. 16: Male diabetes, urogenital, blood, and endocrine diseases mortality, 2014

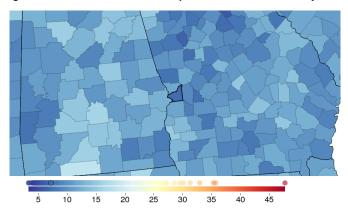


FINDINGS: SELF-HARM AND INTERPERSONAL VIOLENCE MORTALITY

Sex	Chattahoochee County	Georgia	National	National rank	% change 1980-2014
Female	7.1	9.5	9.0	612	-39.3
Male	15.6	33.1	30.9	19	-34.3

rate per 100,000 population, age-standardized, 2014

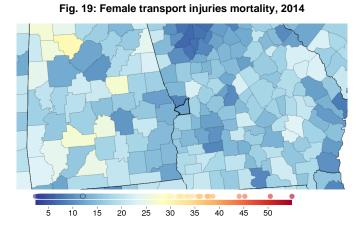
Fig. 17: Female self-harm and interpersonal violence mortality, 2014



FINDINGS: TRANSPORT INJURIES MORTALITY

Sex	Chattahoochee County	Georgia	National	National rank	% change 1980-2014
Female	12.0	10.4	8.1	1261	-17.0
Male	17.9	24.4	19.8	400	-36.9

rate per 100,000 population, age-standardized, 2014





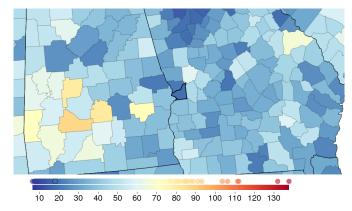
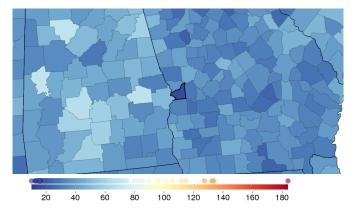


Fig. 18: Male self-harm and interpersonal violence mortality, 2014



FINDINGS: MENTAL AND SUBSTANCE USE DISORDERS MORTALITY

Sex	Chattahoochee County	Georgia	National	National rank	% change 1980-2014
Female	5.8	8.2	8.2	851	+60.6
Male	6.0	17.4	18.7	83	+3.8

rate per 100,000 population, age-standardized, 2014



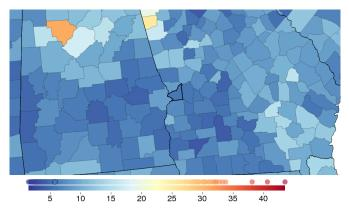
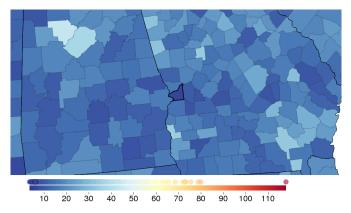


Fig. 22: Male mental and substance use disorders mortality, 2014



FINDINGS: CIRRHOSIS AND OTHER CHRONIC LIVER DISEASES MORTALITY

Sex	Chattahoochee County	Georgia	National	National rank	% change 1980-2014
Female	14.3	12.1	11.8	2177	-22.2
Male	22.9	22.1	22.2	1666	-18.1

rate per 100,000 population, age-standardized, 2014

Fig. 23: Female cirrhosis and other chronic liver diseases mortality,

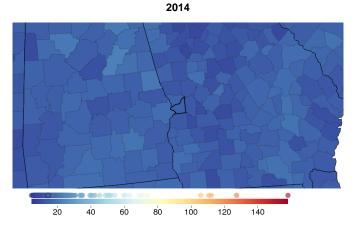
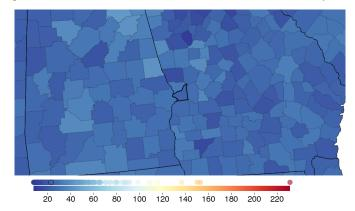


Fig. 24: Male cirrhosis and other chronic liver diseases mortality, 2014



FINDINGS: HEAVY DRINKING

Sex	Chattahoochee County	Georgia	National	National rank	% change 2005-2012
Female	3.0	5.2	6.7	518	+15.6
Male	7.8	8.7	9.9	496	+8.1

prevalence (%), age-standardized, 2012

Fig. 25: Female heavy drinking, 2012

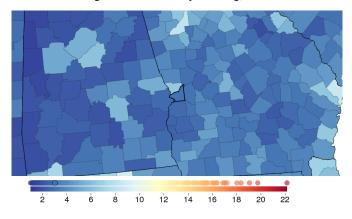
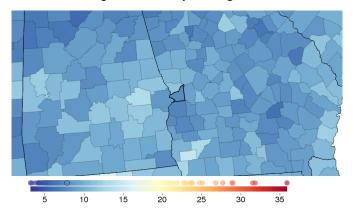


Fig. 26: Male heavy drinking, 2012



FINDINGS: BINGE DRINKING

Sex	Chattahoochee County	Georgia	National	National rank	% change 2002-2012
Female	7.0	9.8	12.4	585	+21.5
Male	21.9	20.8	24.5	1115	+18.2

prevalence (%), age-standardized, 2012

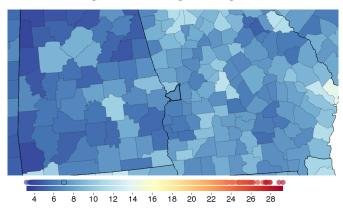
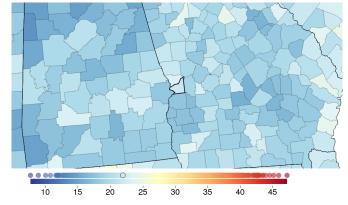


Fig. 27: Female binge drinking, 2012

Fig. 28: Male binge drinking, 2012

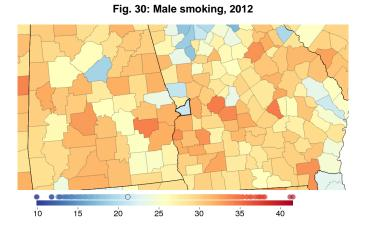


FINDINGS: SMOKING

Sex	Chattahoochee County	Georgia	National	National rank	% change 1996-2012
Female	17.2	17.9	17.9	426	-11.0
Male	21.1	23.7	22.2	419	-20.3

prevalence (%), age-standardized, 2012

Fig. 29: Female smoking, 2012



FINDINGS: OBESITY

Sex	Chattahoochee County	Georgia	National	National rank	% change 2001-2011
Female	40.2	38.1	36.1	1976	+18.8
Male	35.4	34.6	33.8	770	+35.6

prevalence (%), age-standardized, 2011

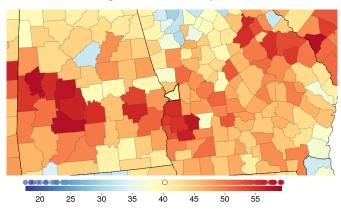
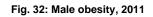
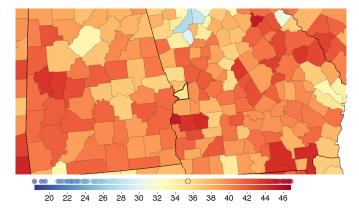


Fig. 31: Female obesity, 2011





FINDINGS: RECOMMENDED PHYSICAL ACTIVITY

Sex	Chattahoochee County	Georgia	National	National rank	% change 2001-2011
Female	52.8	50.8	52.6	1121	+7.6
Male	60.7	54.6	56.3	306	-2.7

prevalence (%), age-standardized, 2011

Fig. 33: Female recommended physical activity, 2011

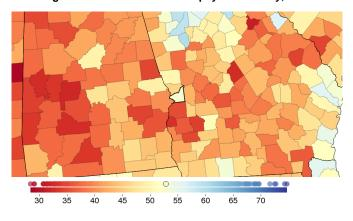
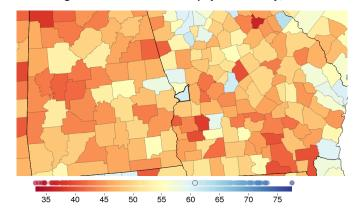


Fig. 34: Male recommended physical activity, 2011



CITATION:

Institute for Health Metrics and Evaluation (IHME), US County Profile: Chattahoochee County, Georgia. Seattle, WA: IHME, 2016.

Institute for Health Metrics and Evaluation 2301 Fifth Ave., Suite 600 Seattle, WA 98121 USA Telephone: +1-206-897-2800 E-mail: engage@healthdata.org www.healthdata.org

