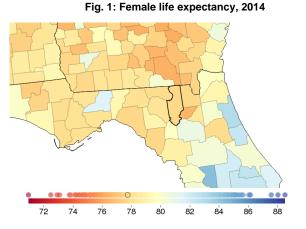
US COUNTY PERFORMANCE

The Institute for Health Metrics and Evaluation (IHME) at the University of Washington analyzed the performance of all 3,142 US counties or county-equivalents in terms of life expectancy at birth, mortality rates for select causes, alcohol use, smoking prevalence, obesity prevalence, and recommended physical activity using novel small area estimation techniques and the most up-to-date county-level information.

Explore more results using the interactive US Health Map data visualization (http://vizhub.healthdata.org/subnational/usa).

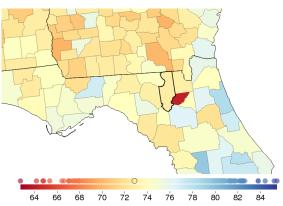
FINDINGS: LIFE EXPECTANCY

Sex	Columbia County	Florida	National	National rank	% change 1980-2014
Female	77.7	82.0	81.5	2736	+2.0
Male	72.8	76.9	76.7	2557	+7.2



life expectancy at birth (years), 2014

Fig. 2: Male life expectancy, 2014



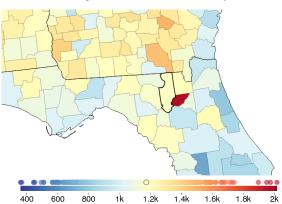
FINDINGS: ALL-CAUSE MORTALITY

Sex	Columbia County	Florida	National	National rank	% change 1980-2014
Female	862.8	600.9	667.8	2616	-3.5
Male	1171.3	861.9	930.1	2425	-24.7

rate per 100,000 population, age-standardized, 2014

Fig. 3: Female all-cause mortality, 2014

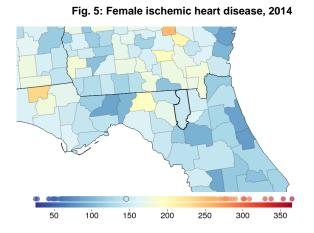
Fig. 4: Male all-cause mortality, 2014

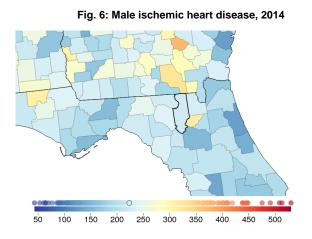


FINDINGS: ISCHEMIC HEART DISEASE

Sex	Columbia County	Florida	National	National rank	% change 1980-2014
Female	145.6	114.9	124.9	1962	-41.3
Male	223.0	178.1	191.5	1918	-52.4

rate per 100,000 population, age-standardized, 2014





FINDINGS: CEREBROVASCULAR DISEASE (STROKE)

Sex	Columbia County	Florida	National	National rank	% change 1980-2014
Female	46.6	41.8	47.4	995	-54.1
Male	54.8	41.4	48.8	1880	-53.8

rate per 100,000 population, age-standardized, 2014

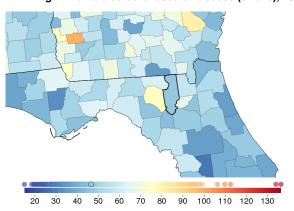


Fig. 7: Female cerebrovascular disease (stroke), 2014

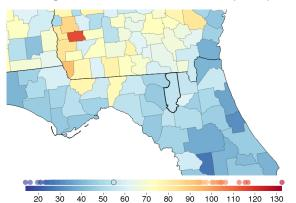


Fig. 8: Male cerebrovascular disease (stroke), 2014

FINDINGS: TRACHEAL, BRONCHUS, AND LUNG CANCER

Sex	Columbia County	Florida	National	National rank	% change 1980-2014
Female	62.2	42.7	43.8	2761	+68.5
Male	103.2	65.8	67.6	2537	-28.2

rate per 100,000 population, age-standardized, 2014

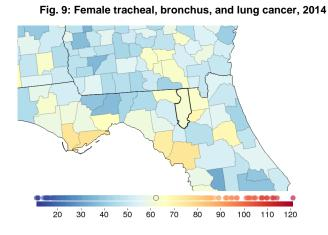
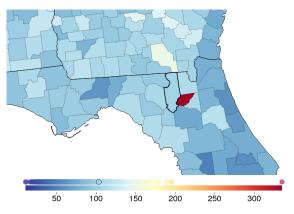


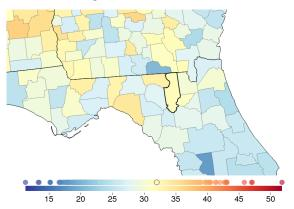
Fig. 10: Male tracheal, bronchus, and lung cancer, 2014

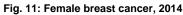


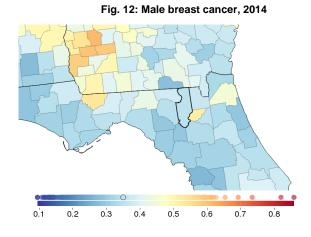
FINDINGS: BREAST CANCER

Sex	Columbia County	Florida	National	National rank	% change 1980-2014
Female	32.0	24.6	25.9	2882	+3.3
Male	0.4	0.3	0.3	2232	-9.1

rate per 100,000 population, age-standardized, 2014



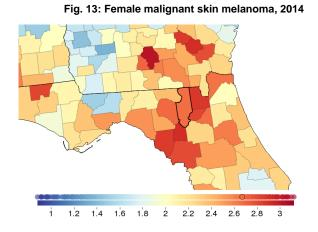


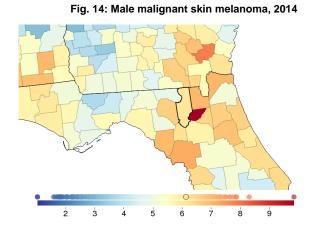


FINDINGS: MALIGNANT SKIN MELANOMA

Sex	Columbia County	Florida	National	National rank	% change 1980-2014
Female	2.7	2.0	1.9	2946	+34.6
Male	6.1	4.8	4.5	2816	+55.9

rate per 100,000 population, age-standardized, 2014





FINDINGS: DIABETES, UROGENITAL, BLOOD, AND ENDOCRINE DISEASES MORTALITY

Sex	Columbia County	Florida	National	National rank	% change 1980-2014
Female	65.5	40.6	49.6	2313	+25.7
Male	84.8	58.7	63.8	2560	+64.6

rate per 100,000 population, age-standardized, 2014

Fig. 15: Female diabetes, urogenital, blood, and endocrine diseases mortality, 2014

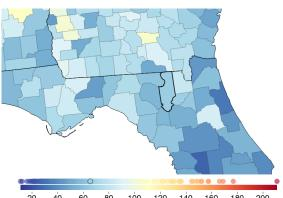
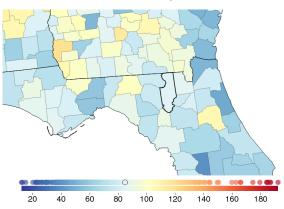


Fig. 16: Male diabetes, urogenital, blood, and endocrine diseases mortality, 2014

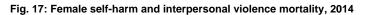


20 80 100 120 140 160 180 200 40 60

FINDINGS: SELF-HARM AND INTERPERSONAL VIOLENCE MORTALITY

Sex	Columbia County	Florida	National	National rank	% change 1980-2014
Female	13.6	10.1	9.0	2743	-12.3
Male	35.7	33.8	30.9	1944	-33.0

rate per 100,000 population, age-standardized, 2014



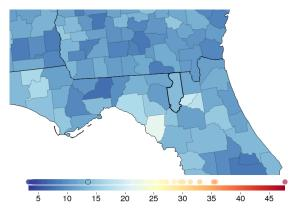
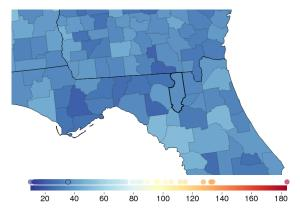


Fig. 18: Male self-harm and interpersonal violence mortality, 2014



FINDINGS: TRANSPORT INJURIES MORTALITY

Sex	Columbia County	Florida	National	National rank	% change 1980-2014
Female	19.8	8.5	8.1	2662	-16.4
Male	38.7	23.3	19.8	2275	-41.7

rate per 100,000 population, age-standardized, 2014

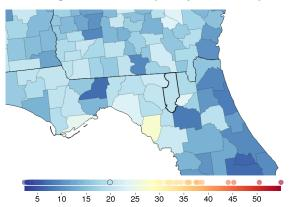
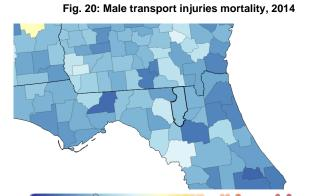


Fig. 19: Female transport injuries mortality, 2014



20 30

40 50 60 70 80 90 100 110 120 130

FINDINGS: MENTAL AND SUBSTANCE USE DISORDERS MORTALITY

Sex	Columbia County	Florida	National	National rank	% change 1980-2014
Female	10.4	9.0	8.2	2258	+370.6
Male	25.2	18.9	18.7	2649	+211.6

rate per 100,000 population, age-standardized, 2014



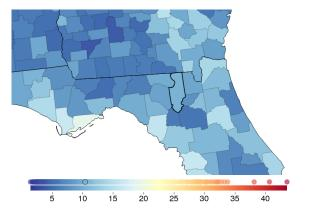
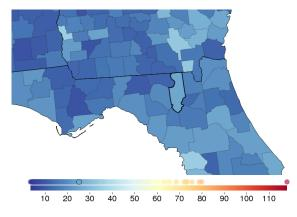


Fig. 22: Male mental and substance use disorders mortality, 2014



FINDINGS: CIRRHOSIS AND OTHER CHRONIC LIVER DISEASES MORTALITY

Sex	Columbia County	Florida	National	National rank	% change 1980-2014
Female	15.8	11.7	11.8	2520	+14.0
Male	30.2	24.3	22.2	2601	-2.0

rate per 100,000 population, age-standardized, 2014

Fig. 23: Female cirrhosis and other chronic liver diseases mortality,

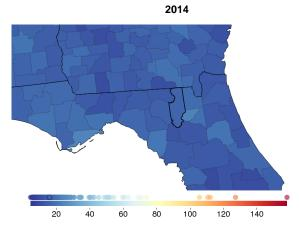
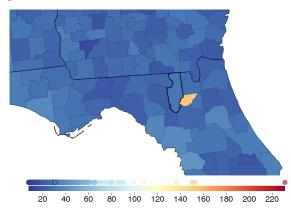


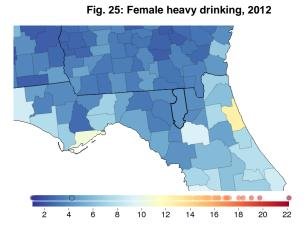
Fig. 24: Male cirrhosis and other chronic liver diseases mortality, 2014

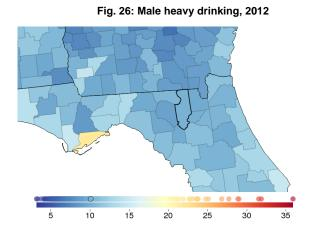


FINDINGS: HEAVY DRINKING

Sex	Columbia County	Florida	National	National rank	% change 2005-2012
Female	4.2	7.2	6.7	1105	+8.2
Male	10.1	11.0	9.9	1483	-9.6

prevalence (%), age-standardized, 2012





FINDINGS: BINGE DRINKING

Sex	Columbia County	Florida	National	National rank	% change 2002-2012
Female	8.8	12.2	12.4	1062	+5.5
Male	20.5	23.8	24.5	852	-16.1

prevalence (%), age-standardized, 2012

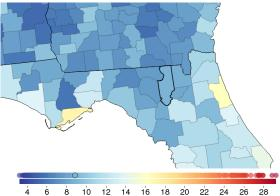
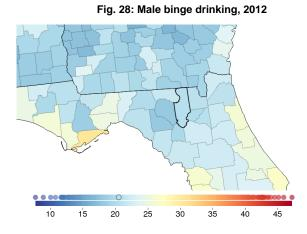


Fig. 27: Female binge drinking, 2012

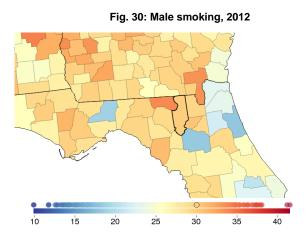


FINDINGS: SMOKING

Sex	Columbia County	Florida	National	National rank	% change 1996-2012
Female	25.9	17.6	17.9	2638	+8.4
Male	30.0	23.3	22.2	2680	-6.1

Fig. 29: Female smoking, 2012

prevalence (%), age-standardized, 2012



FINDINGS: OBESITY

10

15

20

25

зо

35

40

Sex	Columbia County	Florida	National	National rank	% change 2001-2011
Female	41.8	34.0	36.1	2323	+22.8
Male	41.2	34.3	33.8	2830	+33.7

prevalence (%), age-standardized, 2011

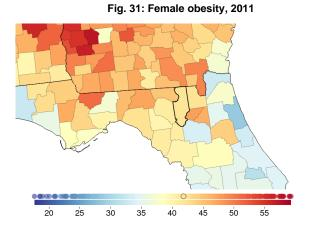
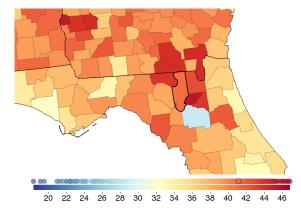


Fig. 32: Male obesity, 2011



FINDINGS: RECOMMENDED PHYSICAL ACTIVITY

Sex	Columbia County	Florida	National	National rank	% change 2001-2011
Female	43.9	52.8	52.6	2468	+3.7
Male	52.8	56.0	56.3	1722	-1.5

prevalence (%), age-standardized, 2011

Fig. 33: Female recommended physical activity, 2011

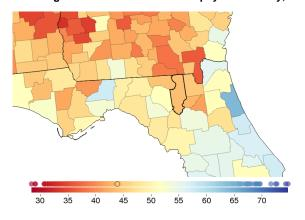
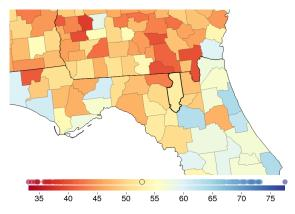


Fig. 34: Male recommended physical activity, 2011



CITATION:

Institute for Health Metrics and Evaluation (IHME), US County Profile: Columbia County, Florida. Seattle, WA: IHME, 2016.

Institute for Health Metrics and Evaluation 2301 Fifth Ave., Suite 600 Seattle, WA 98121 USA Telephone: +1-206-897-2800 E-mail: engage@healthdata.org www.healthdata.org

