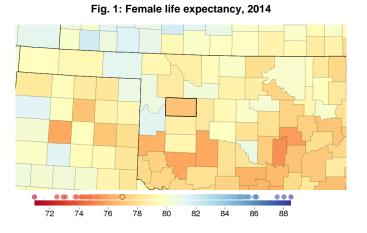
US COUNTY PERFORMANCE

The Institute for Health Metrics and Evaluation (IHME) at the University of Washington analyzed the performance of all 3,142 US counties or county-equivalents in terms of life expectancy at birth, mortality rates for select causes, alcohol use, smoking prevalence, obesity prevalence, and recommended physical activity using novel small area estimation techniques and the most up-to-date county-level information.

Explore more results using the interactive US Health Map data visualization (http://vizhub.healthdata.org/subnational/usa).

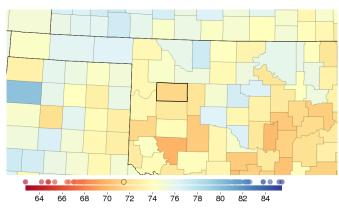
FINDINGS: LIFE EXPECTANCY

Sex	Dewey County	Oklahoma	National	National rank	% change 1980-2014
Female	77.0	78.5	81.5	2957	-0.4
Male	71.5	73.7	76.7	2860	+2.1



life expectancy at birth (years), 2014

Fig. 2: Male life expectancy, 2014



FINDINGS: ALL-CAUSE MORTALITY

Sex	Dewey County	Oklahoma	National	National rank	% change 1980-2014
Female	947.8	842.9	667.8	2985	+13.3
Male	1325.2	1152.3	930.1	2924	-2.3

rate per 100,000 population, age-standardized, 2014

Fig. 3: Female all-cause mortality, 2014

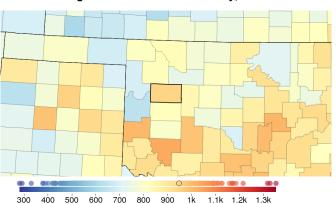
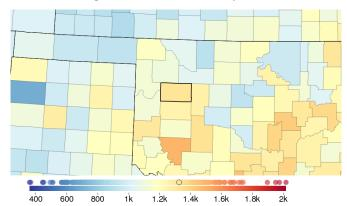


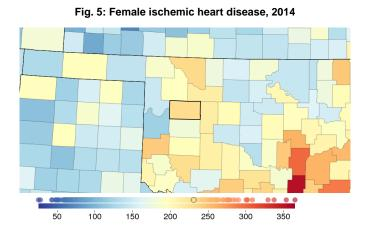
Fig. 4: Male all-cause mortality, 2014

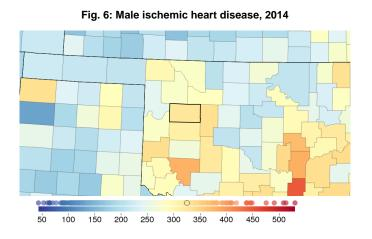


FINDINGS: ISCHEMIC HEART DISEASE

Sex	Dewey County	Oklahoma	National	National rank	% change 1980-2014
Female	230.8	178.6	124.9	3064	-4.9
Male	324.9	262.6	191.5	3021	-28.8

rate per 100,000 population, age-standardized, 2014





FINDINGS: CEREBROVASCULAR DISEASE (STROKE)

Sex	Dewey County	Oklahoma	National	National rank	% change 1980-2014
Female	97.7	58.6	47.4	3136	-12.9
Male	82.4	56.7	48.8	3073	-29.0

rate per 100,000 population, age-standardized, 2014

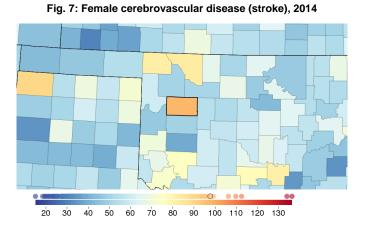
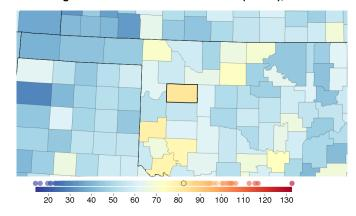


Fig. 8: Male cerebrovascular disease (stroke), 2014



FINDINGS: TRACHEAL, BRONCHUS, AND LUNG CANCER

Sex	Dewey County	Oklahoma	National	National rank	% change 1980-2014
Female	58.5	54.1	43.8	2548	+98.7
Male	94.6	86.9	67.6	2280	-1.6

rate per 100,000 population, age-standardized, 2014

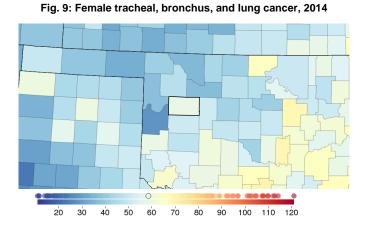


Fig. 10: Male tracheal, bronchus, and lung cancer, 2014

FINDINGS: BREAST CANCER

Sex	Dewey County	Oklahoma	National	National rank	% change 1980-2014
Female	32.7	28.4	25.9	2946	-7.0
Male	0.3	0.3	0.3	1316	+1.5

rate per 100,000 population, age-standardized, 2014

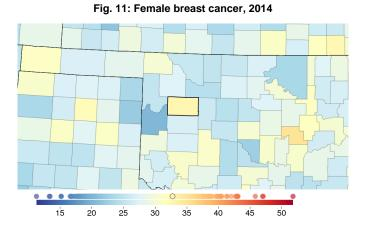
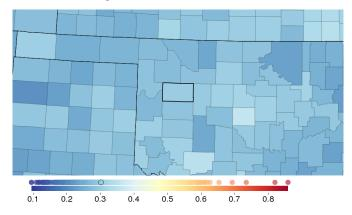


Fig. 12: Male breast cancer, 2014



FINDINGS: MALIGNANT SKIN MELANOMA

Sex	Dewey County	Oklahoma	National	National rank	% change 1980-2014
Female	3.1	2.2	1.9	3138	+9.1
Male	7.1	5.7	4.5	3117	+71.8

rate per 100,000 population, age-standardized, 2014

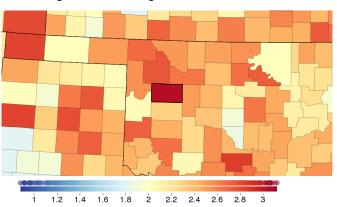
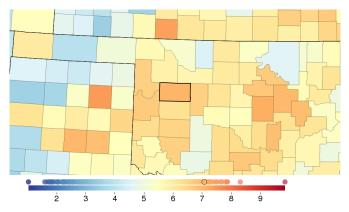


Fig. 14: Male malignant skin melanoma, 2014



FINDINGS: DIABETES, UROGENITAL, BLOOD, AND ENDOCRINE DISEASES MORTALITY

Sex	Dewey County	Oklahoma	National	National rank	% change 1980-2014
Female	71.5	61.7	49.6	2594	+57.2
Male	89.9	73.5	63.8	2732	+74.5

rate per 100,000 population, age-standardized, 2014

Fig. 15: Female diabetes, urogenital, blood, and endocrine diseases mortality, 2014

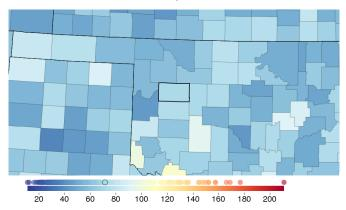
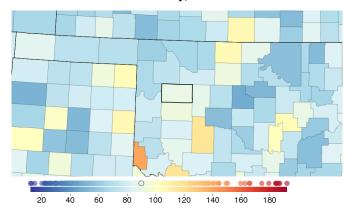


Fig. 16: Male diabetes, urogenital, blood, and endocrine diseases mortality, 2014

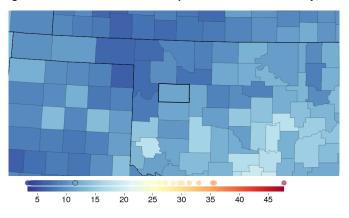


FINDINGS: SELF-HARM AND INTERPERSONAL VIOLENCE MORTALITY

Sex	Dewey County	Oklahoma	National	National rank	% change 1980-2014
Female	11.6	12.9	9.0	2286	+19.3
Male	36.8	40.2	30.9	2079	+4.4

rate per 100,000 population, age-standardized, 2014

Fig. 17: Female self-harm and interpersonal violence mortality, 2014



FINDINGS: TRANSPORT INJURIES MORTALITY

Sex	Dewey County	Oklahoma	National	National rank	% change 1980-2014
Female	30.3	13.3	8.1	3119	+9.9
Male	76.4	29.5	19.8	3117	+1.7

rate per 100,000 population, age-standardized, 2014

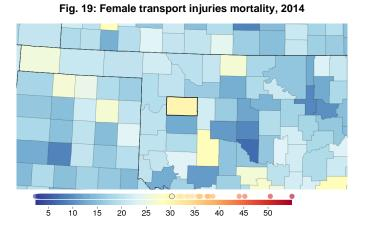


Fig. 20: Male transport injuries mortality, 2014

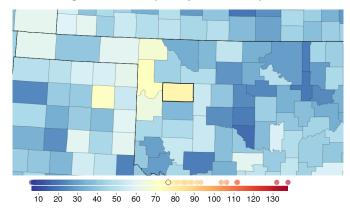
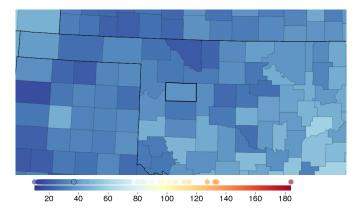


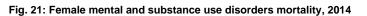
Fig. 18: Male self-harm and interpersonal violence mortality, 2014



FINDINGS: MENTAL AND SUBSTANCE USE DISORDERS MORTALITY

Sex	Dewey County	Oklahoma	National	National rank	% change 1980-2014
Female	9.2	13.9	8.2	1957	+504.1
Male	18.7	23.5	18.7	2068	+160.9

rate per 100,000 population, age-standardized, 2014



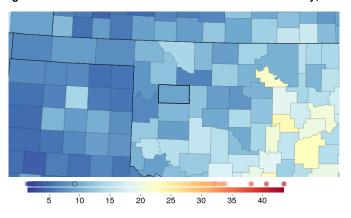
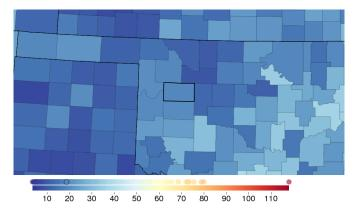


Fig. 22: Male mental and substance use disorders mortality, 2014



FINDINGS: CIRRHOSIS AND OTHER CHRONIC LIVER DISEASES MORTALITY

Sex	Dewey County	Oklahoma	National	National rank	% change 1980-2014
Female	20.0	16.5	11.8	2967	+79.1
Male	24.4	29.7	22.2	1914	+18.2

rate per 100,000 population, age-standardized, 2014

Fig. 23: Female cirrhosis and other chronic liver diseases mortality,

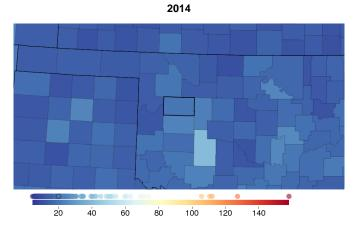
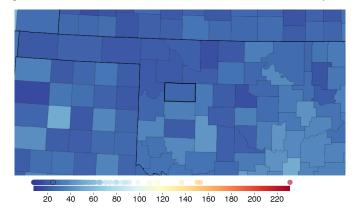
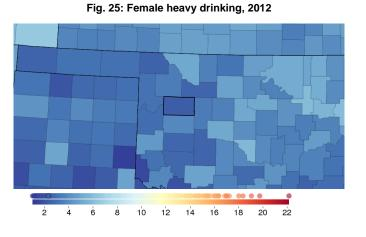


Fig. 24: Male cirrhosis and other chronic liver diseases mortality, 2014



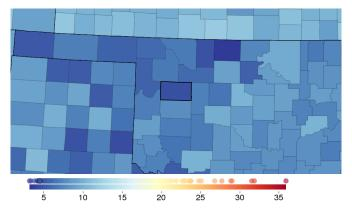
FINDINGS: HEAVY DRINKING

Sex	Dewey County	Oklahoma	National	National rank	% change 2005-2012
Female	2.3	4.6	6.7	266	+63.8
Male	4.5	8.2	9.9	9	-9.2



prevalence (%), age-standardized, 2012

Fig. 26: Male heavy drinking, 2012



FINDINGS: BINGE DRINKING

Sex	Dewey County	Oklahoma	National	National rank	% change 2002-2012
Female	6.5	9.3	12.4	468	+11.0
Male	18.4	21.8	24.5	437	-5.3

prevalence (%), age-standardized, 2012

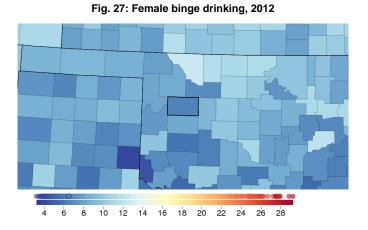
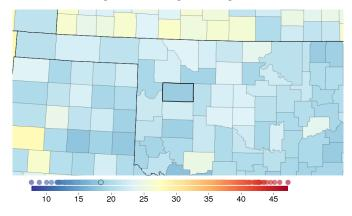
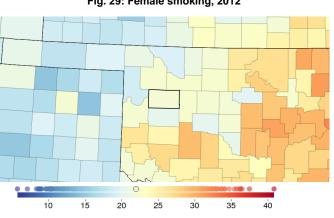


Fig. 28: Male binge drinking, 2012

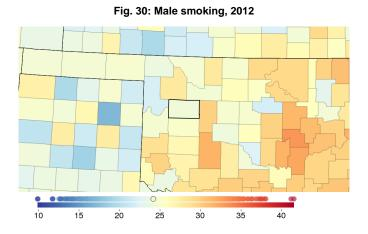


FINDINGS: SMOKING

Sex	Dewey County	Oklahoma	National	National rank	% change 1996-2012
Female	22.0	24.1	17.9	1612	-0.2
Male	24.2	26.6	22.2	1197	-13.8



prevalence (%), age-standardized, 2012



FINDINGS: OBESITY

Sex	Dewey County	Oklahoma	National	National rank	% change 2001-2011
Female	37.3	39.4	36.1	1261	+21.9
Male	37.5	37.2	33.8	1618	+26.2

prevalence (%), age-standardized, 2011

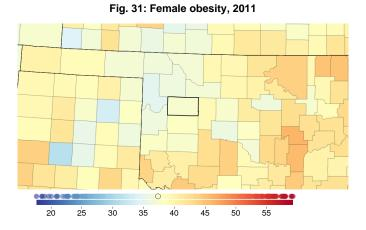
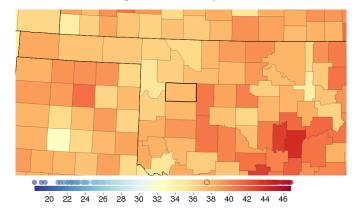


Fig. 32: Male obesity, 2011





FINDINGS: RECOMMENDED PHYSICAL ACTIVITY

Sex	Dewey County	Oklahoma	National	National rank	% change 2001-2011
Female	52.5	46.7	52.6	1191	+12.9
Male	53.9	50.6	56.3	1488	+13.3

prevalence (%), age-standardized, 2011

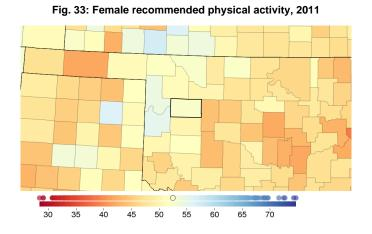
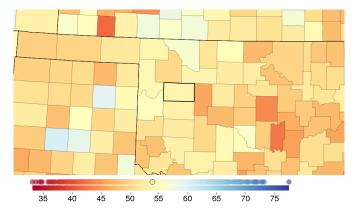


Fig. 34: Male recommended physical activity, 2011



CITATION:

Institute for Health Metrics and Evaluation (IHME), US County Profile: Dewey County, Oklahoma. Seattle, WA: IHME, 2016.

Institute for Health Metrics and Evaluation 2301 Fifth Ave., Suite 600 Seattle, WA 98121 USA Telephone: +1-206-897-2800 E-mail: engage@healthdata.org www.healthdata.org

