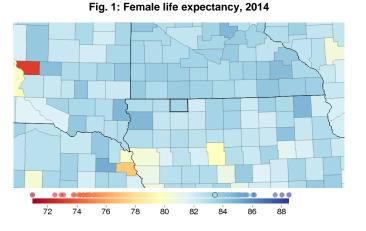
US COUNTY PERFORMANCE

The Institute for Health Metrics and Evaluation (IHME) at the University of Washington analyzed the performance of all 3,142 US counties or county-equivalents in terms of life expectancy at birth, mortality rates for select causes, alcohol use, smoking prevalence, obesity prevalence, and recommended physical activity using novel small area estimation techniques and the most up-to-date county-level information.

Explore more results using the interactive US Health Map data visualization (http://vizhub.healthdata.org/subnational/usa).

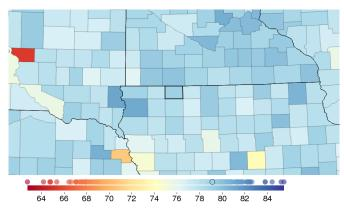
FINDINGS: LIFE EXPECTANCY

Sex	Dickinson County	Iowa	National	National rank	% change 1980-2014
Female	83.4	81.9	81.5	166	+3.3
Male	79.1	77.5	76.7	195	+8.1



life expectancy at birth (years), 2014

Fig. 2: Male life expectancy, 2014



FINDINGS: ALL-CAUSE MORTALITY

Sex	Dickinson County	Iowa	National	National rank	% change 1980-2014
Female	556.3	645.3	667.8	183	-16.9
Male	789.7	908.2	930.1	227	-35.3

rate per 100,000 population, age-standardized, 2014

Fig. 3: Female all-cause mortality, 2014

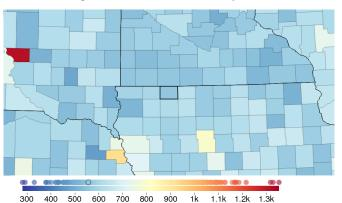
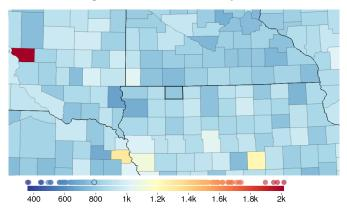


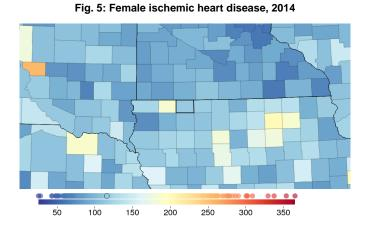
Fig. 4: Male all-cause mortality, 2014

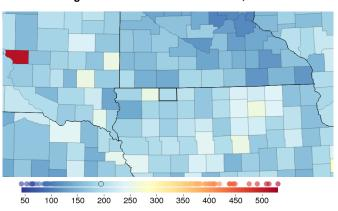


FINDINGS: ISCHEMIC HEART DISEASE

Sex	Dickinson County	Iowa	National	National rank	% change 1980-2014
Female	115.8	121.6	124.9	1027	-41.0
Male	194.0	196.9	191.5	1262	-56.3

rate per 100,000 population, age-standardized, 2014





FINDINGS: CEREBROVASCULAR DISEASE (STROKE)

Sex	Dickinson County	Iowa	National	National rank	% change 1980-2014
Female	41.3	48.5	47.4	464	-43.6
Male	40.7	49.4	48.8	366	-51.7

rate per 100,000 population, age-standardized, 2014

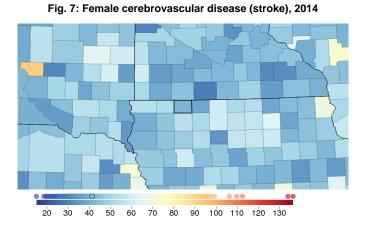
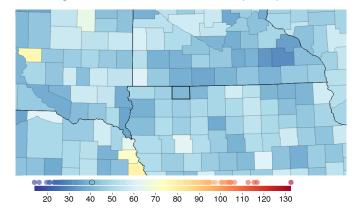


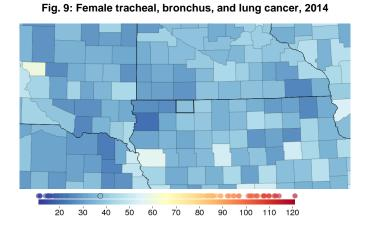
Fig. 8: Male cerebrovascular disease (stroke), 2014



FINDINGS: TRACHEAL, BRONCHUS, AND LUNG CANCER

Sex	Dickinson County	Iowa	National	National rank	% change 1980-2014
Female	37.4	44.1	43.8	622	+70.8
Male	59.6	70.0	67.6	714	-26.6

rate per 100,000 population, age-standardized, 2014



200

250

зóо

FINDINGS: BREAST CANCER

Sex	Dickinson County	Iowa	National	National rank	% change 1980-2014
Female	23.0	23.7	25.9	610	-35.6
Male	0.3	0.3	0.3	496	-20.4

50

100

150

rate per 100,000 population, age-standardized, 2014

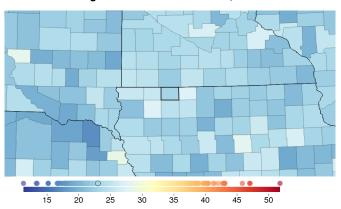
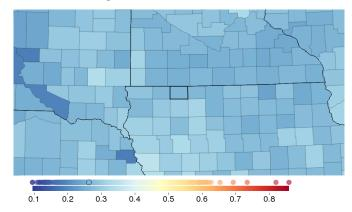


Fig. 11: Female breast cancer, 2014

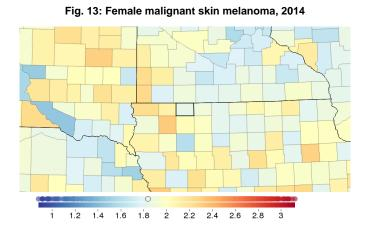
Fig. 12: Male breast cancer, 2014

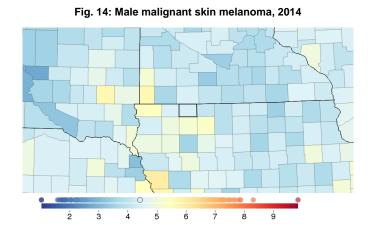


FINDINGS: MALIGNANT SKIN MELANOMA

Sex	Dickinson County	Iowa	National	National rank	% change 1980-2014
Female	1.8	2.0	1.9	736	+5.8
Male	4.4	4.4	4.5	987	+31.9

rate per 100,000 population, age-standardized, 2014





FINDINGS: DIABETES, UROGENITAL, BLOOD, AND ENDOCRINE DISEASES MORTALITY

Sex	Dickinson County	Iowa	National	National rank	% change 1980-2014
Female	35.8	44.3	49.6	224	+38.1
Male	54.4	55.2	63.8	616	+44.9

rate per 100,000 population, age-standardized, 2014

Fig. 15: Female diabetes, urogenital, blood, and endocrine diseases mortality, 2014

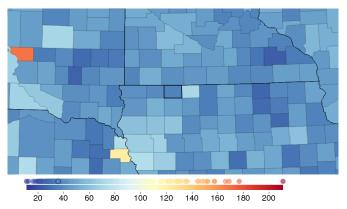
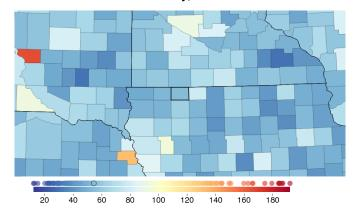


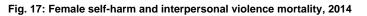
Fig. 16: Male diabetes, urogenital, blood, and endocrine diseases mortality, 2014



FINDINGS: SELF-HARM AND INTERPERSONAL VIOLENCE MORTALITY

Sex	Dickinson County	Iowa	National	National rank	% change 1980-2014
Female	7.7	7.4	9.0	776	+15.4
Male	23.8	24.5	30.9	480	+13.3

rate per 100,000 population, age-standardized, 2014



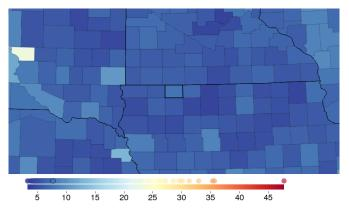
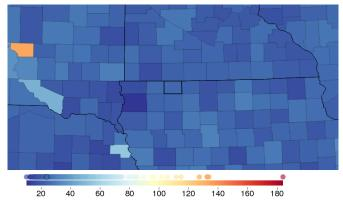


Fig. 18: Male self-harm and interpersonal violence mortality, 2014



FINDINGS: TRANSPORT INJURIES MORTALITY

Sex	Dickinson County	Iowa	National	National rank	% change 1980-2014
Female	8.9	8.7	8.1	611	-29.0
Male	20.7	19.1	19.8	629	-38.3

rate per 100,000 population, age-standardized, 2014

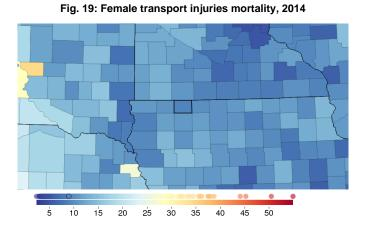
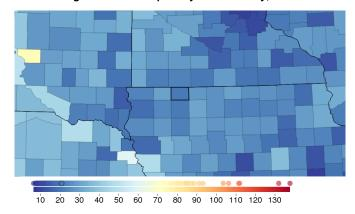


Fig. 20: Male transport injuries mortality, 2014



FINDINGS: MENTAL AND SUBSTANCE USE DISORDERS MORTALITY

Sex	Dickinson County	Iowa	National	National rank	% change 1980-2014
Female	3.0	5.5	8.2	72	+164.1
Male	10.0	11.9	18.7	575	+195.2

rate per 100,000 population, age-standardized, 2014

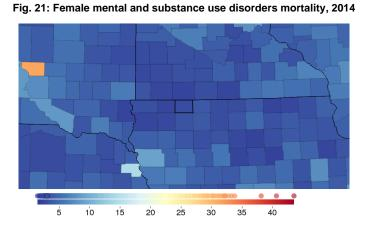
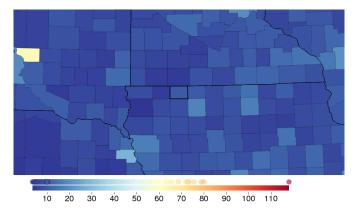


Fig. 22: Male mental and substance use disorders mortality, 2014



FINDINGS: CIRRHOSIS AND OTHER CHRONIC LIVER DISEASES MORTALITY

Sex	Dickinson County	Iowa	National	National rank	% change 1980-2014
Female	8.9	9.0	11.8	399	+5.9
Male	15.0	15.6	22.2	412	-6.4

rate per 100,000 population, age-standardized, 2014

Fig. 23: Female cirrhosis and other chronic liver diseases mortality,

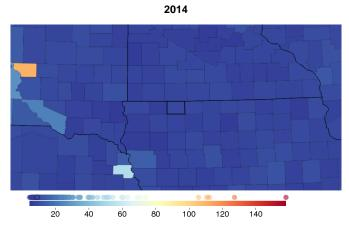
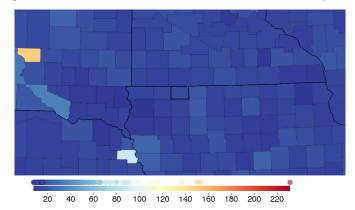


Fig. 24: Male cirrhosis and other chronic liver diseases mortality, 2014

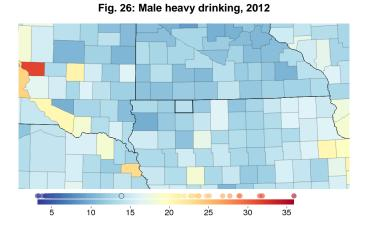


FINDINGS: HEAVY DRINKING

Sex	Dickinson County	Iowa	National	National rank	% change 2005-2012
Female	11.1	7.6	6.7	3026	+67.4
Male	13.9	13.9	9.9	2767	+31.2

Fig. 25: Female heavy drinking, 2012 6 8 10 12 14 16 18 20 22 5 4

prevalence (%), age-standardized, 2012



FINDINGS: BINGE DRINKING

Sex	Dickinson County	Iowa	National	National rank	% change 2002-2012
Female	26.0	17.1	12.4	3129	+50.4
Male	36.9	33.4	24.5	3034	+7.8

prevalence (%), age-standardized, 2012

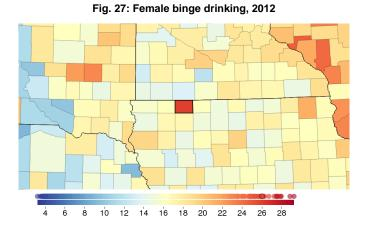
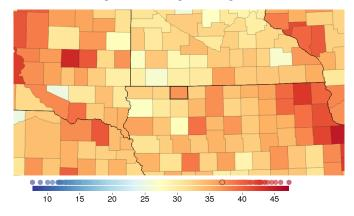
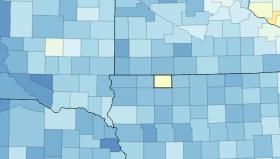


Fig. 28: Male binge drinking, 2012

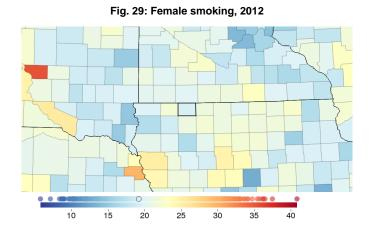


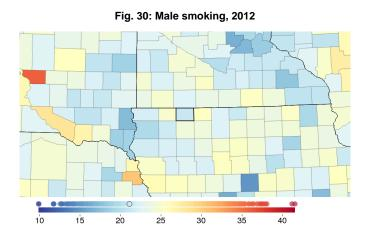


FINDINGS: SMOKING

Sex	Dickinson County	Iowa	National	National rank	% change 1996-2012
Female	19.2	19.2	17.9	811	-9.4
Male	21.1	22.2	22.2	411	-22.1

prevalence (%), age-standardized, 2012





FINDINGS: OBESITY

Sex	Dickinson County	Iowa	National	National rank	% change 2001-2011
Female	33.3	35.9	36.1	335	+15.0
Male	34.1	36.3	33.8	490	+25.2

prevalence (%), age-standardized, 2011

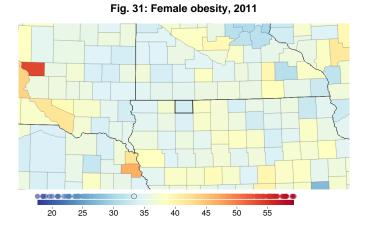
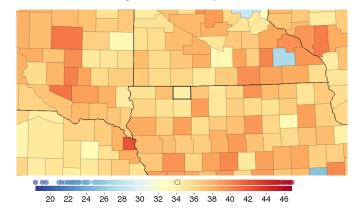


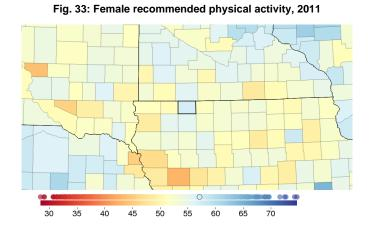
Fig. 32: Male obesity, 2011

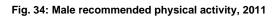


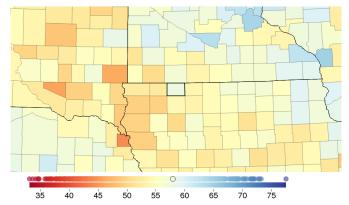
FINDINGS: RECOMMENDED PHYSICAL ACTIVITY

Sex	Dickinson County	Iowa	National	National rank	% change 2001-2011
Female	57.1	52.9	52.6	463	+14.6
Male	57.9	54.1	56.3	654	-0.4

prevalence (%), age-standardized, 2011







CITATION:

Institute for Health Metrics and Evaluation (IHME), US County Profile: Dickinson County, Iowa. Seattle, WA: IHME, 2016.

Institute for Health Metrics and Evaluation 2301 Fifth Ave., Suite 600 Seattle, WA 98121 USA Telephone: +1-206-897-2800 E-mail: engage@healthdata.org www.healthdata.org

