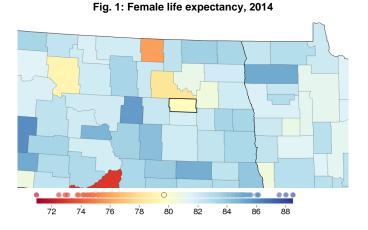
US COUNTY PERFORMANCE

The Institute for Health Metrics and Evaluation (IHME) at the University of Washington analyzed the performance of all 3,142 US counties or county-equivalents in terms of life expectancy at birth, mortality rates for select causes, alcohol use, smoking prevalence, obesity prevalence, and recommended physical activity using novel small area estimation techniques and the most up-to-date county-level information.

Explore more results using the interactive US Health Map data visualization (http://vizhub.healthdata.org/subnational/usa).

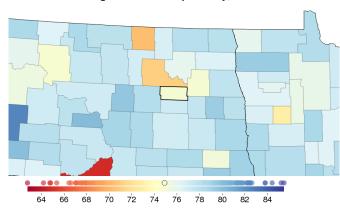
FINDINGS: LIFE EXPECTANCY

Sex	Eddy County	North Dakota	National	National rank	% change 1980-2014
Female	79.7	82.4	81.5	1924	+1.1
Male	74.9	77.6	76.7	1895	+5.2



life expectancy at birth (years), 2014

Fig. 2: Male life expectancy, 2014



FINDINGS: ALL-CAUSE MORTALITY

Sex	Eddy County	North Dakota	National	National rank	% change 1980-2014
Female	784.6	605.2	667.8	2076	+1.7
Male	1091.2	888.5	930.1	2064	-18.5

rate per 100,000 population, age-standardized, 2014

Fig. 3: Female all-cause mortality, 2014

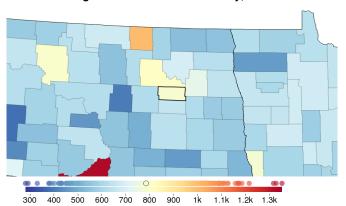
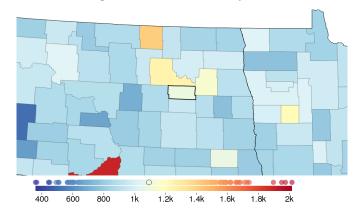


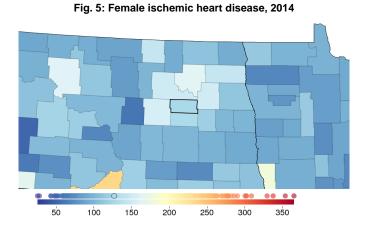
Fig. 4: Male all-cause mortality, 2014

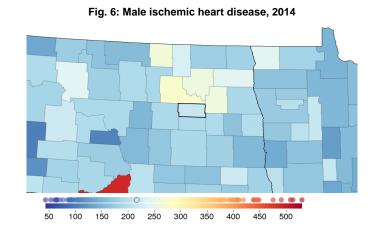


FINDINGS: ISCHEMIC HEART DISEASE

Sex	Eddy County	North Dakota	National	National rank	% change 1980-2014
Female	126.8	105.1	124.9	1387	-34.7
Male	216.1	182.9	191.5	1774	-46.6

rate per 100,000 population, age-standardized, 2014





FINDINGS: CEREBROVASCULAR DISEASE (STROKE)

Sex	Eddy County	North Dakota	National	National rank	% change 1980-2014
Female	67.4	48.8	47.4	2801	-26.0
Male	68.4	53.0	48.8	2812	-39.7

rate per 100,000 population, age-standardized, 2014

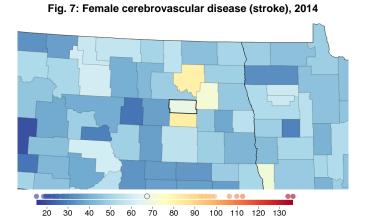
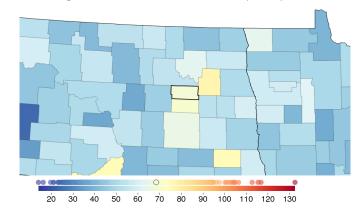


Fig. 8: Male cerebrovascular disease (stroke), 2014



http://www.healthdata.org

FINDINGS: TRACHEAL, BRONCHUS, AND LUNG CANCER

Sex	Eddy County	North Dakota	National	National rank	% change 1980-2014
Female	44.9	38.2	43.8	1291	+93.7
Male	70.6	61.5	67.6	1243	-5.7

rate per 100,000 population, age-standardized, 2014

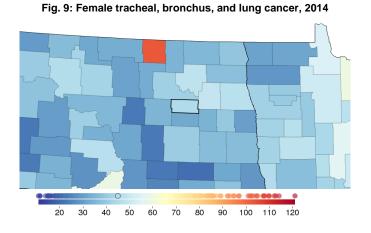
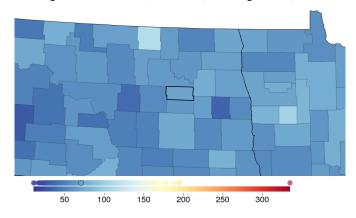


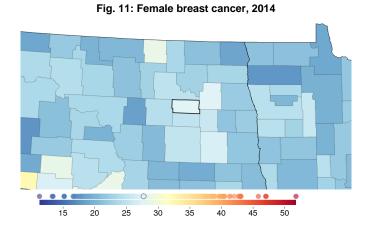
Fig. 10: Male tracheal, bronchus, and lung cancer, 2014



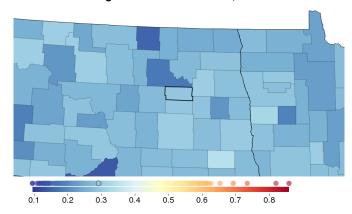
FINDINGS: BREAST CANCER

Sex	Eddy County	North Dakota	National	National rank	% change 1980-2014
Female	27.7	22.8	25.9	2162	-28.8
Male	0.3	0.3	0.3	1095	-7.9

rate per 100,000 population, age-standardized, 2014







FINDINGS: MALIGNANT SKIN MELANOMA

Sex	Eddy County	North Dakota	National	National rank	% change 1980-2014
Female	2.0	1.6	1.9	1168	-4.8
Male	3.8	3.3	4.5	460	+34.0

rate per 100,000 population, age-standardized, 2014

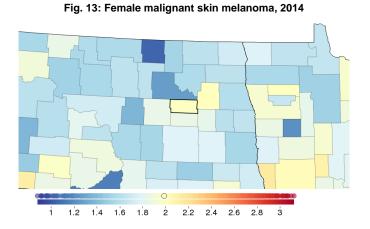


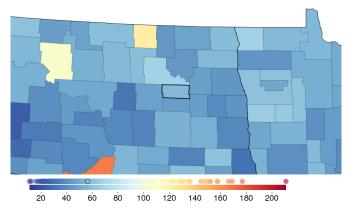
Fig. 14: Male malignant skin melanoma, 2014

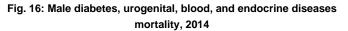
FINDINGS: DIABETES, UROGENITAL, BLOOD, AND ENDOCRINE DISEASES MORTALITY

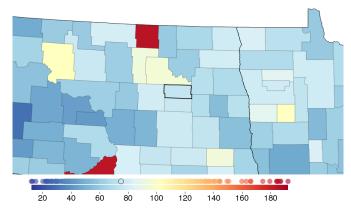
Sex	Eddy County	North Dakota	National	National rank	% change 1980-2014
Female	56.3	46.7	49.6	1656	+55.0
Male	74.9	66.3	63.8	2061	+69.6

rate per 100,000 population, age-standardized, 2014

Fig. 15: Female diabetes, urogenital, blood, and endocrine diseases mortality, 2014





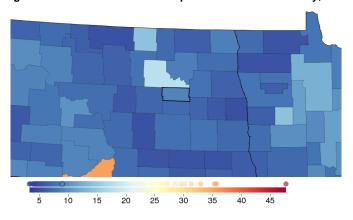


FINDINGS: SELF-HARM AND INTERPERSONAL VIOLENCE MORTALITY

Sex	Eddy County	North Dakota	National	National rank	% change 1980-2014
Female	8.9	7.6	9.0	1319	+37.4
Male	38.9	29.0	30.9	2290	+44.2

rate per 100,000 population, age-standardized, 2014

Fig. 17: Female self-harm and interpersonal violence mortality, 2014



FINDINGS: TRANSPORT INJURIES MORTALITY

Sex	Eddy County	North Dakota	National	National rank	% change 1980-2014
Female	20.3	9.9	8.1	2719	+2.9
Male	41.6	23.4	19.8	2452	-18.5

rate per 100,000 population, age-standardized, 2014

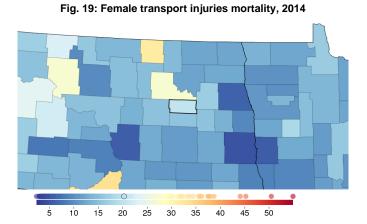


Fig. 20: Male transport injuries mortality, 2014

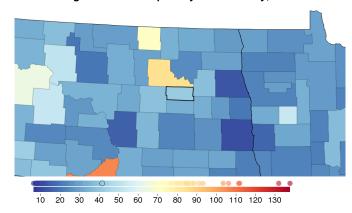
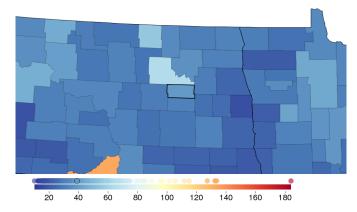


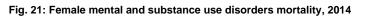
Fig. 18: Male self-harm and interpersonal violence mortality, 2014



FINDINGS: MENTAL AND SUBSTANCE USE DISORDERS MORTALITY

Sex	Eddy County	North Dakota	National	National rank	% change 1980-2014
Female	3.7	5.0	8.2	205	+149.0
Male	11.4	11.1	18.7	833	+117.5

rate per 100,000 population, age-standardized, 2014



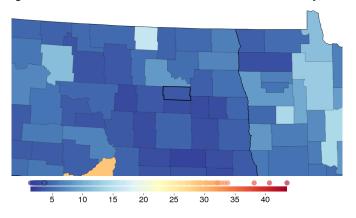
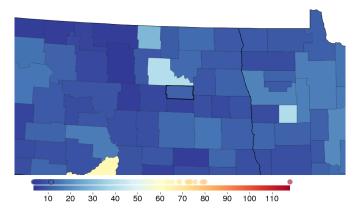


Fig. 22: Male mental and substance use disorders mortality, 2014



FINDINGS: CIRRHOSIS AND OTHER CHRONIC LIVER DISEASES MORTALITY

Sex	Eddy County	North Dakota	National	National rank	% change 1980-2014
Female	13.1	11.3	11.8	1818	+27.3
Male	22.2	18.2	22.2	1549	+7.7

rate per 100,000 population, age-standardized, 2014

Fig. 23: Female cirrhosis and other chronic liver diseases mortality,

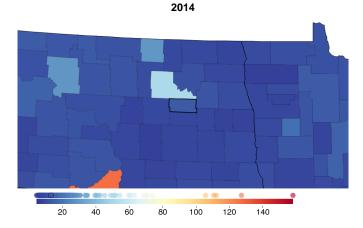
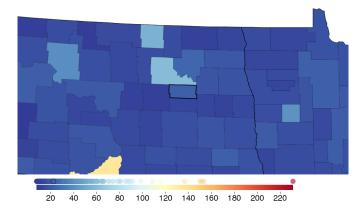
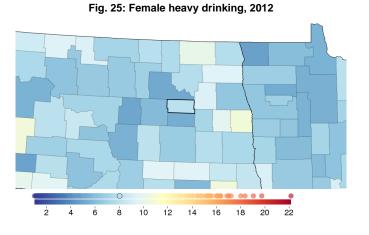


Fig. 24: Male cirrhosis and other chronic liver diseases mortality, 2014

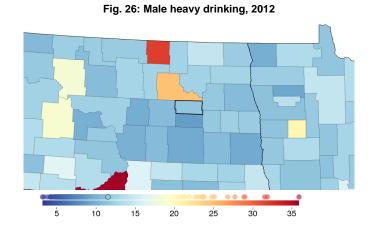


FINDINGS: HEAVY DRINKING

Sex	Eddy County	North Dakota	National	National rank	% change 2005-2012
Female	8.0	7.1	6.7	2596	+43.4
Male	11.5	11.7	9.9	2080	+24.3



prevalence (%), age-standardized, 2012



FINDINGS: BINGE DRINKING

Sex	Eddy County	North Dakota	National	National rank	% change 2002-2012
Female	19.9	19.0	12.4	3002	+33.9
Male	34.5	33.7	24.5	2923	-8.5

prevalence (%), age-standardized, 2012

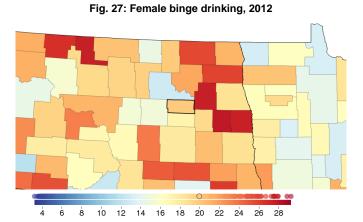
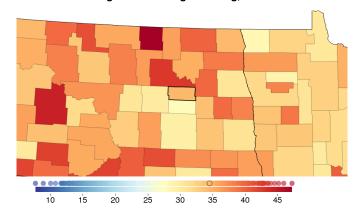
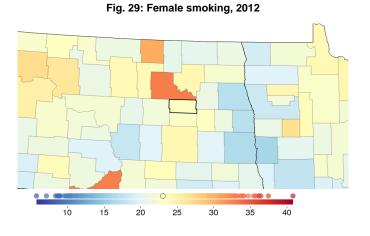


Fig. 28: Male binge drinking, 2012

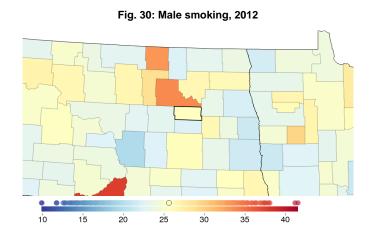


FINDINGS: SMOKING

Sex	Eddy County	North Dakota	National	National rank	% change 1996-2012
Female	23.0	20.0	17.9	1938	+3.9
Male	25.6	23.4	22.2	1628	-2.2



prevalence (%), age-standardized, 2012



FINDINGS: OBESITY

Sex	Eddy County	North Dakota	National	National rank	% change 2001-2011
Female	35.2	35.6	36.1	663	+22.8
Male	35.6	36.5	33.8	838	+23.5

prevalence (%), age-standardized, 2011

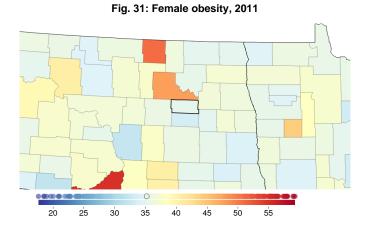
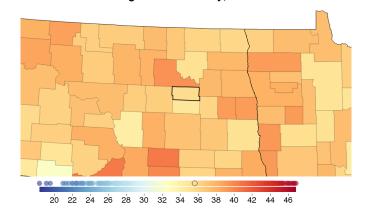


Fig. 32: Male obesity, 2011



FINDINGS: RECOMMENDED PHYSICAL ACTIVITY

Sex	Eddy County	North Dakota	National	National rank	% change 2001-2011
Female	52.1	52.8	52.6	1260	+19.4
Male	54.0	53.7	56.3	1461	+16.3

prevalence (%), age-standardized, 2011

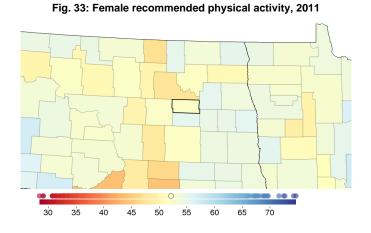
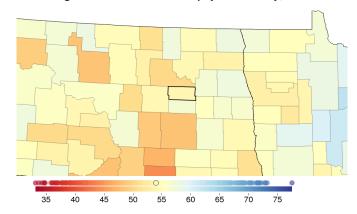


Fig. 34: Male recommended physical activity, 2011



CITATION:

Institute for Health Metrics and Evaluation (IHME), US County Profile: Eddy County, North Dakota. Seattle, WA: IHME, 2016.

Institute for Health Metrics and Evaluation 2301 Fifth Ave., Suite 600 Seattle, WA 98121 USA Telephone: +1-206-897-2800 E-mail: engage@healthdata.org www.healthdata.org

