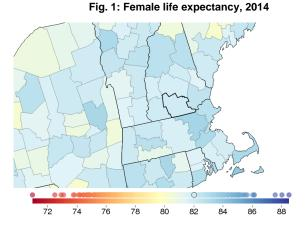
US COUNTY PERFORMANCE

The Institute for Health Metrics and Evaluation (IHME) at the University of Washington analyzed the performance of all 3,142 US counties or county-equivalents in terms of life expectancy at birth, mortality rates for select causes, alcohol use, smoking prevalence, obesity prevalence, and recommended physical activity using novel small area estimation techniques and the most up-to-date county-level information.

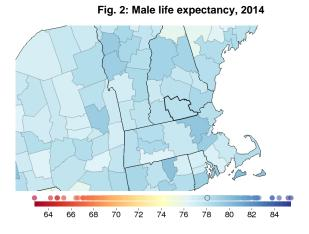
Explore more results using the interactive US Health Map data visualization (http://vizhub.healthdata.org/subnational/usa).

FINDINGS: LIFE EXPECTANCY

Sex	Hillsborough County	New Hampshire	National	National rank	% change 1980-2014
Female	82.0	82.1	81.5	659	+5.0
Male	78.1	78.2	76.7	474	+9.4



life expectancy at birth (years), 2014



FINDINGS: ALL-CAUSE MORTALITY

Sex	Hillsborough County	New Hampshire	National	National rank	% change 1980-2014
Female	647.4	639.5	667.8	768	-26.2
Male	875.8	866.5	930.1	636	-39.2

rate per 100,000 population, age-standardized, 2014

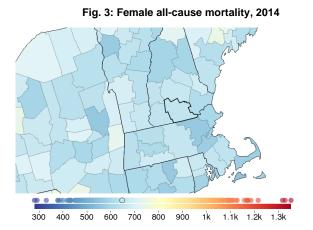
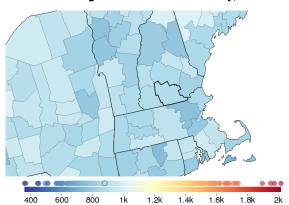


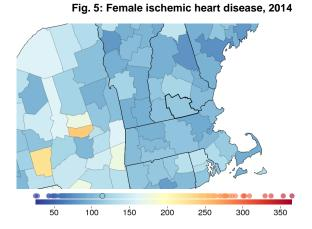
Fig. 4: Male all-cause mortality, 2014

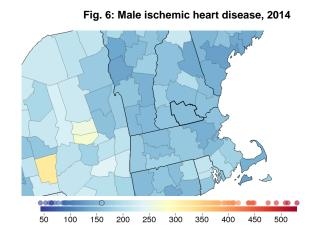


FINDINGS: ISCHEMIC HEART DISEASE

Sex	Hillsborough County	New Hampshire	National	National rank	% change 1980-2014
Female	113.9	108.4	124.9	969	-54.5
Male	159.3	164.0	191.5	498	-68.5

rate per 100,000 population, age-standardized, 2014





FINDINGS: CEREBROVASCULAR DISEASE (STROKE)

Sex	Hillsborough County	New Hampshire	National	National rank	% change 1980-2014
Female	37.3	38.9	47.4	234	-57.8
Male	38.5	39.9	48.8	226	-59.3

rate per 100,000 population, age-standardized, 2014

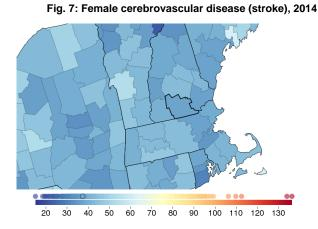
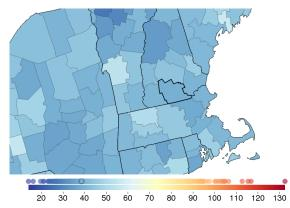


Fig. 8: Male cerebrovascular disease (stroke), 2014



FINDINGS: TRACHEAL, BRONCHUS, AND LUNG CANCER

Sex	Hillsborough County	New Hampshire	National	National rank	% change 1980-2014
Female	47.6	48.6	43.8	1571	+27.1
Male	64.1	64.4	67.6	942	-39.9

rate per 100,000 population, age-standardized, 2014

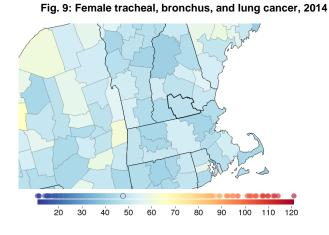
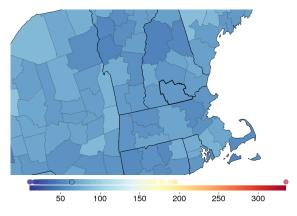


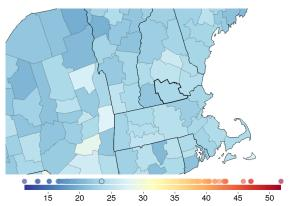
Fig. 10: Male tracheal, bronchus, and lung cancer, 2014

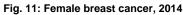


FINDINGS: BREAST CANCER

Sex	Hillsborough County	New Hampshire	National	National rank	% change 1980-2014
Female	23.4	23.7	25.9	742	-45.5
Male	0.4	0.3	0.3	2281	-9.6

rate per 100,000 population, age-standardized, 2014





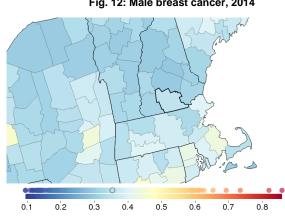
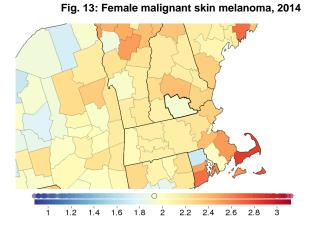


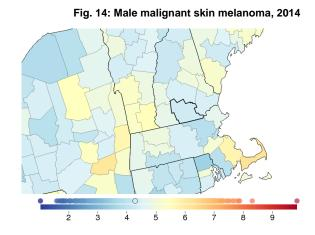
Fig. 12: Male breast cancer, 2014

FINDINGS: MALIGNANT SKIN MELANOMA

Sex	Hillsborough County	New Hampshire	National	National rank	% change 1980-2014
Female	1.9	2.1	1.9	990	-7.5
Male	4.3	4.5	4.5	853	+5.6

rate per 100,000 population, age-standardized, 2014





FINDINGS: DIABETES, UROGENITAL, BLOOD, AND ENDOCRINE DISEASES MORTALITY

Sex	Hillsborough County	New Hampshire	National	National rank	% change 1980-2014
Female	42.1	42.0	49.6	549	+16.8
Male	62.6	57.0	63.8	1193	+21.4

rate per 100,000 population, age-standardized, 2014

Fig. 15: Female diabetes, urogenital, blood, and endocrine diseases mortality, 2014

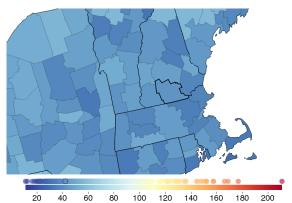
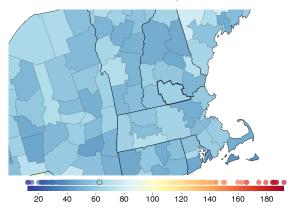


Fig. 16: Male diabetes, urogenital, blood, and endocrine diseases mortality, 2014



FINDINGS: SELF-HARM AND INTERPERSONAL VIOLENCE MORTALITY

Sex	Hillsborough County	New Hampshire	National	National rank	% change 1980-2014
Female	8.7	8.4	9.0	1192	+4.7
Male	27.9	26.0	30.9	944	+13.1

rate per 100,000 population, age-standardized, 2014



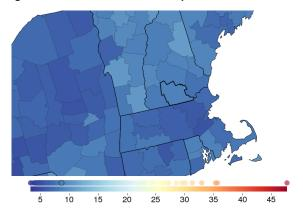
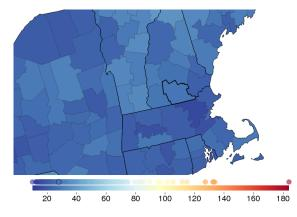


Fig. 18: Male self-harm and interpersonal violence mortality, 2014



FINDINGS: TRANSPORT INJURIES MORTALITY

Sex	Hillsborough County	New Hampshire	National	National rank	% change 1980-2014
Female	4.8	6.2	8.1	77	-52.3
Male	12.5	13.6	19.8	107	-55.4

rate per 100,000 population, age-standardized, 2014

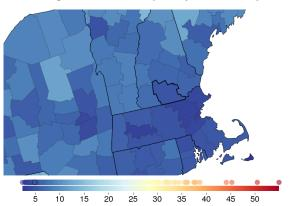
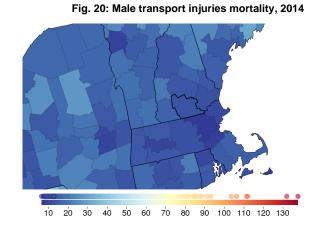


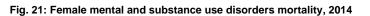
Fig. 19: Female transport injuries mortality, 2014



FINDINGS: MENTAL AND SUBSTANCE USE DISORDERS MORTALITY

Sex	Hillsborough County	New Hampshire	National	National rank	% change 1980-2014
Female	10.6	9.4	8.2	2301	+797.7
Male	27.5	24.4	18.7	2756	+807.2

rate per 100,000 population, age-standardized, 2014



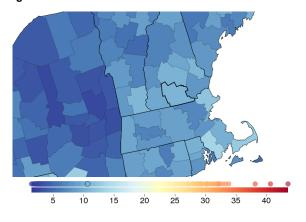
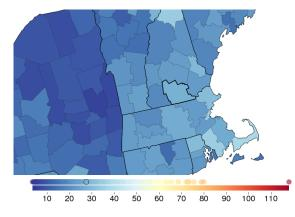


Fig. 22: Male mental and substance use disorders mortality, 2014



FINDINGS: CIRRHOSIS AND OTHER CHRONIC LIVER DISEASES MORTALITY

Sex	Hillsborough County	New Hampshire	National	National rank	% change 1980-2014
Female	9.8	9.5	11.8	664	-31.6
Male	19.2	17.3	22.2	1070	-35.6

rate per 100,000 population, age-standardized, 2014

Fig. 23: Female cirrhosis and other chronic liver diseases mortality,

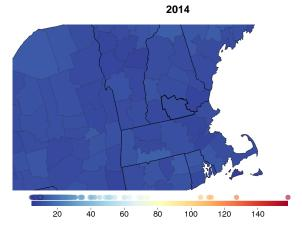
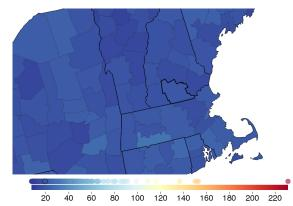


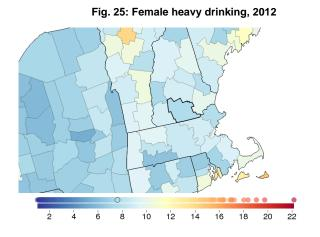
Fig. 24: Male cirrhosis and other chronic liver diseases mortality, 2014

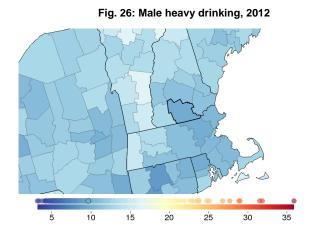


FINDINGS: HEAVY DRINKING

Sex	Hillsborough County	New Hampshire	National	National rank	% change 2005-2012
Female	7.6	8.6	6.7	2477	+26.6
Male	9.7	11.2	9.9	1305	+8.9

prevalence (%), age-standardized, 2012

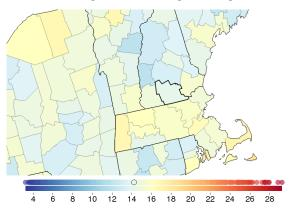




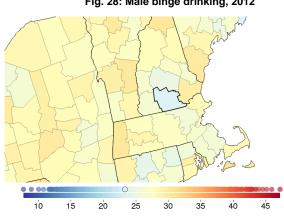
FINDINGS: BINGE DRINKING

Sex	Hillsborough County	New Hampshire	National	National rank	% change 2002-2012
Female	14.2	14.2	12.4	2349	+32.4
Male	23.3	26.2	24.5	1396	-9.1

prevalence (%), age-standardized, 2012







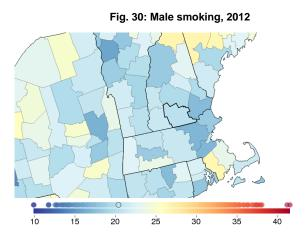


FINDINGS: SMOKING

Sex	Hillsborough County	New Hampshire	National	National rank	% change 1996-2012
Female	16.9	17.2	17.9	378	-27.2
Male	20.4	19.7	22.2	300	-22.0

Fig. 29: Female smoking, 2012 0 10 15 20 25 30 35 40

prevalence (%), age-standardized, 2012



FINDINGS: OBESITY

Sex	Hillsborough County	New Hampshire	National	National rank	% change 2001-2011
Female	32.9	32.7	36.1	298	+33.1
Male	34.6	33.5	33.8	567	+38.8

prevalence (%), age-standardized, 2011

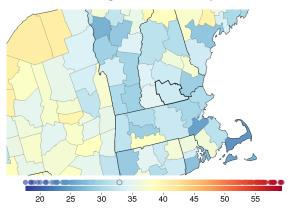
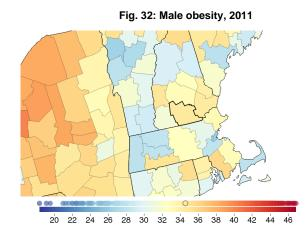


Fig. 31: Female obesity, 2011

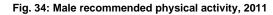


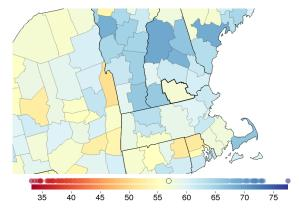
FINDINGS: RECOMMENDED PHYSICAL ACTIVITY

Sex	Hillsborough County	New Hampshire	National	National rank	% change 2001-2011
Female	55.5	57.9	52.6	655	+4.3
Male	56.9	61.0	56.3	841	-7.1

prevalence (%), age-standardized, 2011

Fig. 33: Female recommended physical activity, 2011





CITATION:

Institute for Health Metrics and Evaluation (IHME), US County Profile: Hillsborough County, New Hampshire. Seattle, WA: IHME, 2016.

Institute for Health Metrics and Evaluation 2301 Fifth Ave., Suite 600 Seattle, WA 98121 USA Telephone: +1-206-897-2800 E-mail: engage@healthdata.org www.healthdata.org

