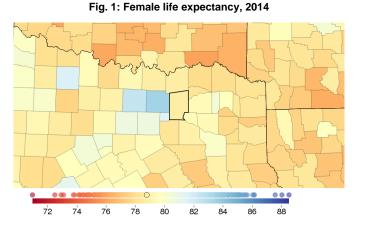
## US COUNTY PERFORMANCE

The Institute for Health Metrics and Evaluation (IHME) at the University of Washington analyzed the performance of all 3,142 US counties or county-equivalents in terms of life expectancy at birth, mortality rates for select causes, alcohol use, smoking prevalence, obesity prevalence, and recommended physical activity using novel small area estimation techniques and the most up-to-date county-level information.

Explore more results using the interactive US Health Map data visualization (http://vizhub.healthdata.org/subnational/usa).

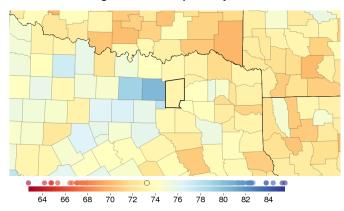
# FINDINGS: LIFE EXPECTANCY

Sex	Hunt County	Texas	National	National rank	% change 1980-2014
Female	78.8	80.8	81.5	2343	+1.1
Male	73.2	76.2	76.7	2458	+6.2



life expectancy at birth (years), 2014

Fig. 2: Male life expectancy, 2014



## FINDINGS: ALL-CAUSE MORTALITY

Sex	Hunt County	Texas	National	National rank	% change 1980-2014
Female	832.4	694.2	667.8	2437	+2.0
Male	1154.6	954.8	930.1	2373	-21.7

rate per 100,000 population, age-standardized, 2014

Fig. 3: Female all-cause mortality, 2014

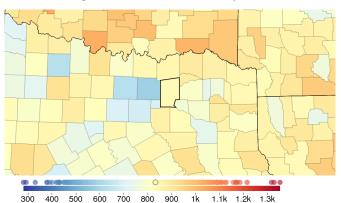
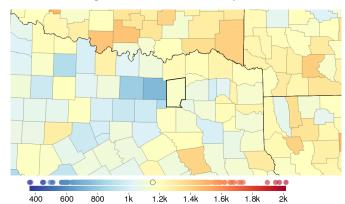


Fig. 4: Male all-cause mortality, 2014

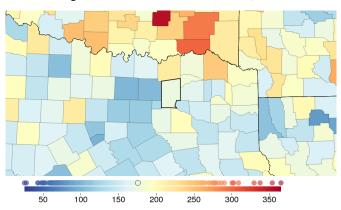


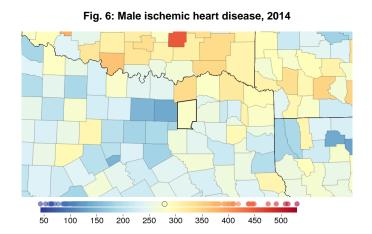
# FINDINGS: ISCHEMIC HEART DISEASE

Sex	Hunt County	Texas	National	National rank	% change 1980-2014
Female	175.4	127.2	124.9	2586	-28.0
Male	278.6	197.7	191.5	2740	-40.0

rate per 100,000 population, age-standardized, 2014

Fig. 5: Female ischemic heart disease, 2014





### FINDINGS: CEREBROVASCULAR DISEASE (STROKE)

Sex	Hunt County	Texas	National	National rank	% change 1980-2014
Female	59.5	52.0	47.4	2378	-33.7
Male	56.8	54.0	48.8	2087	-49.0

rate per 100,000 population, age-standardized, 2014

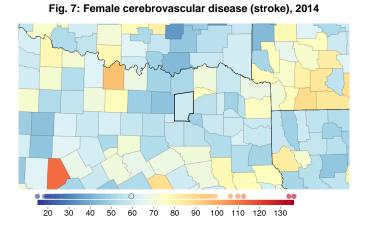
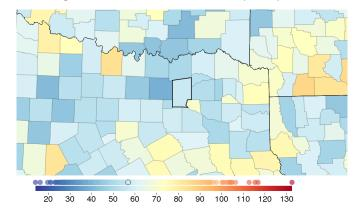


Fig. 8: Male cerebrovascular disease (stroke), 2014



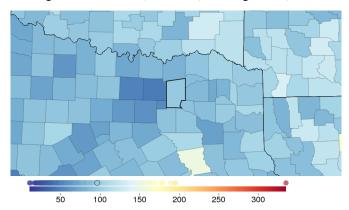
## FINDINGS: TRACHEAL, BRONCHUS, AND LUNG CANCER

Sex	Hunt County	Texas	National	National rank	% change 1980-2014
Female	56.6	38.4	43.8	2419	+70.7
Male	96.3	62.9	67.6	2336	-29.2

rate per 100,000 population, age-standardized, 2014

Fig. 9: Female tracheal, bronchus, and lung cancer, 2014

Fig. 10: Male tracheal, bronchus, and lung cancer, 2014



#### FINDINGS: BREAST CANCER

Sex	Hunt County	Texas	National	National rank	% change 1980-2014
Female	30.7	25.6	25.9	2753	-4.6
Male	0.3	0.3	0.3	2198	-11.1

rate per 100,000 population, age-standardized, 2014

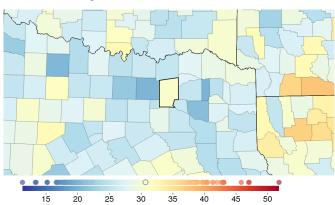
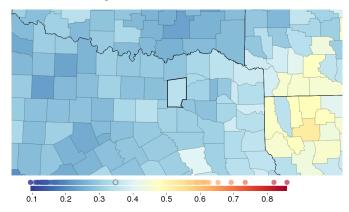


Fig. 11: Female breast cancer, 2014

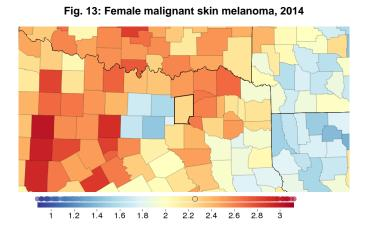


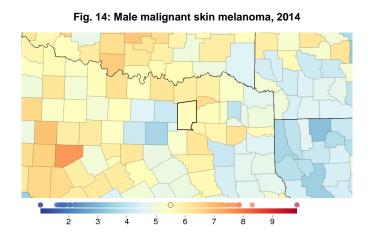


#### FINDINGS: MALIGNANT SKIN MELANOMA

Sex	Hunt County	Texas	National	National rank	% change 1980-2014
Female	2.3	1.6	1.9	2011	-5.6
Male	5.5	4.0	4.5	2283	+33.9

rate per 100,000 population, age-standardized, 2014





## FINDINGS: DIABETES, UROGENITAL, BLOOD, AND ENDOCRINE DISEASES MORTALITY

Sex	Hunt County	Texas	National	National rank	% change 1980-2014
Female	52.6	55.9	49.6	1371	+12.8
Male	68.6	66.9	63.8	1666	+22.7

rate per 100,000 population, age-standardized, 2014

Fig. 15: Female diabetes, urogenital, blood, and endocrine diseases mortality, 2014

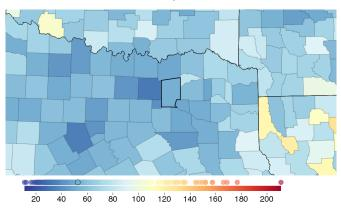
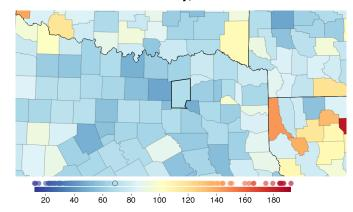


Fig. 16: Male diabetes, urogenital, blood, and endocrine diseases mortality, 2014

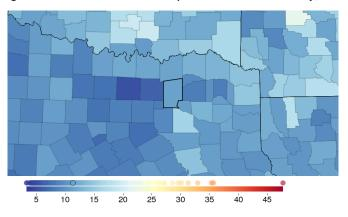


#### FINDINGS: SELF-HARM AND INTERPERSONAL VIOLENCE MORTALITY

Sex	Hunt County	Texas	National	National rank	% change 1980-2014
Female	11.3	8.4	9.0	2208	-17.8
Male	40.0	28.8	30.9	2381	-15.2

rate per 100,000 population, age-standardized, 2014

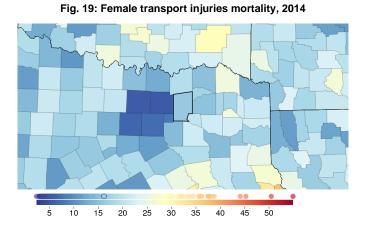
Fig. 17: Female self-harm and interpersonal violence mortality, 2014



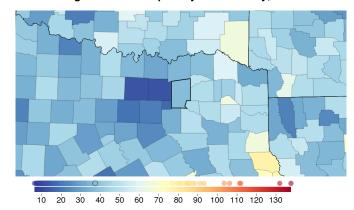
FINDINGS: TRANSPORT INJURIES MORTALITY

Sex	Hunt County	Texas	National	National rank	% change 1980-2014
Female	16.2	9.5	8.1	2139	-12.4
Male	37.5	24.3	19.8	2178	-34.1

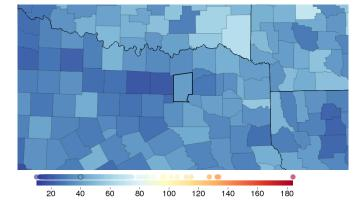
rate per 100,000 population, age-standardized, 2014











### FINDINGS: MENTAL AND SUBSTANCE USE DISORDERS MORTALITY

Sex	Hunt County	Texas	National	National rank	% change 1980-2014
Female	9.6	6.4	8.2	2073	+511.4
Male	16.1	13.9	18.7	1680	+228.4

rate per 100,000 population, age-standardized, 2014



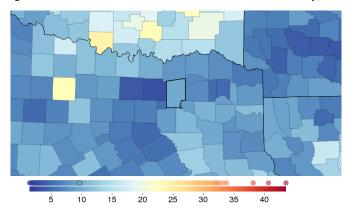
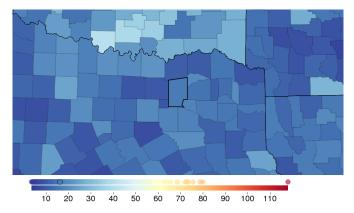


Fig. 22: Male mental and substance use disorders mortality, 2014

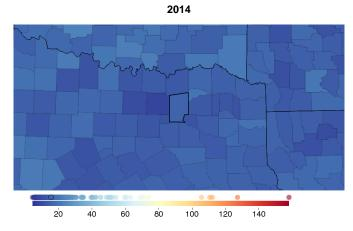


#### FINDINGS: CIRRHOSIS AND OTHER CHRONIC LIVER DISEASES MORTALITY

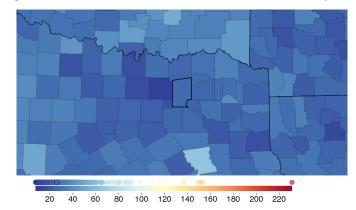
Sex	Hunt County	Texas	National	National rank	% change 1980-2014
Female	15.6	14.5	11.8	2470	+42.6
Male	26.0	27.7	22.2	2159	+12.3

rate per 100,000 population, age-standardized, 2014

Fig. 23: Female cirrhosis and other chronic liver diseases mortality,



#### Fig. 24: Male cirrhosis and other chronic liver diseases mortality, 2014

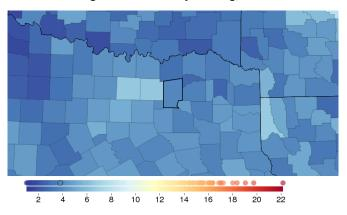


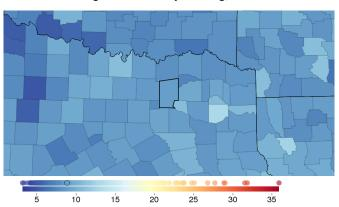
### FINDINGS: HEAVY DRINKING

Sex	Hunt County	Texas	National	National rank	% change 2005-2012
Female	3.8	5.3	6.7	879	+35.3
Male	8.9	9.5	9.9	948	+10.8

prevalence (%), age-standardized, 2012

Fig. 25: Female heavy drinking, 2012





#### FINDINGS: BINGE DRINKING

Sex	Hunt County	Texas	National	National rank	% change 2002-2012
Female	7.8	10.8	12.4	782	-9.0
Male	21.0	24.5	24.5	941	-6.7

prevalence (%), age-standardized, 2012

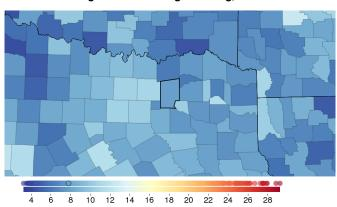


Fig. 27: Female binge drinking, 2012

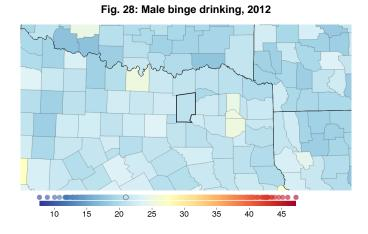


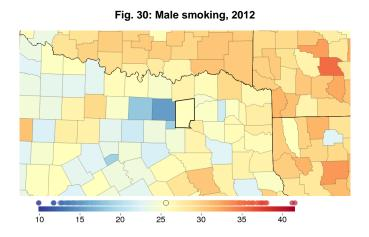
Fig. 26: Male heavy drinking, 2012

## FINDINGS: SMOKING

Sex	Hunt County	Texas	National	National rank	% change 1996-2012
Female	21.5	15.1	17.9	1468	-7.9
Male	25.6	22.1	22.2	1629	-8.1

prevalence (%), age-standardized, 2012

Fig. 29: Female smoking, 2012



#### FINDINGS: OBESITY

Sex	Hunt County	Texas	National	National rank	% change 2001-2011
Female	41.3	38.9	36.1	2201	+31.1
Male	38.4	36.0	33.8	2006	+33.0

prevalence (%), age-standardized, 2011

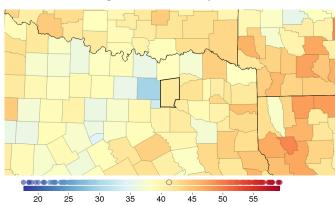
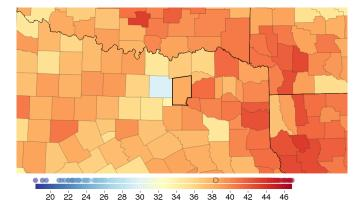


Fig. 31: Female obesity, 2011

Fig. 32: Male obesity, 2011



#### FINDINGS: RECOMMENDED PHYSICAL ACTIVITY

Sex	Hunt County	Texas	National	National rank	% change 2001-2011
Female	45.6	49.5	52.6	2255	+6.5
Male	53.0	54.1	56.3	1670	+0.6

prevalence (%), age-standardized, 2011

Fig. 33: Female recommended physical activity, 2011

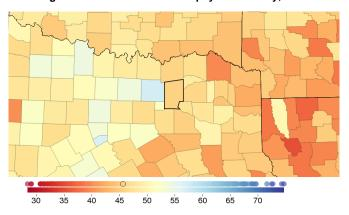
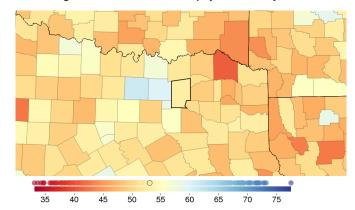


Fig. 34: Male recommended physical activity, 2011



#### **CITATION:**

Institute for Health Metrics and Evaluation (IHME), US County Profile: Hunt County, Texas. Seattle, WA: IHME, 2016.

Institute for Health Metrics and Evaluation 2301 Fifth Ave., Suite 600 Seattle, WA 98121 USA Telephone: +1-206-897-2800 E-mail: engage@healthdata.org www.healthdata.org

