COUNTY PROFILE: Iberia Parish, Louisiana

US COUNTY PERFORMANCE

The Institute for Health Metrics and Evaluation (IHME) at the University of Washington analyzed the performance of all 3,142 US counties or county-equivalents in terms of life expectancy at birth, mortality rates for select causes, alcohol use, smoking prevalence, obesity prevalence, and recommended physical activity using novel small area estimation techniques and the most up-to-date county-level information.

Explore more results using the interactive US Health Map data visualization (http://vizhub.healthdata.org/subnational/usa).

FINDINGS: LIFE EXPECTANCY

% change 1980-2014	National rank	National	Louisiana	Iberia Parish	Sex
+2.1	2738	81.5	78.6	77.7	Female
+6.8	2483	76.7	73.1	73.1	Male

life expectancy at birth (years), 2014

Fig. 1: Female life expectancy, 2014

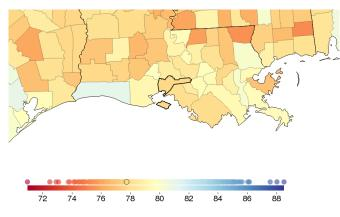
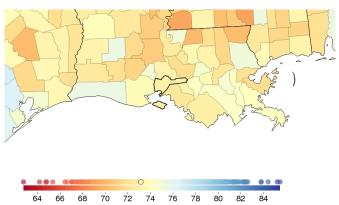


Fig. 2: Male life expectancy, 2014



FINDINGS: ALL-CAUSE MORTALITY

Sex	Iberia Parish	Louisiana	National	National rank	% change 1980-2014
Female	889.6	817.9	667.8	2771	-4.1
Male	1188.1	1161.0	930.1	2488	-22.9

rate per 100,000 population, age-standardized, 2014

Fig. 3: Female all-cause mortality, 2014

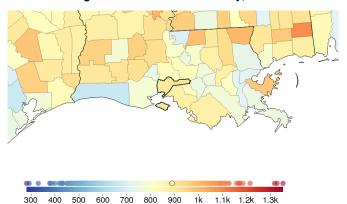
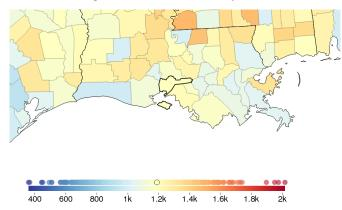


Fig. 4: Male all-cause mortality, 2014



FINDINGS: ISCHEMIC HEART DISEASE

% change 1980-2014	National rank	National	Louisiana	Iberia Parish	Sex
-26.7	2707	124.9	149.8	182.9	Female
-41.3	2512	191.5	234.0	257.5	Male

rate per 100,000 population, age-standardized, 2014

Fig. 5: Female ischemic heart disease, 2014

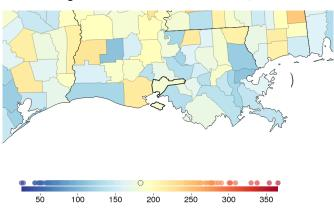
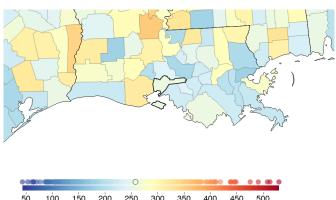


Fig. 6: Male ischemic heart disease, 2014



FINDINGS: CEREBROVASCULAR DISEASE (STROKE)

% change 1980-2014	National rank	National	Louisiana	Iberia Parish	Sex
-49.7	2147	47.4	53.5	56.8	Female
-55.8	2175	48.8	56.9	57.6	Male

rate per 100,000 population, age-standardized, 2014

Fig. 7: Female cerebrovascular disease (stroke), 2014

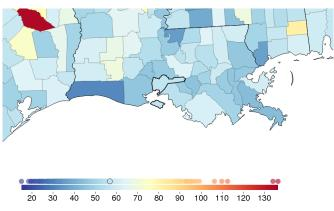
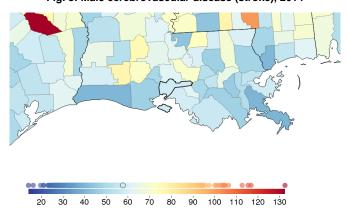


Fig. 8: Male cerebrovascular disease (stroke), 2014



FINDINGS: TRACHEAL, BRONCHUS, AND LUNG CANCER

% change 1980-2014	National rank	National	Louisiana	Iberia Parish	Sex
+47.2	2866	43.8	50.3	64.4	Female
-36.6	2308	67.6	89.7	95.5	Male

rate per 100,000 population, age-standardized, 2014

Fig. 9: Female tracheal, bronchus, and lung cancer, 2014

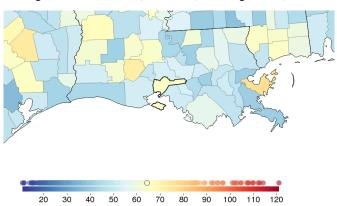
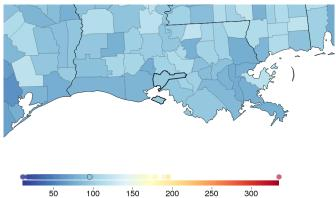


Fig. 10: Male tracheal, bronchus, and lung cancer, 2014



FINDINGS: BREAST CANCER

% change 1980-2014	National rank	National	Louisiana	Iberia Parish	Sex
-3.5	2990	25.9	31.7	33.4	Female
-4.9	2968	0.3	0.5	0.5	Male

rate per 100,000 population, age-standardized, 2014

Fig. 11: Female breast cancer, 2014

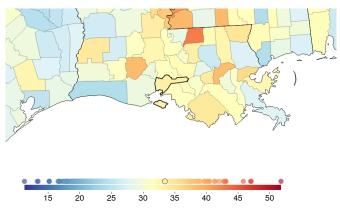
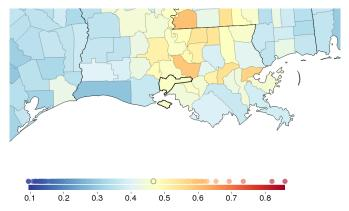


Fig. 12: Male breast cancer, 2014

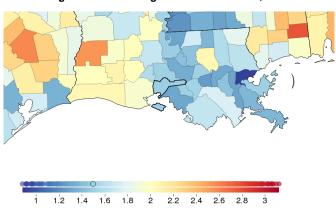


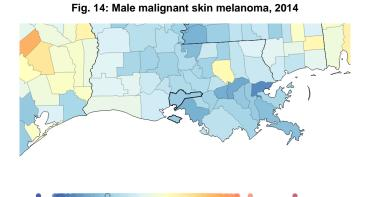
FINDINGS: MALIGNANT SKIN MELANOMA

% change 1980-2014	National rank	National	Louisiana	Iberia Parish	Sex
-21.3	191	1.9	1.5	1.5	Female
+16.8	242	4.5	3.7	3.4	Male

rate per 100,000 population, age-standardized, 2014

Fig. 13: Female malignant skin melanoma, 2014





FINDINGS: DIABETES, UROGENITAL, BLOOD, AND ENDOCRINE DISEASES MORTALITY

% change 1980-2014	National rank	National	Louisiana	Iberia Parish	Sex
+38.9	2847	49.6	73.7	79.8	Female
+23.1	2391	63.8	88.9	80.9	Male

rate per 100,000 population, age-standardized, 2014

Fig. 15: Female diabetes, urogenital, blood, and endocrine diseases mortality, 2014

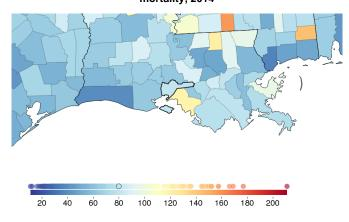
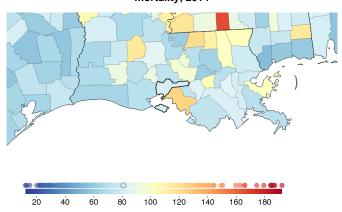


Fig. 16: Male diabetes, urogenital, blood, and endocrine diseases mortality, 2014



FINDINGS: SELF-HARM AND INTERPERSONAL VIOLENCE MORTALITY

Sex	Iberia Parish	Louisiana	National	National rank	% change 1980-2014
Female	11.4	11.8	9.0	2231	-10.2
Male	35.3	44.0	30.9	1903	-7.4

rate per 100,000 population, age-standardized, 2014

Fig. 17: Female self-harm and interpersonal violence mortality, 2014

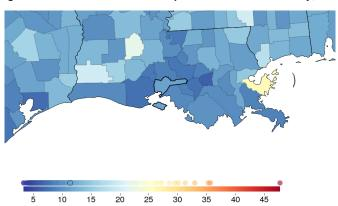


Fig. 18: Male self-harm and interpersonal violence mortality, 2014

FINDINGS: TRANSPORT INJURIES MORTALITY

% change 1980-2014	National rank	National	Louisiana	Iberia Parish	Sex
-16.7	1654	8.1	12.7	13.8	Female
-27.6	2577	19.8	32.0	43.6	Male

rate per 100,000 population, age-standardized, 2014

Fig. 19: Female transport injuries mortality, 2014

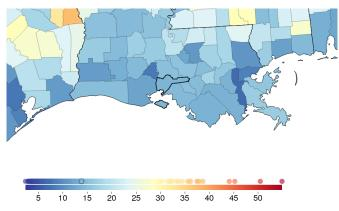
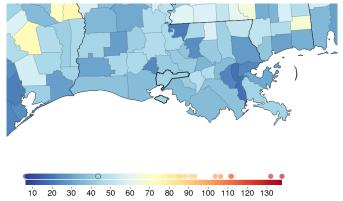


Fig. 20: Male transport injuries mortality, 2014



FINDINGS: MENTAL AND SUBSTANCE USE DISORDERS MORTALITY

% change 1980-2014	National rank	National	Louisiana	Iberia Parish	Sex
+648.2	1667	8.2	9.6	8.2	Female
+532.6	2282	18.7	21.6	20.8	Male

rate per 100,000 population, age-standardized, 2014

Fig. 21: Female mental and substance use disorders mortality, 2014

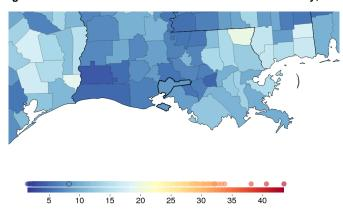
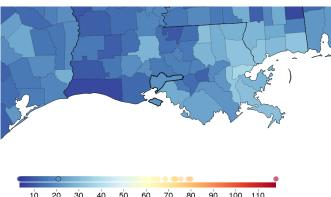


Fig. 22: Male mental and substance use disorders mortality, 2014



FINDINGS: CIRRHOSIS AND OTHER CHRONIC LIVER DISEASES MORTALITY

% change 1980-2014	National rank	National	Louisiana	Iberia Parish	Sex
+21.5	1473	11.8	12.9	12.1	Female
+4.1	1465	22.2	26.0	21.7	Male

rate per 100,000 population, age-standardized, 2014

Fig. 23: Female cirrhosis and other chronic liver diseases mortality,

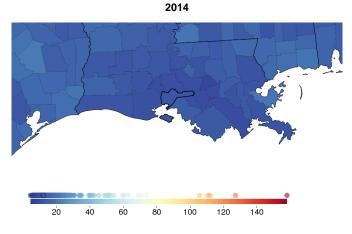
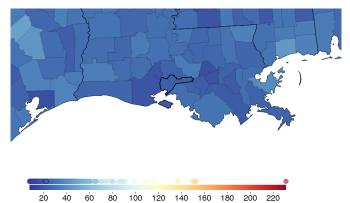


Fig. 24: Male cirrhosis and other chronic liver diseases mortality, 2014

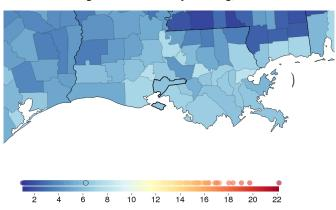


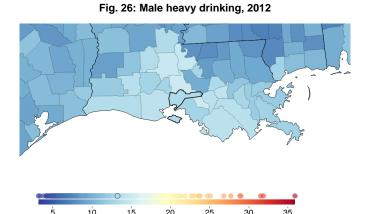
FINDINGS: HEAVY DRINKING

Sex	Iberia Parish	Louisiana	National	National rank	% change 2005-2012
Female	6.2	6.1	6.7	1995	+60.2
Male	13.2	10.9	9.9	2637	+34.1

prevalence (%), age-standardized, 2012

Fig. 25: Female heavy drinking, 2012



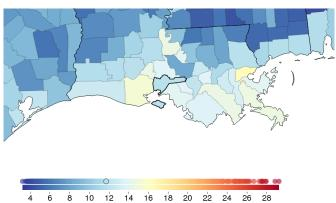


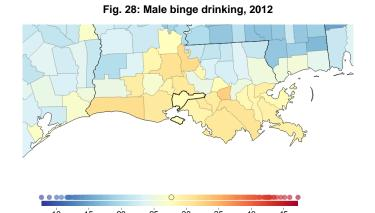
FINDINGS: BINGE DRINKING

% change 2002-2012	National rank	National	Louisiana	Iberia Parish	Sex
+10.3	1787	12.4	11.3	11.7	Female
+7.0	2196	24.5	25.4	27.7	Male

prevalence (%), age-standardized, 2012

Fig. 27: Female binge drinking, 2012



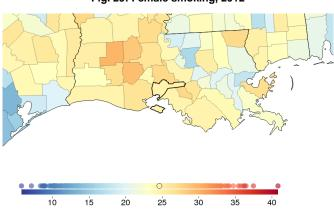


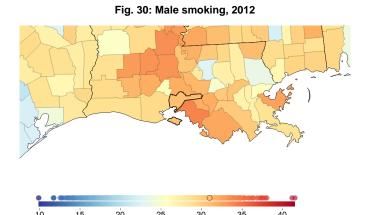
FINDINGS: SMOKING

Sex	Iberia Parish	Louisiana	National	National rank	% change 1996-2012
Female	24.6	22.1	17.9	2382	-9.3
Male	31.0	27.9	22.2	2837	-8.1

prevalence (%), age-standardized, 2012

Fig. 29: Female smoking, 2012



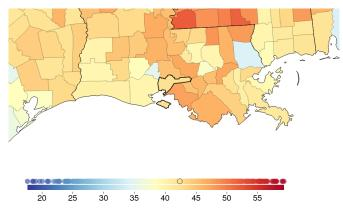


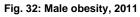
FINDINGS: OBESITY

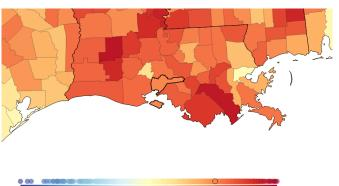
% change 2001-2011	National rank	National	Louisiana	Iberia Parish	Sex
+24.7	2422	36.1	41.7	42.3	Female
+28.1	2570	33.8	39.4	40.0	Male

prevalence (%), age-standardized, 2011

Fig. 31: Female obesity, 2011







FINDINGS: RECOMMENDED PHYSICAL ACTIVITY

Sex	Iberia Parish	Louisiana	National	National rank	% change 2001-2011
Female	41.0	42.8	52.6	2736	+17.9
Male	44.9	49.8	56.3	2841	-6.3

prevalence (%), age-standardized, 2011

Fig. 33: Female recommended physical activity, 2011

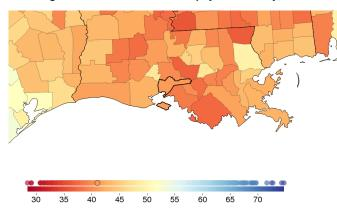


Fig. 34: Male recommended physical activity, 2011

CITATION:

Institute for Health Metrics and Evaluation (IHME), US County Profile: Iberia Parish, Louisiana. Seattle, WA: IHME, 2016.

Institute for Health Metrics and Evaluation 2301 Fifth Ave., Suite 600 Seattle, WA 98121 USA

Telephone: +1-206-897-2800 E-mail: engage@healthdata.org

www.healthdata.org

