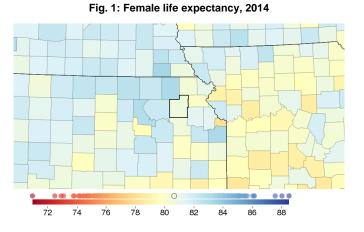
US COUNTY PERFORMANCE

The Institute for Health Metrics and Evaluation (IHME) at the University of Washington analyzed the performance of all 3,142 US counties or county-equivalents in terms of life expectancy at birth, mortality rates for select causes, alcohol use, smoking prevalence, obesity prevalence, and recommended physical activity using novel small area estimation techniques and the most up-to-date county-level information.

Explore more results using the interactive US Health Map data visualization (http://vizhub.healthdata.org/subnational/usa).

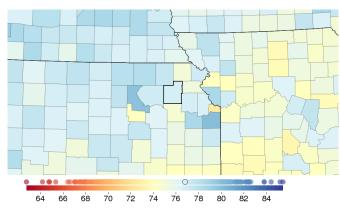
FINDINGS: LIFE EXPECTANCY

Sex	Jackson County	Kansas	National	National rank	% change 1980-2014
Female	80.7	81.0	81.5	1400	+2.0
Male	76.8	76.5	76.7	1015	+8.3



life expectancy at birth (years), 2014

Fig. 2: Male life expectancy, 2014



FINDINGS: ALL-CAUSE MORTALITY

Sex	Jackson County	Kansas	National	National rank	% change 1980-2014
Female	719.9	695.4	667.8	1480	-5.2
Male	955.1	963.7	930.1	1165	-32.0

rate per 100,000 population, age-standardized, 2014

Fig. 3: Female all-cause mortality, 2014

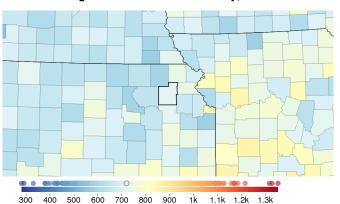
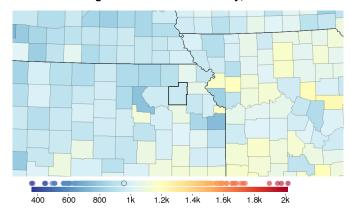


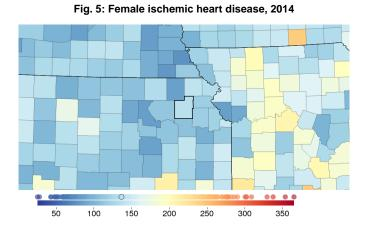
Fig. 4: Male all-cause mortality, 2014



FINDINGS: ISCHEMIC HEART DISEASE

Sex	Jackson County	Kansas	National	National rank	% change 1980-2014
Female	136.5	123.8	124.9	1672	-43.0
Male	204.9	194.9	191.5	1525	-58.9

rate per 100,000 population, age-standardized, 2014



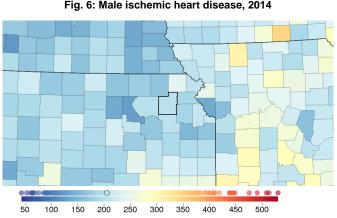


Fig. 6: Male ischemic heart disease, 2014

FINDINGS: CEREBROVASCULAR DISEASE (STROKE)

Sex	Jackson County	Kansas	National	National rank	% change 1980-2014
Female	61.6	56.1	47.4	2532	-28.0
Male	67.7	54.1	48.8	2781	-41.9

rate per 100,000 population, age-standardized, 2014

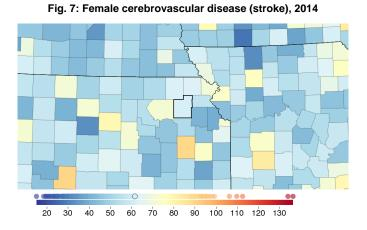
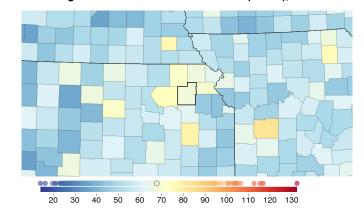


Fig. 8: Male cerebrovascular disease (stroke), 2014



FINDINGS: TRACHEAL, BRONCHUS, AND LUNG CANCER

Sex	Jackson County	Kansas	National	National rank	% change 1980-2014
Female	52.1	46.5	43.8	2059	+108.3
Male	70.9	72.4	67.6	1264	-28.8

rate per 100,000 population, age-standardized, 2014

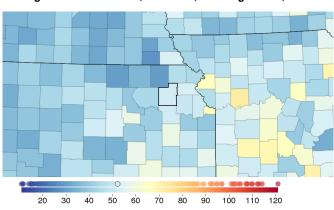


Fig. 9: Female tracheal, bronchus, and lung cancer, 2014

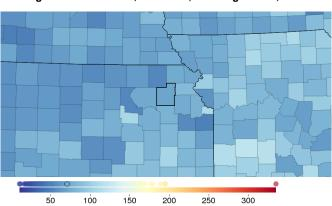


Fig. 10: Male tracheal, bronchus, and lung cancer, 2014

FINDINGS: BREAST CANCER

Sex	Jackson County	Kansas	National	National rank	% change 1980-2014
Female	27.1	25.5	25.9	1992	-13.6
Male	0.2	0.3	0.3	237	-18.5

rate per 100,000 population, age-standardized, 2014

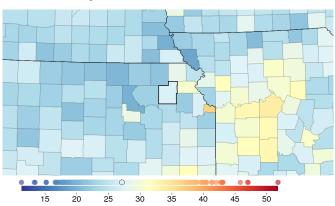


Fig. 11: Female breast cancer, 2014

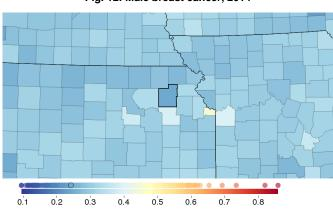


Fig. 12: Male breast cancer, 2014

FINDINGS: MALIGNANT SKIN MELANOMA

Sex	Jackson County	Kansas	National	National rank	% change 1980-2014
Female	2.5	2.2	1.9	2617	+29.8
Male	4.3	5.0	4.5	919	+32.3

rate per 100,000 population, age-standardized, 2014

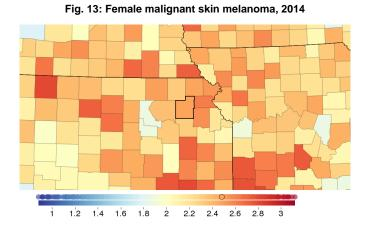
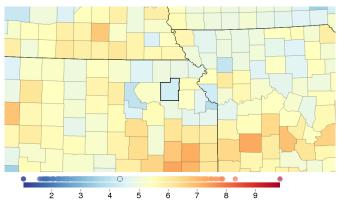


Fig. 14: Male malignant skin melanoma, 2014



FINDINGS: DIABETES, UROGENITAL, BLOOD, AND ENDOCRINE DISEASES MORTALITY

Sex	Jackson County	Kansas	National	National rank	% change 1980-2014
Female	45.1	50.6	49.6	758	+37.1
Male	56.3	63.6	63.8	745	+17.2

rate per 100,000 population, age-standardized, 2014

Fig. 15: Female diabetes, urogenital, blood, and endocrine diseases mortality, 2014

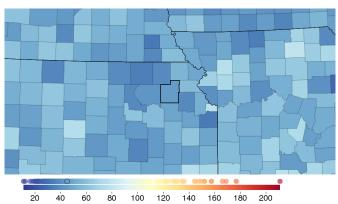
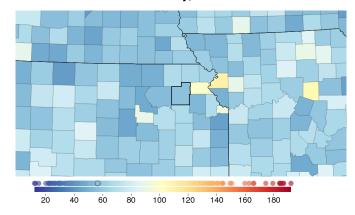


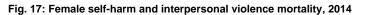
Fig. 16: Male diabetes, urogenital, blood, and endocrine diseases mortality, 2014

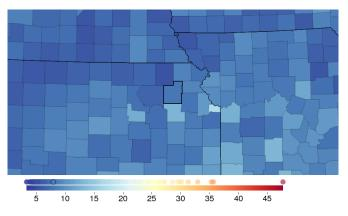


FINDINGS: SELF-HARM AND INTERPERSONAL VIOLENCE MORTALITY

Sex	Jackson County	Kansas	National	National rank	% change 1980-2014
Female	7.9	9.6	9.0	869	+11.9
Male	29.5	32.3	30.9	1158	+6.2

rate per 100,000 population, age-standardized, 2014





FINDINGS: TRANSPORT INJURIES MORTALITY

Sex	Jackson County	Kansas	National	National rank	% change 1980-2014
Female	15.8	10.3	8.1	2069	-18.9
Male	38.9	23.1	19.8	2286	-35.1

rate per 100,000 population, age-standardized, 2014

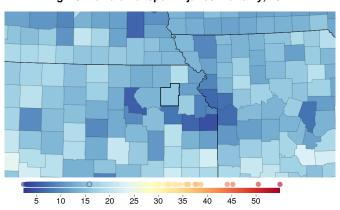


Fig. 19: Female transport injuries mortality, 2014

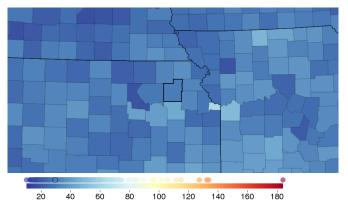
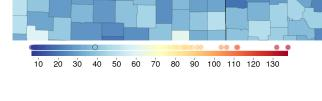


Fig. 18: Male self-harm and interpersonal violence mortality, 2014





FINDINGS: MENTAL AND SUBSTANCE USE DISORDERS MORTALITY

Sex	Jackson County	Kansas	National	National rank	% change 1980-2014
Female	4.5	7.9	8.2	412	+321.1
Male	7.4	15.1	18.7	201	+138.7

rate per 100,000 population, age-standardized, 2014



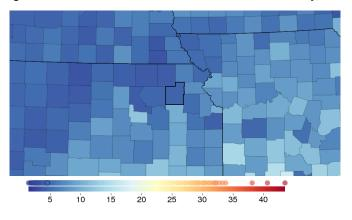
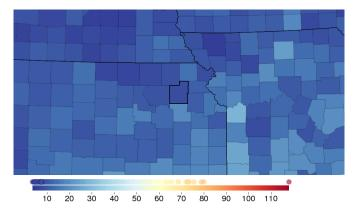


Fig. 22: Male mental and substance use disorders mortality, 2014



FINDINGS: CIRRHOSIS AND OTHER CHRONIC LIVER DISEASES MORTALITY

Sex	Jackson County	Kansas	National	National rank	% change 1980-2014
Female	13.2	12.1	11.8	1847	+31.0
Male	20.1	21.9	22.2	1200	+5.7

rate per 100,000 population, age-standardized, 2014

Fig. 23: Female cirrhosis and other chronic liver diseases mortality,

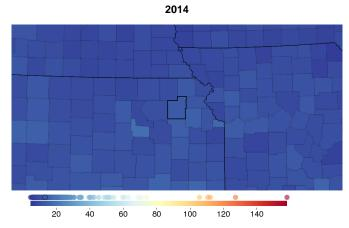
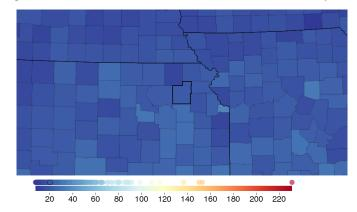


Fig. 24: Male cirrhosis and other chronic liver diseases mortality, 2014

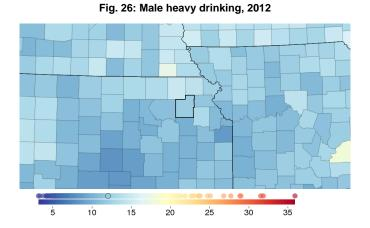


FINDINGS: HEAVY DRINKING

Sex	Jackson County	Kansas	National	National rank	% change 2005-2012
Female	4.6	5.5	6.7	1271	+53.9
Male	12.0	9.8	9.9	2267	+39.1

Fig. 25: Female heavy drinking, 2012

prevalence (%), age-standardized, 2012



FINDINGS: BINGE DRINKING

Sex	Jackson County	Kansas	National	National rank	% change 2002-2012
Female	10.8	11.8	12.4	1535	+7.9
Male	27.6	24.6	24.5	2170	+10.3

prevalence (%), age-standardized, 2012

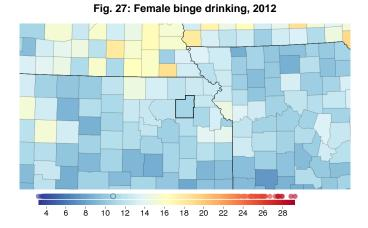
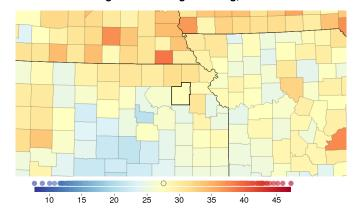


Fig. 28: Male binge drinking, 2012



FINDINGS: SMOKING

Sex	Jackson County	Kansas	National	National rank	% change 1996-2012
Female	23.4	19.3	17.9	2051	+2.3
Male	23.4	22.9	22.2	977	-18.2

Fig. 29: Female smoking, 2012 10 15 20 25 зо 35 40

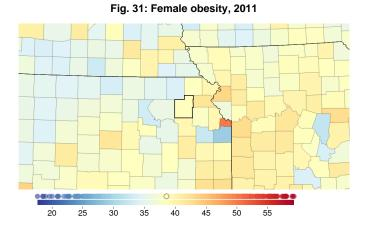
prevalence (%), age-standardized, 2012

Fig. 30: Male smoking, 2012 0 10 15 20 25 30 35 40

FINDINGS: OBESITY

Sex	Jackson County	Kansas	National	National rank	% change 2001-2011
Female	38.6	37.3	36.1	1572	+22.3
Male	36.2	35.8	33.8	1055	+26.5

prevalence (%), age-standardized, 2011



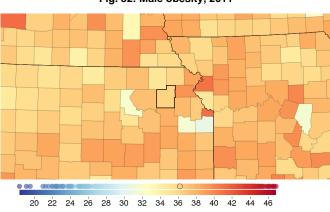
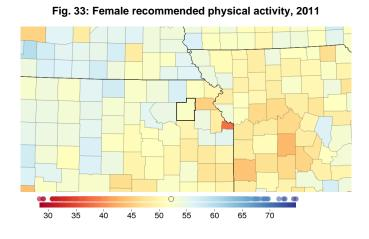


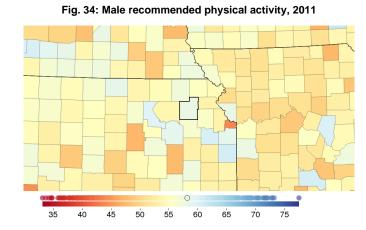
Fig. 32: Male obesity, 2011

FINDINGS: RECOMMENDED PHYSICAL ACTIVITY

Sex	Jackson County	Kansas	National	National rank	% change 2001-2011
Female	52.2	50.5	52.6	1252	+14.6
Male	58.2	53.5	56.3	619	+12.6

prevalence (%), age-standardized, 2011





CITATION:

Institute for Health Metrics and Evaluation (IHME), US County Profile: Jackson County, Kansas. Seattle, WA: IHME, 2016.

Institute for Health Metrics and Evaluation 2301 Fifth Ave., Suite 600 Seattle, WA 98121 USA Telephone: +1-206-897-2800 E-mail: engage@healthdata.org www.healthdata.org

