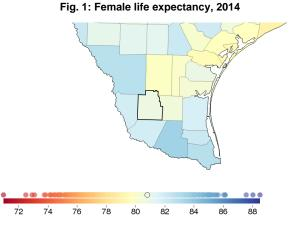
### US COUNTY PERFORMANCE

The Institute for Health Metrics and Evaluation (IHME) at the University of Washington analyzed the performance of all 3,142 US counties or county-equivalents in terms of life expectancy at birth, mortality rates for select causes, alcohol use, smoking prevalence, obesity prevalence, and recommended physical activity using novel small area estimation techniques and the most up-to-date county-level information.

Explore more results using the interactive US Health Map data visualization (http://vizhub.healthdata.org/subnational/usa).

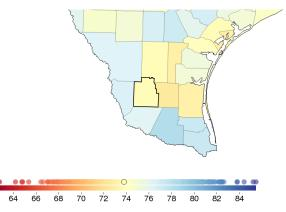
### FINDINGS: LIFE EXPECTANCY

Sex	Jim Hogg County	Texas	National	National rank	% change 1980-2014
Female	80.8	80.8	81.5	1306	+2.1
Male	73.8	76.2	76.7	2290	+3.9



life expectancy at birth (years), 2014

Fig. 2: Male life expectancy, 2014



## FINDINGS: ALL-CAUSE MORTALITY

Sex	Jim Hogg County	Texas	National	National rank	% change 1980-2014
Female	724.3	694.2	667.8	1523	-5.0
Male	1200.4	954.8	930.1	2538	-10.8

rate per 100,000 population, age-standardized, 2014

Fig. 3: Female all-cause mortality, 2014

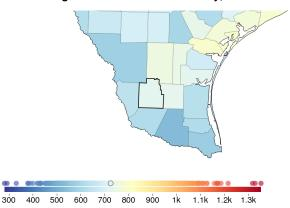
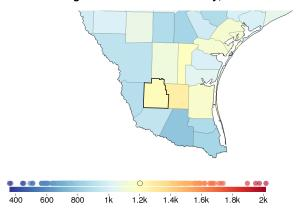


Fig. 4: Male all-cause mortality, 2014



### FINDINGS: ISCHEMIC HEART DISEASE

Sex	Jim Hogg County	Texas	National	National rank	% change 1980-2014
Female	161.0	127.2	124.9	2322	-37.1
Male	309.1	197.7	191.5	2954	-34.7

rate per 100,000 population, age-standardized, 2014

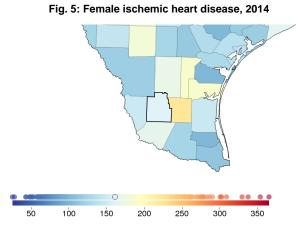
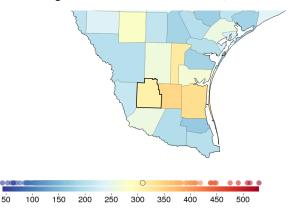


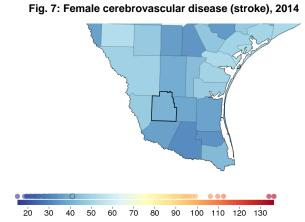
Fig. 6: Male ischemic heart disease, 2014



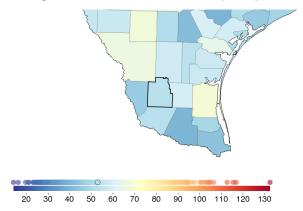
### FINDINGS: CEREBROVASCULAR DISEASE (STROKE)

Sex	Jim Hogg County	Texas	National	National rank	% change 1980-2014
Female	41.0	52.0	47.4	442	-39.5
Male	52.9	54.0	48.8	1680	-34.5

rate per 100,000 population, age-standardized, 2014



### Fig. 8: Male cerebrovascular disease (stroke), 2014



## FINDINGS: TRACHEAL, BRONCHUS, AND LUNG CANCER

Sex	Jim Hogg County	Texas	National	National rank	% change 1980-2014
Female	21.3	38.4	43.8	45	-11.6
Male	62.9	62.9	67.6	885	-25.4

rate per 100,000 population, age-standardized, 2014

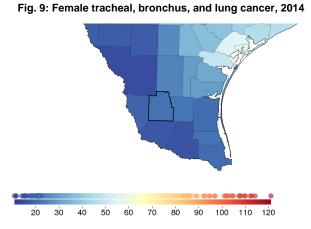
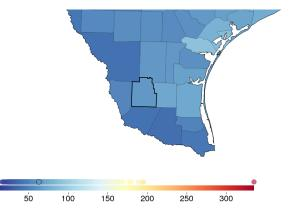


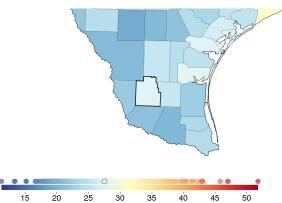
Fig. 10: Male tracheal, bronchus, and lung cancer, 2014



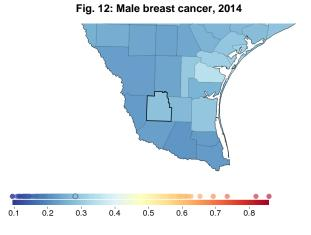
### FINDINGS: BREAST CANCER

Sex	Jim Hogg County	Texas	National	National rank	% change 1980-2014
Female	27.5	25.6	25.9	2119	+9.6
Male	0.3	0.3	0.3	882	+2.4

rate per 100,000 population, age-standardized, 2014



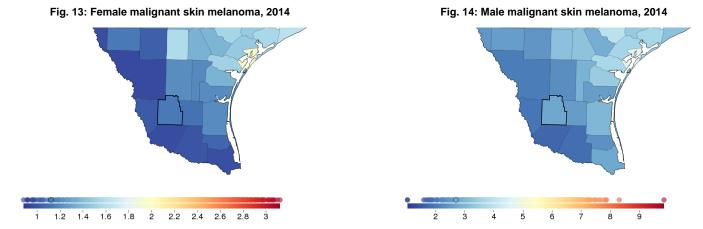
### Fig. 11: Female breast cancer, 2014



## FINDINGS: MALIGNANT SKIN MELANOMA

Sex	Jim Hogg County	Texas	National	National rank	% change 1980-2014
Female	1.1	1.6	1.9	26	-18.9
Male	2.7	4.0	4.5	63	+19.4

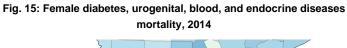
rate per 100,000 population, age-standardized, 2014



## FINDINGS: DIABETES, UROGENITAL, BLOOD, AND ENDOCRINE DISEASES MORTALITY

Sex	Jim Hogg County	Texas	National	National rank	% change 1980-2014
Female	57.6	55.9	49.6	1758	+2.5
Male	74.6	66.9	63.8	2044	+23.6

rate per 100,000 population, age-standardized, 2014



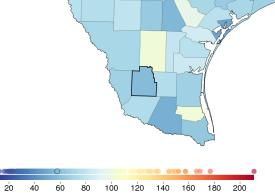
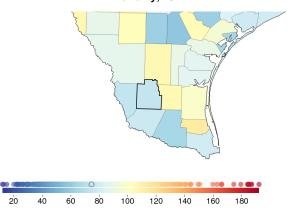


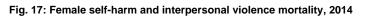
Fig. 16: Male diabetes, urogenital, blood, and endocrine diseases mortality, 2014



### FINDINGS: SELF-HARM AND INTERPERSONAL VIOLENCE MORTALITY

Sex	Jim Hogg County	Texas	National	National rank	% change 1980-2014
Female	5.7	8.4	9.0	149	-5.9
Male	29.9	28.8	30.9	1213	-28.8

rate per 100,000 population, age-standardized, 2014



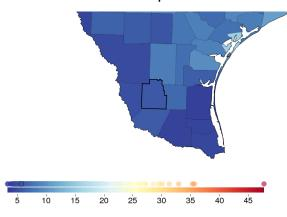
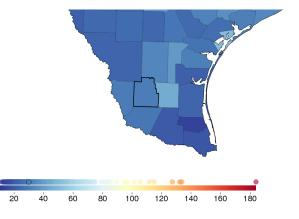


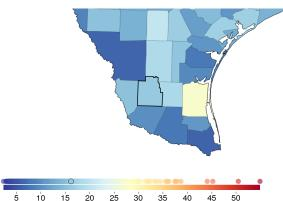
Fig. 18: Male self-harm and interpersonal violence mortality, 2014



# FINDINGS: TRANSPORT INJURIES MORTALITY

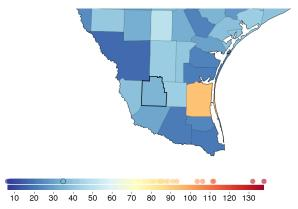
Sex	Jim Hogg County	Texas	National	National rank	% change 1980-2014
Female	16.2	9.5	8.1	2140	-11.0
Male	34.9	24.3	19.8	1963	-37.1

rate per 100,000 population, age-standardized, 2014



### Fig. 19: Female transport injuries mortality, 2014

### Fig. 20: Male transport injuries mortality, 2014



### FINDINGS: MENTAL AND SUBSTANCE USE DISORDERS MORTALITY

Sex	Jim Hogg County	Texas	National	National rank	% change 1980-2014
Female	2.7	6.4	8.2	38	+305.7
Male	7.8	13.9	18.7	251	+160.3

rate per 100,000 population, age-standardized, 2014

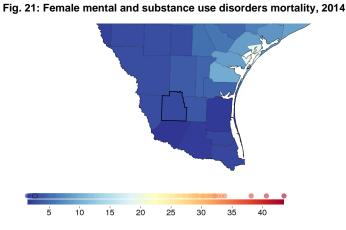
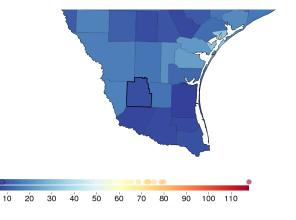


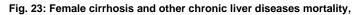
Fig. 22: Male mental and substance use disorders mortality, 2014

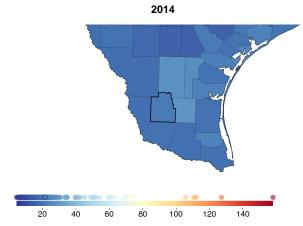


### FINDINGS: CIRRHOSIS AND OTHER CHRONIC LIVER DISEASES MORTALITY

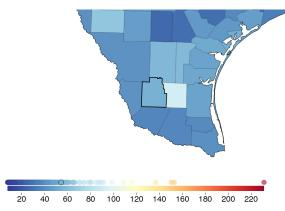
Sex	Jim Hogg County	Texas	National	National rank	% change 1980-2014
Female	21.5	14.5	11.8	3021	+47.1
Male	54.2	27.7	22.2	3104	+51.3

rate per 100,000 population, age-standardized, 2014





#### Fig. 24: Male cirrhosis and other chronic liver diseases mortality, 2014



### FINDINGS: HEAVY DRINKING

Sex	Jim Hogg County	Texas	National	National rank	% change 2005-2012
Female	3.7	5.3	6.7	842	+53.3
Male	12.3	9.5	9.9	2333	+4.9

prevalence (%), age-standardized, 2012

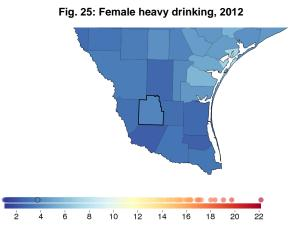
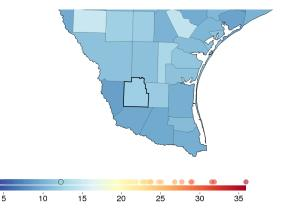


Fig. 26: Male heavy drinking, 2012



### FINDINGS: BINGE DRINKING

Sex	Jim Hogg County	Texas	National	National rank	% change 2002-2012
Female	13.3	10.8	12.4	2146	+30.0
Male	34.8	24.5	24.5	2934	-3.6

prevalence (%), age-standardized, 2012

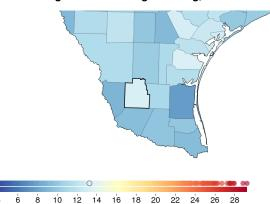
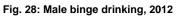
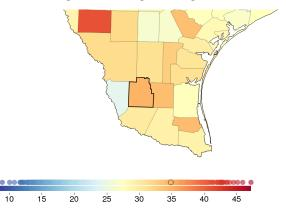


Fig. 27: Female binge drinking, 2012





### FINDINGS: SMOKING

Sex	Jim Hogg County	Texas	National	National rank	% change 1996-2012
Female	12.0	15.1	17.9	59	-24.4
Male	23.2	22.1	22.2	897	-19.7

prevalence (%), age-standardized, 2012

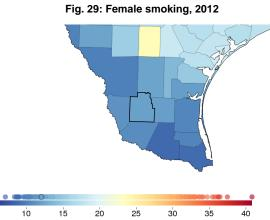


Fig. 30: Male smoking, 2012

30

35

4<sup>'</sup>0



FINDINGS: OBESITY

Sex	Jim Hogg County	Texas	National	National rank	% change 2001-2011
Female	46.7	38.9	36.1	2879	+23.3
Male	41.6	36.0	33.8	2905	+48.7

prevalence (%), age-standardized, 2011

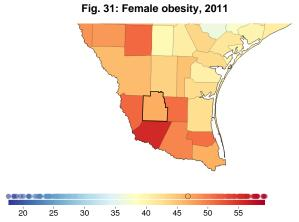


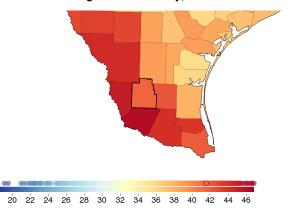
Fig. 32: Male obesity, 2011

15

10

20

25



### FINDINGS: RECOMMENDED PHYSICAL ACTIVITY

Sex	Jim Hogg County	Texas	National	National rank	% change 2001-2011
Female	44.4	49.5	52.6	2398	+12.6
Male	49.6	54.1	56.3	2277	+2.1

prevalence (%), age-standardized, 2011

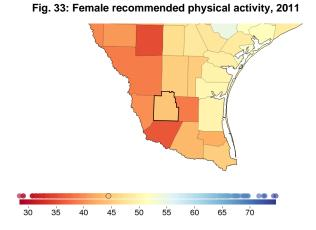
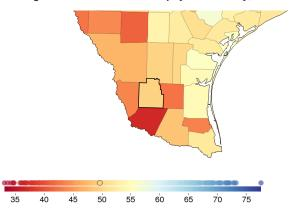


Fig. 34: Male recommended physical activity, 2011



### **CITATION:**

Institute for Health Metrics and Evaluation (IHME), US County Profile: Jim Hogg County, Texas. Seattle, WA: IHME, 2016.

Institute for Health Metrics and Evaluation 2301 Fifth Ave., Suite 600 Seattle, WA 98121 USA Telephone: +1-206-897-2800 E-mail: engage@healthdata.org www.healthdata.org

