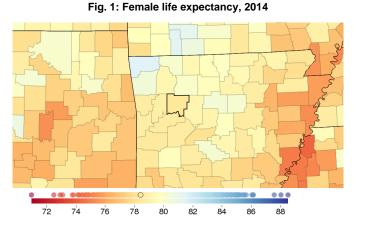
US COUNTY PERFORMANCE

The Institute for Health Metrics and Evaluation (IHME) at the University of Washington analyzed the performance of all 3,142 US counties or county-equivalents in terms of life expectancy at birth, mortality rates for select causes, alcohol use, smoking prevalence, obesity prevalence, and recommended physical activity using novel small area estimation techniques and the most up-to-date county-level information.

Explore more results using the interactive US Health Map data visualization (http://vizhub.healthdata.org/subnational/usa).

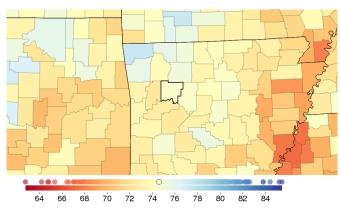
FINDINGS: LIFE EXPECTANCY

Sex	Johnson County	Arkansas	National	National rank	% change 1980-2014
Female	78.4	78.9	81.5	2481	+0.0
Male	74.6	73.5	76.7	2036	+7.0



life expectancy at birth (years), 2014

Fig. 2: Male life expectancy, 2014



FINDINGS: ALL-CAUSE MORTALITY

Sex	Johnson County	Arkansas	National	National rank	% change 1980-2014
Female	846.1	811.6	667.8	2511	+10.4
Male	1077.2	1150.3	930.1	1994	-25.6

rate per 100,000 population, age-standardized, 2014

Fig. 3: Female all-cause mortality, 2014

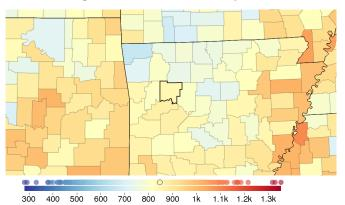
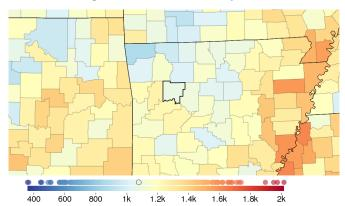


Fig. 4: Male all-cause mortality, 2014



FINDINGS: ISCHEMIC HEART DISEASE

Sex	Johnson County	Arkansas	National	National rank	% change 1980-2014
Female	166.9	163.2	124.9	2429	-27.1
Male	231.1	252.2	191.5	2077	-53.9

rate per 100,000 population, age-standardized, 2014

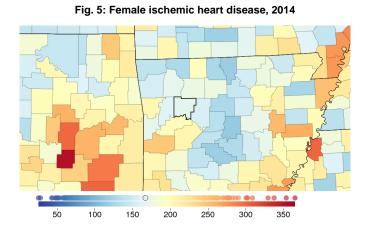
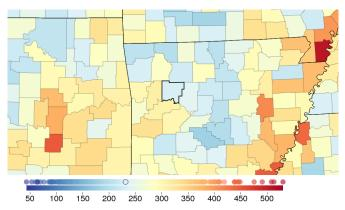


Fig. 6: Male ischemic heart disease, 2014



FINDINGS: CEREBROVASCULAR DISEASE (STROKE)

Sex	Johnson County	Arkansas	National	National rank	% change 1980-2014
Female	59.6	62.0	47.4	2392	-9.4
Male	59.1	62.4	48.8	2307	-36.4

rate per 100,000 population, age-standardized, 2014

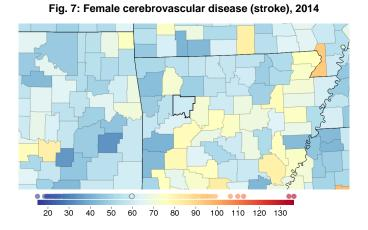
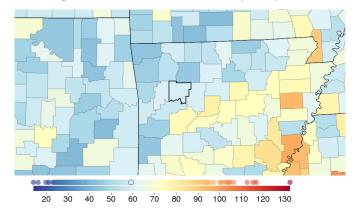


Fig. 8: Male cerebrovascular disease (stroke), 2014



FINDINGS: TRACHEAL, BRONCHUS, AND LUNG CANCER

Sex	Johnson County	Arkansas	National	National rank	% change 1980-2014
Female	60.8	53.2	43.8	2703	+85.7
Male	93.3	97.4	67.6	2238	-29.8

rate per 100,000 population, age-standardized, 2014

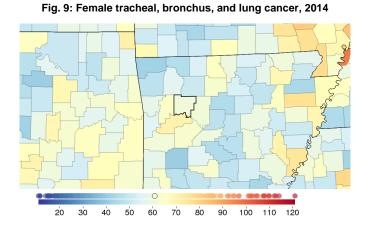
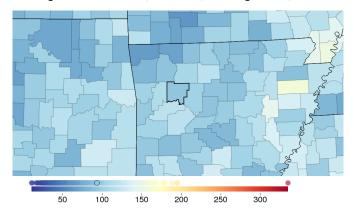


Fig. 10: Male tracheal, bronchus, and lung cancer, 2014



FINDINGS: BREAST CANCER

Sex	Johnson County	Arkansas	National	National rank	% change 1980-2014
Female	27.3	27.6	25.9	2035	-9.6
Male	0.3	0.3	0.3	784	-22.1

rate per 100,000 population, age-standardized, 2014

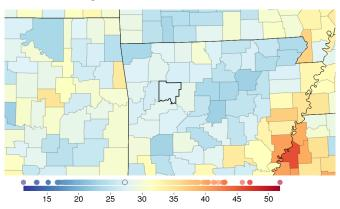
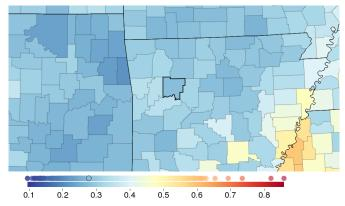


Fig. 11: Female breast cancer, 2014

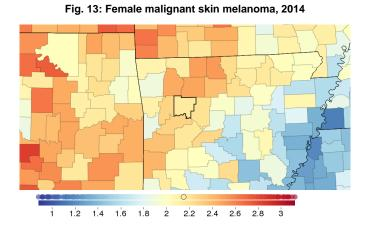


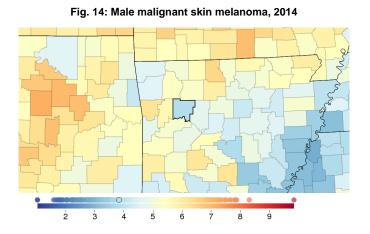


FINDINGS: MALIGNANT SKIN MELANOMA

Sex	Johnson County	Arkansas	National	National rank	% change 1980-2014
Female	2.1	1.9	1.9	1701	-13.8
Male	3.8	4.7	4.5	485	+3.1

rate per 100,000 population, age-standardized, 2014





FINDINGS: DIABETES, UROGENITAL, BLOOD, AND ENDOCRINE DISEASES MORTALITY

Sex	Johnson County	Arkansas	National	National rank	% change 1980-2014
Female	68.0	60.9	49.6	2442	+42.1
Male	74.8	73.7	63.8	2056	+54.5

rate per 100,000 population, age-standardized, 2014

Fig. 15: Female diabetes, urogenital, blood, and endocrine diseases mortality, 2014

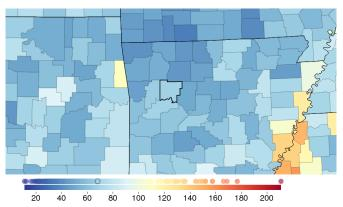
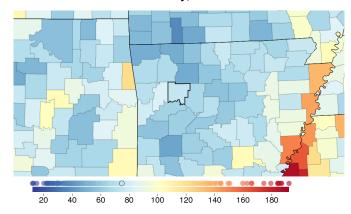


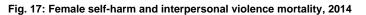
Fig. 16: Male diabetes, urogenital, blood, and endocrine diseases mortality, 2014

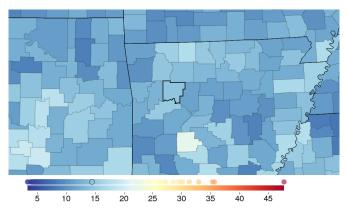


FINDINGS: SELF-HARM AND INTERPERSONAL VIOLENCE MORTALITY

Sex	Johnson County	Arkansas	National	National rank	% change 1980-2014
Female	14.5	13.3	9.0	2871	+45.4
Male	34.5	42.6	30.9	1802	+4.8

rate per 100,000 population, age-standardized, 2014





FINDINGS: TRANSPORT INJURIES MORTALITY

Sex	Johnson County	Arkansas	National	National rank	% change 1980-2014
Female	14.6	14.5	8.1	1809	-22.0
Male	30.7	33.6	19.8	1560	-37.9

rate per 100,000 population, age-standardized, 2014

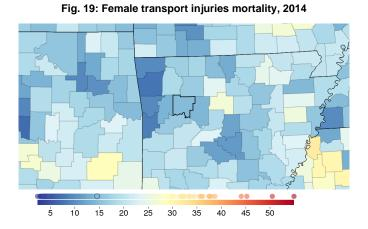


Fig. 20: Male transport injuries mortality, 2014

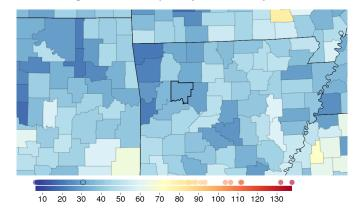
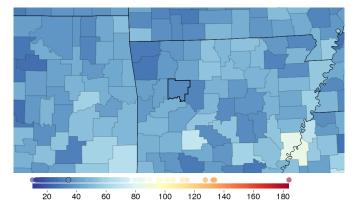


Fig. 18: Male self-harm and interpersonal violence mortality, 2014



FINDINGS: MENTAL AND SUBSTANCE USE DISORDERS MORTALITY

Sex	Johnson County	Arkansas	National	National rank	% change 1980-2014
Female	8.7	7.1	8.2	1798	+968.7
Male	14.3	15.1	18.7	1354	+453.1

rate per 100,000 population, age-standardized, 2014



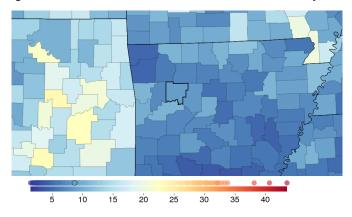
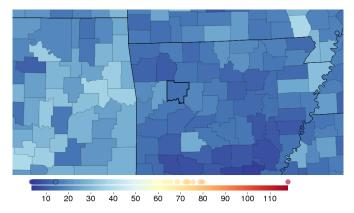


Fig. 22: Male mental and substance use disorders mortality, 2014



FINDINGS: CIRRHOSIS AND OTHER CHRONIC LIVER DISEASES MORTALITY

Sex	Johnson County	Arkansas	National	National rank	% change 1980-2014
Female	13.7	13.8	11.8	1989	+66.3
Male	22.6	24.5	22.2	1626	+39.3

rate per 100,000 population, age-standardized, 2014

Fig. 23: Female cirrhosis and other chronic liver diseases mortality,

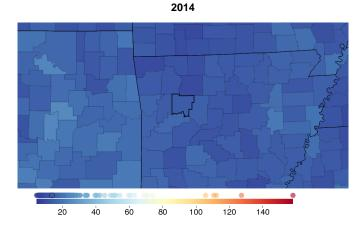
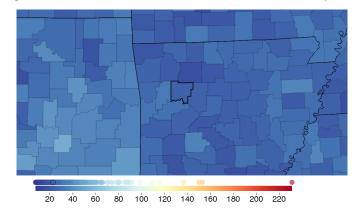


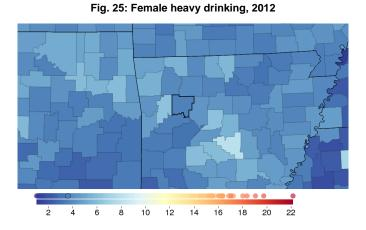
Fig. 24: Male cirrhosis and other chronic liver diseases mortality, 2014

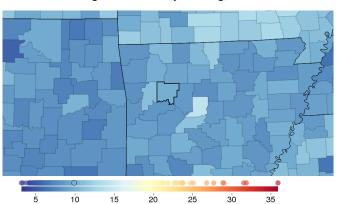


FINDINGS: HEAVY DRINKING

Sex	Johnson County	Arkansas	National	National rank	% change 2005-2012
Female	3.6	5.1	6.7	772	+57.4
Male	9.9	8.8	9.9	1395	+15.4

prevalence (%), age-standardized, 2012





FINDINGS: BINGE DRINKING

Sex	Johnson County	Arkansas	National	National rank	% change 2002-2012
Female	6.5	9.0	12.4	461	-5.6
Male	22.4	20.4	24.5	1231	+4.6

prevalence (%), age-standardized, 2012

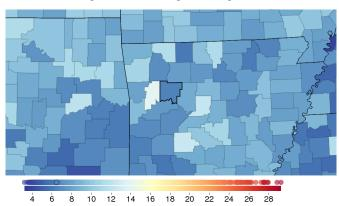


Fig. 27: Female binge drinking, 2012

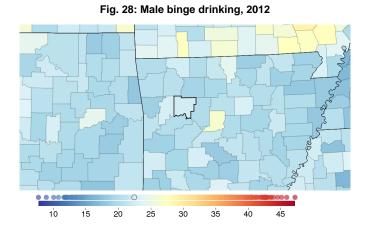


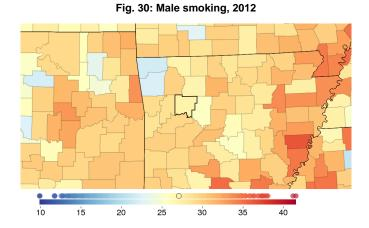
Fig. 26: Male heavy drinking, 2012

FINDINGS: SMOKING

Sex	Johnson County	Arkansas	National	National rank	% change 1996-2012
Female	23.8	23.6	17.9	2162	-18.9
Male	27.1	27.6	22.2	1988	-14.8

Fig. 29: Female smoking, 2012 10 15 20 25 30 35 40

prevalence (%), age-standardized, 2012



FINDINGS: OBESITY

Sex	Johnson County	Arkansas	National	National rank	% change 2001-2011
Female	39.4	39.3	36.1	1787	+17.3
Male	39.6	37.2	33.8	2452	+30.4

prevalence (%), age-standardized, 2011

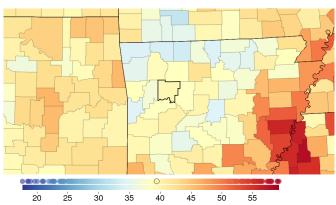
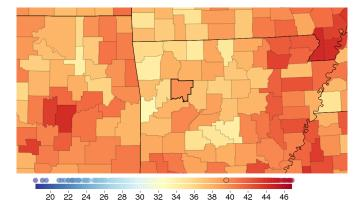


Fig. 32: Male obesity, 2011





FINDINGS: RECOMMENDED PHYSICAL ACTIVITY

Sex	Johnson County	Arkansas	National	National rank	% change 2001-2011
Female	44.3	45.2	52.6	2419	+22.0
Male	47.9	51.3	56.3	2518	+0.2

prevalence (%), age-standardized, 2011

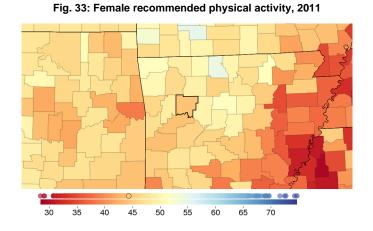
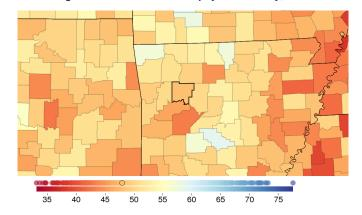


Fig. 34: Male recommended physical activity, 2011



CITATION:

Institute for Health Metrics and Evaluation (IHME), US County Profile: Johnson County, Arkansas. Seattle, WA: IHME, 2016.

Institute for Health Metrics and Evaluation 2301 Fifth Ave., Suite 600 Seattle, WA 98121 USA Telephone: +1-206-897-2800 E-mail: engage@healthdata.org www.healthdata.org

