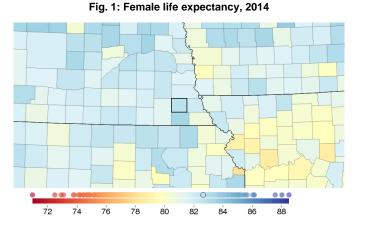
## US COUNTY PERFORMANCE

The Institute for Health Metrics and Evaluation (IHME) at the University of Washington analyzed the performance of all 3,142 US counties or county-equivalents in terms of life expectancy at birth, mortality rates for select causes, alcohol use, smoking prevalence, obesity prevalence, and recommended physical activity using novel small area estimation techniques and the most up-to-date county-level information.

Explore more results using the interactive US Health Map data visualization (http://vizhub.healthdata.org/subnational/usa).

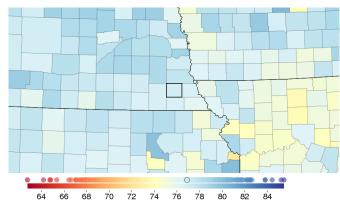
## FINDINGS: LIFE EXPECTANCY

Sex	Johnson County	Nebraska	National	National rank	% change 1980-2014
Female	82.6	81.7	81.5	388	+2.8
Male	76.9	77.4	76.7	982	+7.8



life expectancy at birth (years), 2014

Fig. 2: Male life expectancy, 2014



# FINDINGS: ALL-CAUSE MORTALITY

Sex	Johnson County	Nebraska	National	National rank	% change 1980-2014
Female	592.0	653.6	667.8	367	-12.3
Male	941.8	908.6	930.1	1077	-31.2

Fig. 3: Female all-cause mortality, 2014

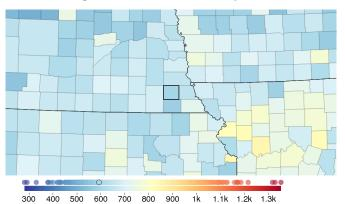
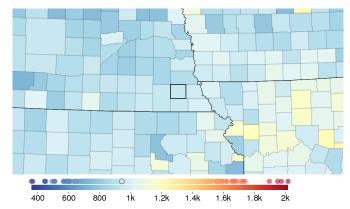


Fig. 4: Male all-cause mortality, 2014



## FINDINGS: ISCHEMIC HEART DISEASE

Sex	Johnson County	Nebraska	National	National rank	% change 1980-2014
Female	90.8	102.0	124.9	342	-48.8
Male	181.7	162.0	191.5	949	-60.7

rate per 100,000 population, age-standardized, 2014

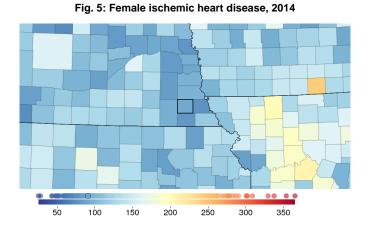
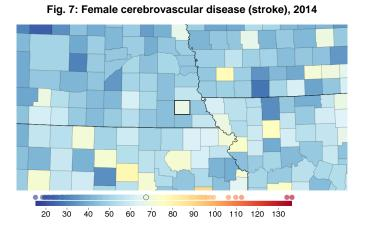


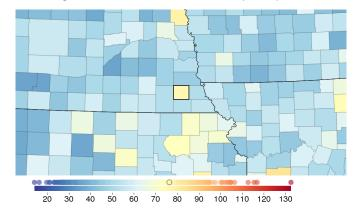
Fig. 6: Male ischemic heart disease, 2014

# FINDINGS: CEREBROVASCULAR DISEASE (STROKE)

Sex	Johnson County	Nebraska	National	National rank	% change 1980-2014
Female	67.3	47.1	47.4	2800	-35.0
Male	76.3	52.2	48.8	3009	-46.6







# FINDINGS: TRACHEAL, BRONCHUS, AND LUNG CANCER

Sex	Johnson County	Nebraska	National	National rank	% change 1980-2014
Female	31.0	42.1	43.8	250	+55.5
Male	69.7	68.0	67.6	1190	-27.0

rate per 100,000 population, age-standardized, 2014

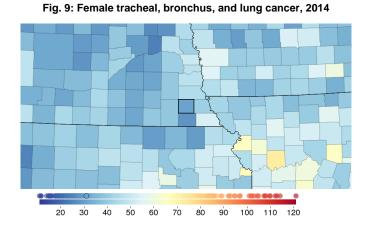
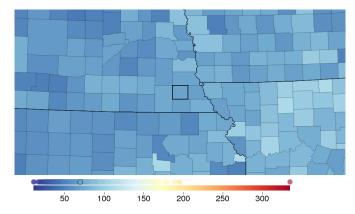


Fig. 10: Male tracheal, bronchus, and lung cancer, 2014



#### FINDINGS: BREAST CANCER

Sex	Johnson County	Nebraska	National	National rank	% change 1980-2014
Female	23.6	24.6	25.9	789	-26.9
Male	0.3	0.3	0.3	1196	-11.7

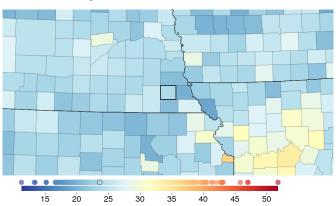
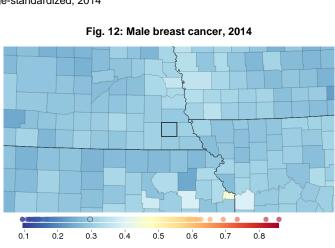


Fig. 11: Female breast cancer, 2014



## FINDINGS: MALIGNANT SKIN MELANOMA

Sex	Johnson County	Nebraska	National	National rank	% change 1980-2014
Female	2.0	2.1	1.9	1316	+4.9
Male	4.5	4.9	4.5	1075	+28.3

rate per 100,000 population, age-standardized, 2014

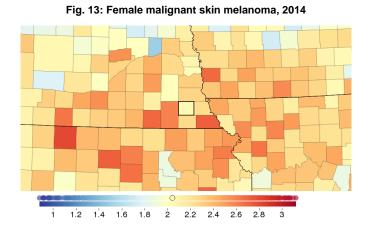


Fig. 14: Male malignant skin melanoma, 2014

## FINDINGS: DIABETES, UROGENITAL, BLOOD, AND ENDOCRINE DISEASES MORTALITY

Sex	Johnson County	Nebraska	National	National rank	% change 1980-2014
Female	32.8	49.8	49.6	121	+40.5
Male	46.1	60.9	63.8	213	+21.5

Fig. 15: Female diabetes, urogenital, blood, and endocrine diseases mortality, 2014

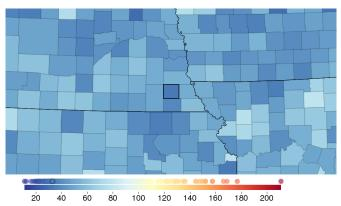
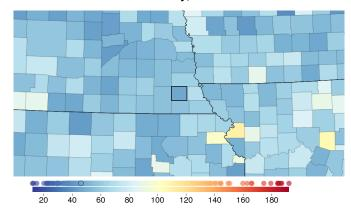


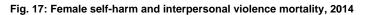
Fig. 16: Male diabetes, urogenital, blood, and endocrine diseases mortality, 2014

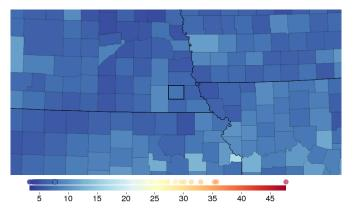


### FINDINGS: SELF-HARM AND INTERPERSONAL VIOLENCE MORTALITY

Sex	Johnson County	Nebraska	National	National rank	% change 1980-2014
Female	7.7	7.7	9.0	793	+3.3
Male	30.4	26.9	30.9	1274	+14.5

rate per 100,000 population, age-standardized, 2014





FINDINGS: TRANSPORT INJURIES MORTALITY

Sex	Johnson County	Nebraska	National	National rank	% change 1980-2014
Female	15.2	9.5	8.1	1944	-21.0
Male	34.0	20.9	19.8	1885	-26.1

20

40

60

80

100

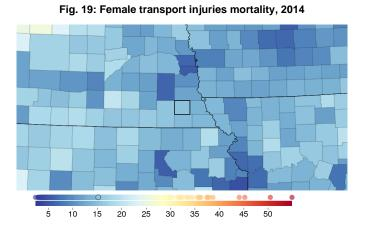
120

140

160

180

rate per 100,000 population, age-standardized, 2014





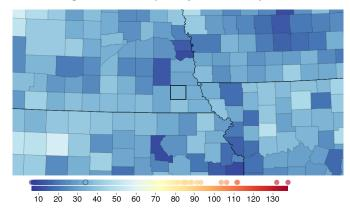


Fig. 18: Male self-harm and interpersonal violence mortality, 2014

## FINDINGS: MENTAL AND SUBSTANCE USE DISORDERS MORTALITY

Sex	Johnson County	Nebraska	National	National rank	% change 1980-2014
Female	3.6	5.5	8.2	174	+313.8
Male	14.3	10.3	18.7	1369	+155.7

rate per 100,000 population, age-standardized, 2014



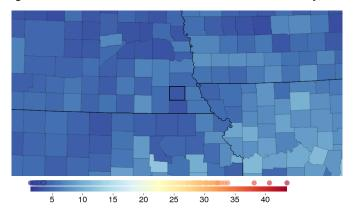
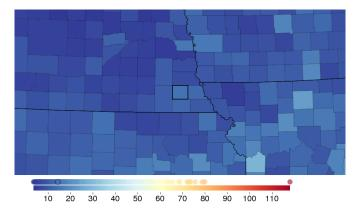


Fig. 22: Male mental and substance use disorders mortality, 2014

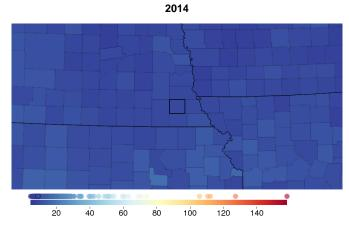


### FINDINGS: CIRRHOSIS AND OTHER CHRONIC LIVER DISEASES MORTALITY

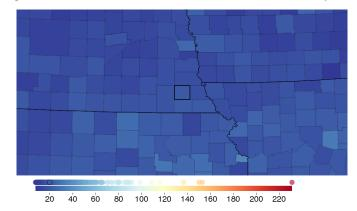
Sex	Johnson County	Nebraska	National	National rank	% change 1980-2014
Female	8.9	10.5	11.8	387	+27.6
Male	19.8	18.9	22.2	1161	+9.8

rate per 100,000 population, age-standardized, 2014

Fig. 23: Female cirrhosis and other chronic liver diseases mortality,



#### Fig. 24: Male cirrhosis and other chronic liver diseases mortality, 2014

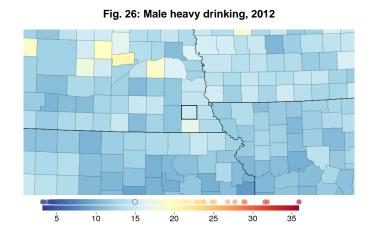


## FINDINGS: HEAVY DRINKING

Sex	Johnson County	Nebraska	National	National rank	% change 2005-2012
Female	5.2	7.4	6.7	1615	+57.7
Male	15.0	12.7	9.9	2920	+49.0

Fig. 25: Female heavy drinking, 2012

prevalence (%), age-standardized, 2012



#### FINDINGS: BINGE DRINKING

Sex	Johnson County	Nebraska	National	National rank	% change 2002-2012
Female	10.4	16.0	12.4	1450	-7.6
Male	29.0	31.2	24.5	2383	+3.8

prevalence (%), age-standardized, 2012

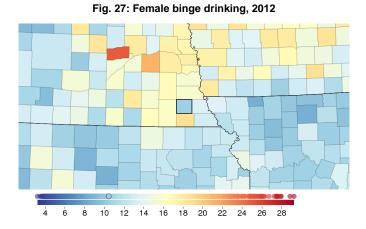
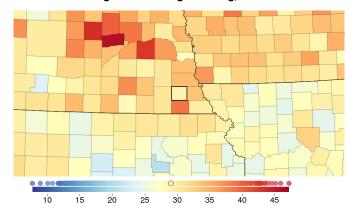


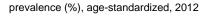
Fig. 28: Male binge drinking, 2012

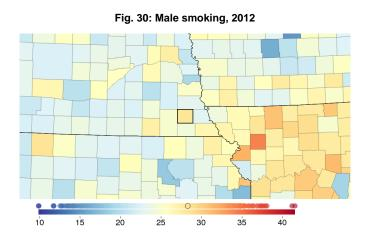


## FINDINGS: SMOKING

Sex	Johnson County	Nebraska	National	National rank	% change 1996-2012
Female	22.5	19.5	17.9	1786	+6.5
Male	28.3	22.6	22.2	2280	+1.3

Fig. 29: Female smoking, 2012





FINDINGS: OBESITY

Sex	Johnson County	Nebraska	National	National rank	% change 2001-2011
Female	39.7	36.5	36.1	1850	+27.6
Male	38.8	36.1	33.8	2174	+29.7

prevalence (%), age-standardized, 2011

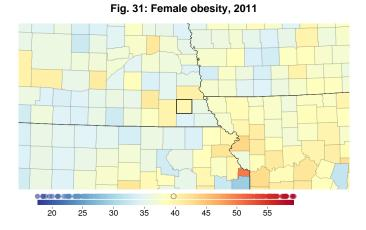
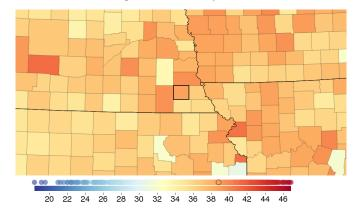


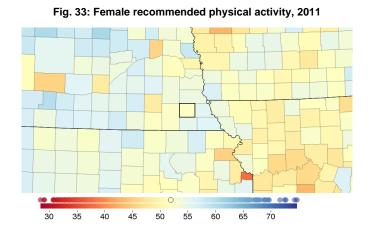
Fig. 32: Male obesity, 2011

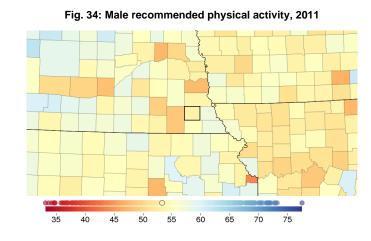


### FINDINGS: RECOMMENDED PHYSICAL ACTIVITY

Sex	Johnson County	Nebraska	National	National rank	% change 2001-2011
Female	51.9	52.7	52.6	1287	+18.4
Male	53.3	53.7	56.3	1613	+7.1

prevalence (%), age-standardized, 2011





#### **CITATION:**

Institute for Health Metrics and Evaluation (IHME), US County Profile: Johnson County, Nebraska. Seattle, WA: IHME, 2016.

Institute for Health Metrics and Evaluation 2301 Fifth Ave., Suite 600 Seattle, WA 98121 USA Telephone: +1-206-897-2800 E-mail: engage@healthdata.org www.healthdata.org

