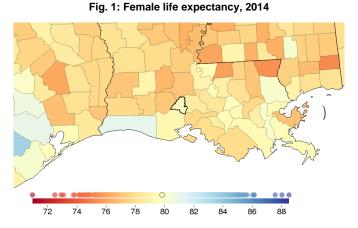
US COUNTY PERFORMANCE

The Institute for Health Metrics and Evaluation (IHME) at the University of Washington analyzed the performance of all 3,142 US counties or county-equivalents in terms of life expectancy at birth, mortality rates for select causes, alcohol use, smoking prevalence, obesity prevalence, and recommended physical activity using novel small area estimation techniques and the most up-to-date county-level information.

Explore more results using the interactive US Health Map data visualization (http://vizhub.healthdata.org/subnational/usa).

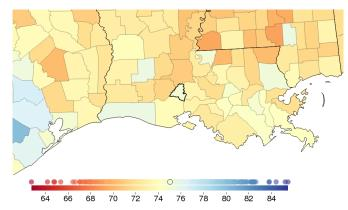
FINDINGS: LIFE EXPECTANCY

Sex	Lafayette Parish	Louisiana	National	National rank	% change 1980-2014
Female	79.8	78.6	81.5	1837	+2.5
Male	75.0	73.1	76.7	1850	+8.0



life expectancy at birth (years), 2014

Fig. 2: Male life expectancy, 2014



FINDINGS: ALL-CAUSE MORTALITY

Sex	Lafayette Parish	Louisiana	National	National rank	% change 1980-2014
Female	741.8	817.9	667.8	1698	-8.1
Male	1044.3	1161.0	930.1	1790	-29.8

rate per 100,000 population, age-standardized, 2014

Fig. 3: Female all-cause mortality, 2014

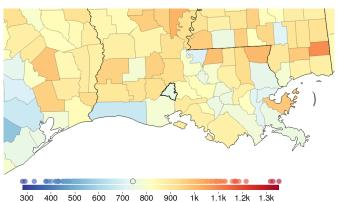
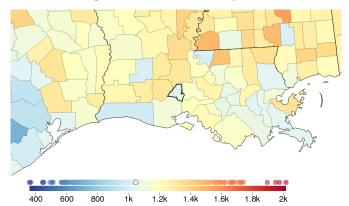


Fig. 4: Male all-cause mortality, 2014

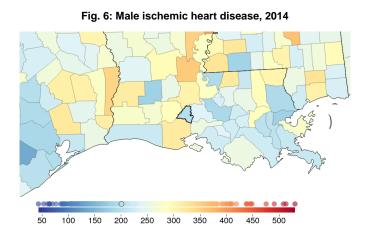


FINDINGS: ISCHEMIC HEART DISEASE

Sex	Lafayette Parish	Louisiana	National	National rank	% change 1980-2014
Female	137.1	149.8	124.9	1693	-34.1
Male	200.6	234.0	191.5	1414	-53.5

rate per 100,000 population, age-standardized, 2014

Fig. 5: Female ischemic heart disease, 2014



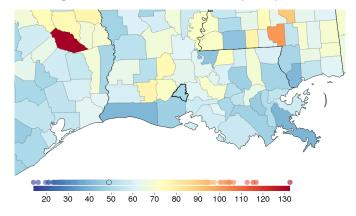
FINDINGS: CEREBROVASCULAR DISEASE (STROKE)

Sex	Lafayette Parish	Louisiana	National	National rank	% change 1980-2014
Female	46.1	53.5	47.4	931	-48.7
Male	48.9	56.9	48.8	1227	-60.0

rate per 100,000 population, age-standardized, 2014

Fig. 7: Female cerebrovascular disease (stroke), 2014

Fig. 8: Male cerebrovascular disease (stroke), 2014



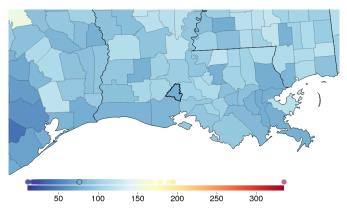
FINDINGS: TRACHEAL, BRONCHUS, AND LUNG CANCER

Sex	Lafayette Parish	Louisiana	National	National rank	% change 1980-2014
Female	49.4	50.3	43.8	1781	+25.9
Male	76.2	89.7	67.6	1524	-50.3

rate per 100,000 population, age-standardized, 2014

Fig. 9: Female tracheal, bronchus, and lung cancer, 2014

Fig. 10: Male tracheal, bronchus, and lung cancer, 2014



FINDINGS: BREAST CANCER

Sex	Lafayette Parish	Louisiana	National	National rank	% change 1980-2014
Female	29.3	31.7	25.9	2537	-9.2
Male	0.5	0.5	0.3	3010	-3.9

rate per 100,000 population, age-standardized, 2014

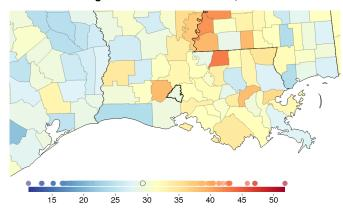


Fig. 11: Female breast cancer, 2014

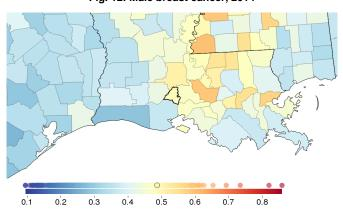


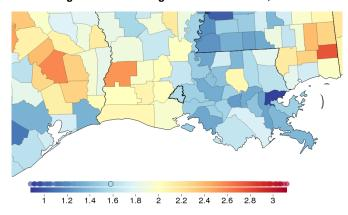
Fig. 12: Male breast cancer, 2014

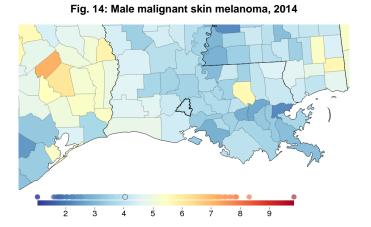
FINDINGS: MALIGNANT SKIN MELANOMA

Sex	Lafayette Parish	Louisiana	National	National rank	% change 1980-2014
Female	1.6	1.5	1.9	275	-18.8
Male	4.0	3.7	4.5	647	+12.9

rate per 100,000 population, age-standardized, 2014

Fig. 13: Female malignant skin melanoma, 2014





FINDINGS: DIABETES, UROGENITAL, BLOOD, AND ENDOCRINE DISEASES MORTALITY

Sex	Lafayette Parish	Louisiana	National	National rank	% change 1980-2014
Female	65.4	73.7	49.6	2304	+23.5
Male	90.8	88.9	63.8	2758	+36.9

rate per 100,000 population, age-standardized, 2014

Fig. 15: Female diabetes, urogenital, blood, and endocrine diseases mortality, 2014

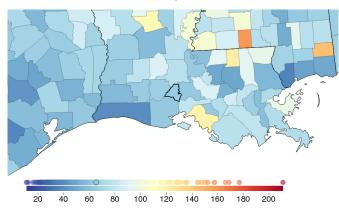
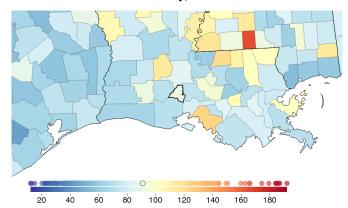


Fig. 16: Male diabetes, urogenital, blood, and endocrine diseases mortality, 2014

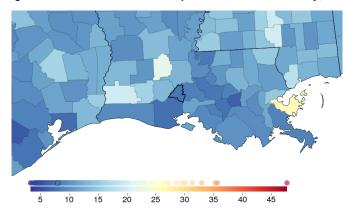


FINDINGS: SELF-HARM AND INTERPERSONAL VIOLENCE MORTALITY

Sex	Lafayette Parish	Louisiana	National	National rank	% change 1980-2014
Female	8.0	11.8	9.0	893	-30.5
Male	30.6	44.0	30.9	1303	-25.8

rate per 100,000 population, age-standardized, 2014

Fig. 17: Female self-harm and interpersonal violence mortality, 2014



FINDINGS: TRANSPORT INJURIES MORTALITY

Sex	Lafayette Parish	Louisiana	National	National rank	% change 1980-2014
Female	8.0	12.7	8.1	464	-26.9
Male	24.0	32.0	19.8	920	-42.4

rate per 100,000 population, age-standardized, 2014

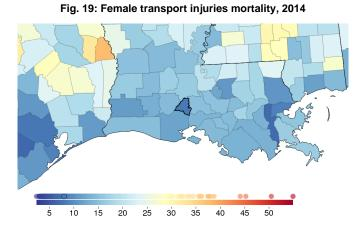
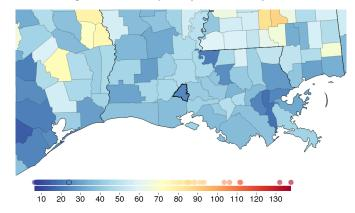
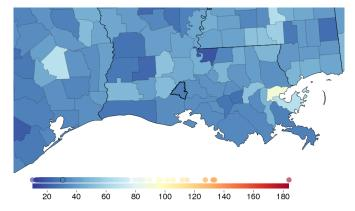


Fig. 20: Male transport injuries mortality, 2014







FINDINGS: MENTAL AND SUBSTANCE USE DISORDERS MORTALITY

Sex	Lafayette Parish	Louisiana	National	National rank	% change 1980-2014
Female	8.5	9.6	8.2	1764	+591.6
Male	20.0	21.6	18.7	2205	+428.0

rate per 100,000 population, age-standardized, 2014

Fig. 21: Female mental and substance use disorders mortality, 2014

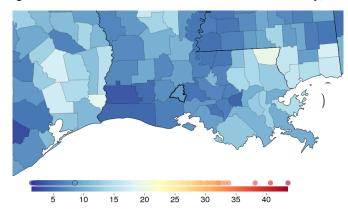
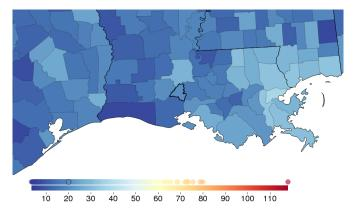


Fig. 22: Male mental and substance use disorders mortality, 2014



FINDINGS: CIRRHOSIS AND OTHER CHRONIC LIVER DISEASES MORTALITY

Sex	Lafayette Parish	Louisiana	National	National rank	% change 1980-2014
Female	9.9	12.9	11.8	712	+11.5
Male	18.4	26.0	22.2	954	-14.3

rate per 100,000 population, age-standardized, 2014

Fig. 23: Female cirrhosis and other chronic liver diseases mortality,

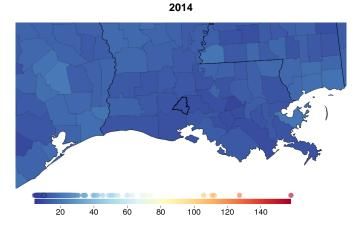
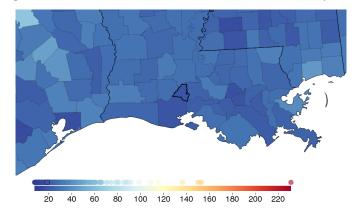


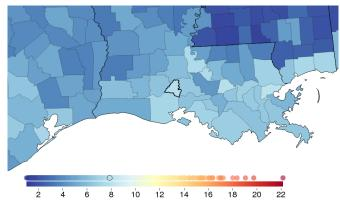
Fig. 24: Male cirrhosis and other chronic liver diseases mortality, 2014

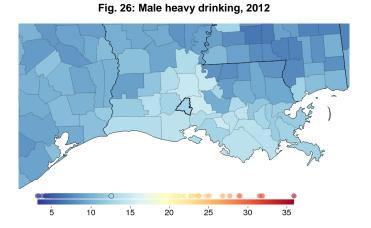


FINDINGS: HEAVY DRINKING

Sex	Lafayette Parish	Louisiana	National	National rank	% change 2005-2012
Female	7.9	6.1	6.7	2554	+57.1
Male	12.6	10.9	9.9	2434	+32.2

prevalence (%), age-standardized, 2012





FINDINGS: BINGE DRINKING

Sex	Lafayette Parish	Louisiana	National	National rank	% change 2002-2012
Female	14.5	11.3	12.4	2401	+3.2
Male	28.8	25.4	24.5	2351	+2.5

prevalence (%), age-standardized, 2012

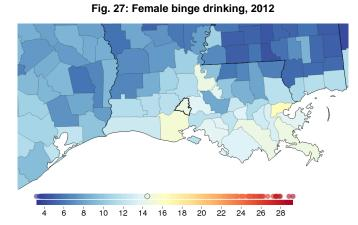


Fig. 28: Male binge drinking, 2012

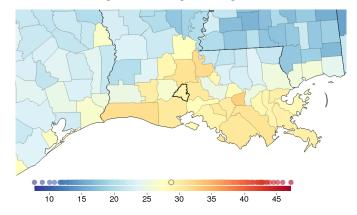


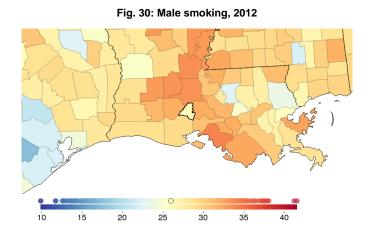
Fig. 25: Female heavy drinking, 2012

FINDINGS: SMOKING

Sex	Lafayette Parish	Louisiana	National	National rank	% change 1996-2012
Female	23.9	22.1	17.9	2211	+6.9
Male	26.0	27.9	22.2	1720	-9.6

prevalence (%), age-standardized, 2012

Fig. 29: Female smoking, 2012 10 15 20 25 зо 35 40



FINDINGS: OBESITY

Sex	Lafayette Parish	Louisiana	National	National rank	% change 2001-2011
Female	35.2	41.7	36.1	656	+22.3
Male	35.4	39.4	33.8	769	+29.6

prevalence (%), age-standardized, 2011

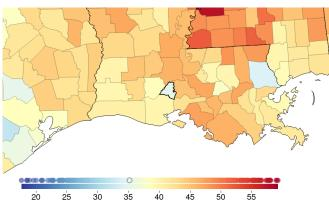
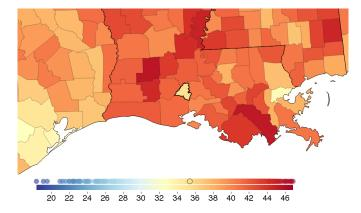


Fig. 31: Female obesity, 2011

Fig. 32: Male obesity, 2011



FINDINGS: RECOMMENDED PHYSICAL ACTIVITY

Sex	Lafayette Parish	Louisiana	National	National rank	% change 2001-2011
Female	47.9	42.8	52.6	1924	+15.7
Male	53.1	49.8	56.3	1650	-0.1

prevalence (%), age-standardized, 2011

Fig. 33: Female recommended physical activity, 2011

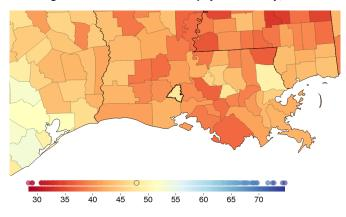
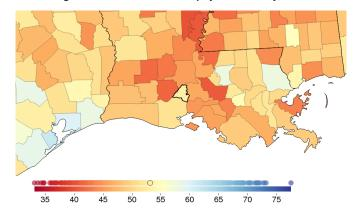


Fig. 34: Male recommended physical activity, 2011



CITATION:

Institute for Health Metrics and Evaluation (IHME), US County Profile: Lafayette Parish, Louisiana. Seattle, WA: IHME, 2016.

Institute for Health Metrics and Evaluation 2301 Fifth Ave., Suite 600 Seattle, WA 98121 USA Telephone: +1-206-897-2800 E-mail: engage@healthdata.org www.healthdata.org

