US COUNTY PERFORMANCE

The Institute for Health Metrics and Evaluation (IHME) at the University of Washington analyzed the performance of all 3,142 US counties or county-equivalents in terms of life expectancy at birth, mortality rates for select causes, alcohol use, smoking prevalence, obesity prevalence, and recommended physical activity using novel small area estimation techniques and the most up-to-date county-level information.

Explore more results using the interactive US Health Map data visualization (http://vizhub.healthdata.org/subnational/usa).

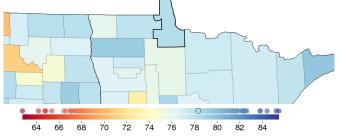
FINDINGS: LIFE EXPECTANCY

Sex	Lake of the Woods County	Minnesota	National	National rank	% change 1980-2014
Female	82.1	82.9	81.5	611	+4.1
Male	78.3	78.9	76.7	380	+10.1

life expectancy at birth (years), 2014

Fig. 1: Female life expectancy, 2014 Fig. 2: Male life expectancy, 2014 72 76 78 88 64 66 68 70 80 84 86





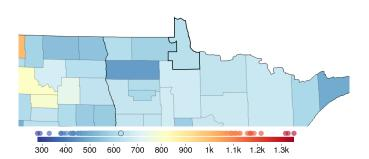
FINDINGS: ALL-CAUSE MORTALITY

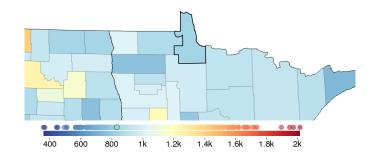
Sex	Lake of the Woods County	Minnesota	National	National rank	% change 1980-2014
Female	629.4	590.4	667.8	622	-20.0
Male	832.1	817.3	930.1	393	-39.0

rate per 100,000 population, age-standardized, 2014



Fig. 4: Male all-cause mortality, 2014





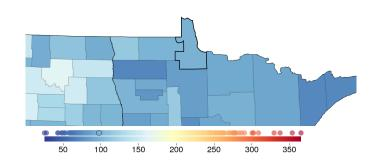
FINDINGS: ISCHEMIC HEART DISEASE

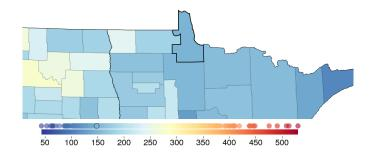
Sex	Lake of the Woods County	Minnesota	National	National rank	% change 1980-2014
Female	97.4	75.5	124.9	492	-57.2
Male	147.6	130.7	191.5	297	-71.4

rate per 100,000 population, age-standardized, 2014



Fig. 6: Male ischemic heart disease, 2014





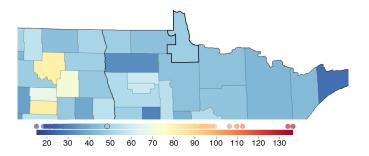
FINDINGS: CEREBROVASCULAR DISEASE (STROKE)

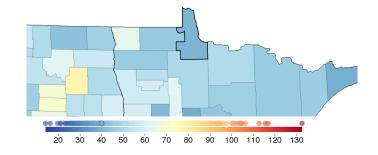
Sex	Lake of the Woods County	Minnesota	National	National rank	% change 1980-2014
Female	48.5	43.2	47.4	1219	-41.8
Male	39.9	44.8	48.8	320	-54.4

rate per 100,000 population, age-standardized, 2014



Fig. 8: Male cerebrovascular disease (stroke), 2014





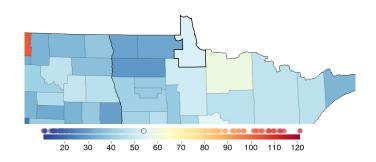
FINDINGS: TRACHEAL, BRONCHUS, AND LUNG CANCER

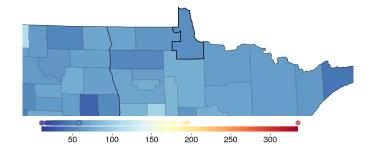
Sex	Lake of the Woods County	Minnesota	National	National rank	% change 1980-2014
Female	53.9	42.3	43.8	2205	+69.1
Male	58.1	58.7	67.6	634	-22.6

rate per 100,000 population, age-standardized, 2014

Fig. 9: Female tracheal, bronchus, and lung cancer, 2014

Fig. 10: Male tracheal, bronchus, and lung cancer, 2014





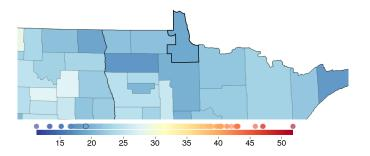
FINDINGS: BREAST CANCER

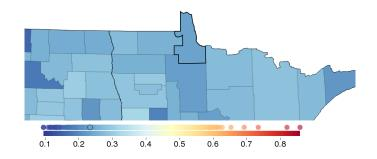
Sex	Lake of the Woods County	Minnesota	National	National rank	% change 1980-2014
Female	19.0	23.0	25.9	49	-40.0
Male	0.2	0.3	0.3	176	-21.1

rate per 100,000 population, age-standardized, 2014



Fig. 12: Male breast cancer, 2014





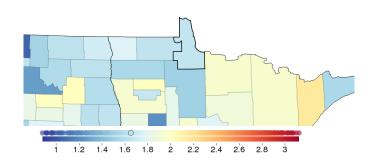
FINDINGS: MALIGNANT SKIN MELANOMA

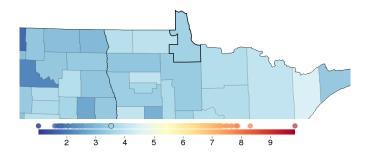
Sex	Lake of the Woods County	Minnesota	National	National rank	% change 1980-2014
Female	1.7	1.8	1.9	370	-8.2
Male	3.5	3.9	4.5	294	+29.8

rate per 100,000 population, age-standardized, 2014

Fig. 13: Female malignant skin melanoma, 2014

Fig. 14: Male malignant skin melanoma, 2014





FINDINGS: DIABETES, UROGENITAL, BLOOD, AND ENDOCRINE DISEASES MORTALITY

Sex	Lake of the Woods County	Minnesota	National	National rank	% change 1980-2014
Female	55.8	42.6	49.6	1608	+47.2
Male	59.7	57.9	63.8	986	+29.2

rate per 100,000 population, age-standardized, 2014

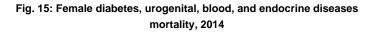
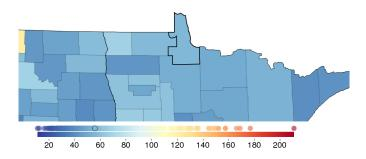
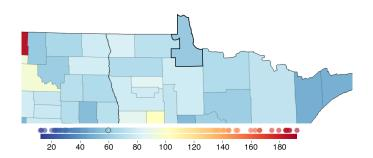


Fig. 16: Male diabetes, urogenital, blood, and endocrine diseases mortality, 2014





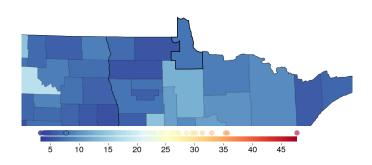
FINDINGS: SELF-HARM AND INTERPERSONAL VIOLENCE MORTALITY

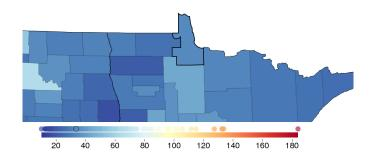
Sex	Lake of the Woods County	Minnesota	National	National rank	% change 1980-2014
Female	7.7	7.3	9.0	799	+31.8
Male	33.7	23.3	30.9	1701	+10.2

rate per 100,000 population, age-standardized, 2014

Fig. 17: Female self-harm and interpersonal violence mortality, 2014

Fig. 18: Male self-harm and interpersonal violence mortality, 2014





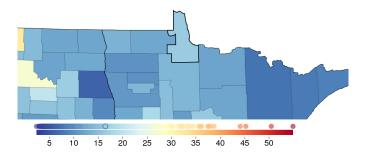
FINDINGS: TRANSPORT INJURIES MORTALITY

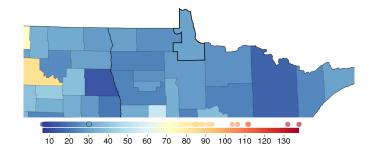
Sex	Lake of the Woods County	Minnesota	National	National rank	% change 1980-2014
Female	16.4	7.0	8.1	2191	-22.6
Male	30.2	15.2	19.8	1524	-49.4

rate per 100,000 population, age-standardized, 2014



Fig. 20: Male transport injuries mortality, 2014





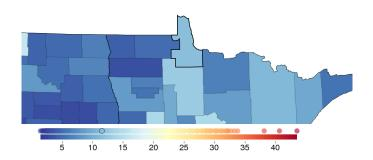
FINDINGS: MENTAL AND SUBSTANCE USE DISORDERS MORTALITY

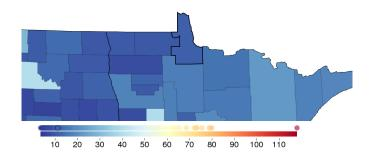
Sex	Lake of the Woods County	Minnesota	National	National rank	% change 1980-2014
Female	11.5	6.2	8.2	2438	+656.2
Male	11.2	13.7	18.7	804	+161.6

rate per 100,000 population, age-standardized, 2014

Fig. 21: Female mental and substance use disorders mortality, 2014

Fig. 22: Male mental and substance use disorders mortality, 2014





FINDINGS: CIRRHOSIS AND OTHER CHRONIC LIVER DISEASES MORTALITY

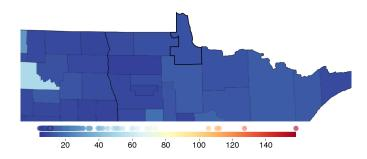
Sex	Lake of the Woods County	Minnesota	National	National rank	% change 1980-2014
Female	10.9	9.6	11.8	1025	+19.9
Male	17.5	15.6	22.2	793	-10.5

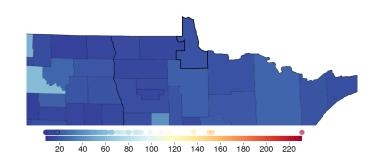
rate per 100,000 population, age-standardized, 2014

Fig. 23: Female cirrhosis and other chronic liver diseases mortality,

2014

Fig. 24: Male cirrhosis and other chronic liver diseases mortality, 2014





FINDINGS: HEAVY DRINKING

Sex	Lake of the Woods County	Minnesota	National	National rank	% change 2005-2012
Female	5.5	8.4	6.7	1719	+26.2
Male	11.5	11.6	9.9	2090	+13.8

prevalence (%), age-standardized, 2012

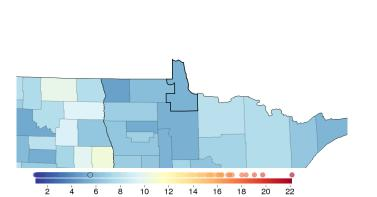
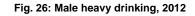
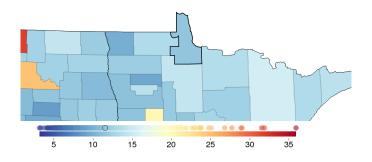


Fig. 25: Female heavy drinking, 2012





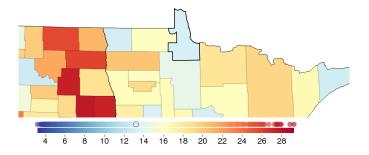
FINDINGS: BINGE DRINKING

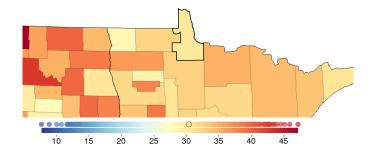
Sex	Lake of the Woods County	Minnesota	National	National rank	% change 2002-2012
Female	13.2	17.3	12.4	2131	-2.5
Male	30.4	30.2	24.5	2563	-12.1

prevalence (%), age-standardized, 2012

Fig. 27: Female binge drinking, 2012

Fig. 28: Male binge drinking, 2012



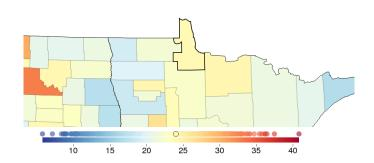


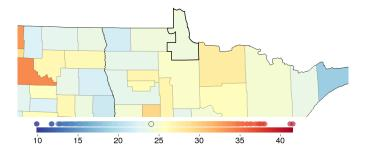
Sex	Lake of the Woods County	Minnesota	National	National rank	% change 1996-2012
Female	24.0	17.5	17.9	2226	+10.8
Male	24.0	21.0	22.2	1154	-8.2

prevalence (%), age-standardized, 2012

Fig. 29: Female smoking, 2012

Fig. 30: Male smoking, 2012





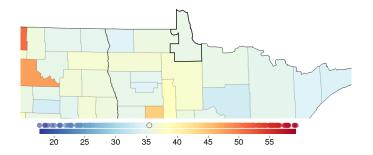
FINDINGS: OBESITY

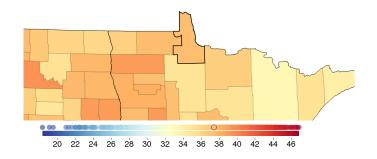
Sex	Lake of the Woods County	Minnesota	National	National rank	% change 2001-2011
Female	35.5	33.3	36.1	737	+26.7
Male	37.4	33.4	33.8	1568	+29.6

prevalence (%), age-standardized, 2011

Fig. 31: Female obesity, 2011

Fig. 32: Male obesity, 2011





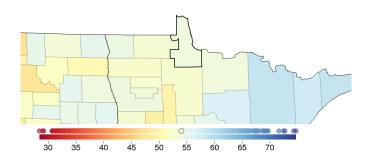
FINDINGS: RECOMMENDED PHYSICAL ACTIVITY

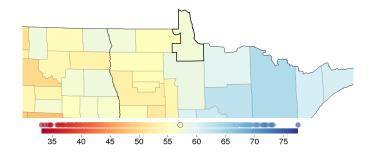
Sex	Lake of the Woods County	Minnesota	National	National rank	% change 2001-2011
Female	54.0	56.8	52.6	903	+3.2
Male	57.1	59.8	56.3	793	+1.0

prevalence (%), age-standardized, 2011

Fig. 33: Female recommended physical activity, 2011

Fig. 34: Male recommended physical activity, 2011





CITATION:

Institute for Health Metrics and Evaluation (IHME), US County Profile: Lake of the Woods County, Minnesota. Seattle, WA: IHME, 2016.

Institute for Health Metrics and Evaluation 2301 Fifth Ave., Suite 600 Seattle, WA 98121 USA Telephone: +1-206-897-2800 E-mail: engage@healthdata.org www.healthdata.org

