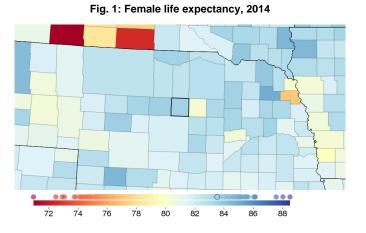
US COUNTY PERFORMANCE

The Institute for Health Metrics and Evaluation (IHME) at the University of Washington analyzed the performance of all 3,142 US counties or county-equivalents in terms of life expectancy at birth, mortality rates for select causes, alcohol use, smoking prevalence, obesity prevalence, and recommended physical activity using novel small area estimation techniques and the most up-to-date county-level information.

Explore more results using the interactive US Health Map data visualization (http://vizhub.healthdata.org/subnational/usa).

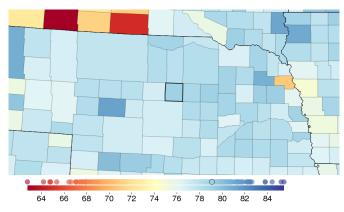
FINDINGS: LIFE EXPECTANCY

Sex	Loup County	Nebraska	National	National rank	% change 1980-2014
Female	83.5	81.7	81.5	133	+3.7
Male	79.1	77.4	76.7	202	+9.3



life expectancy at birth (years), 2014

Fig. 2: Male life expectancy, 2014



FINDINGS: ALL-CAUSE MORTALITY

Sex	Loup County	Nebraska	National	National rank	% change 1980-2014
Female	515.3	653.6	667.8	79	-19.3
Male	746.4	908.6	930.1	127	-38.2

rate per 100,000 population, age-standardized, 2014

Fig. 3: Female all-cause mortality, 2014

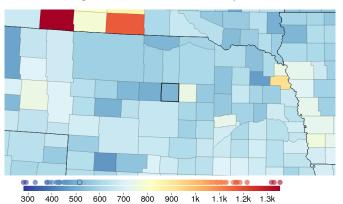
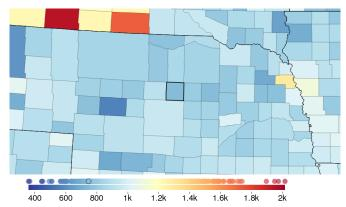


Fig. 4: Male all-cause mortality, 2014



FINDINGS: ISCHEMIC HEART DISEASE

Sex	Loup County	Nebraska	National	National rank	% change 1980-2014
Female	72.5	102.0	124.9	79	-54.6
Male	138.2	162.0	191.5	194	-65.6

rate per 100,000 population, age-standardized, 2014

Fig. 5: Female ischemic heart disease, 2014

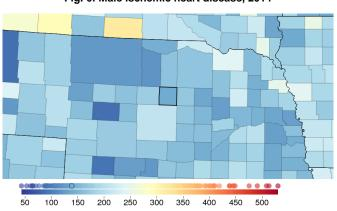


Fig. 6: Male ischemic heart disease, 2014

FINDINGS: CEREBROVASCULAR DISEASE (STROKE)

Sex	Loup County	Nebraska	National	National rank	% change 1980-2014
Female	32.8	47.1	47.4	84	-52.2
Male	43.6	52.2	48.8	627	-44.6

rate per 100,000 population, age-standardized, 2014

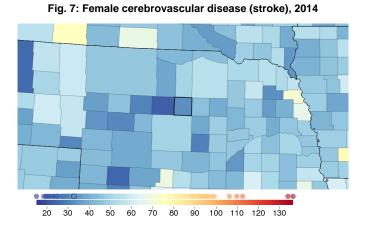
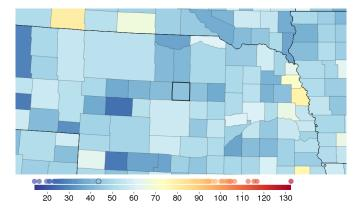


Fig. 8: Male cerebrovascular disease (stroke), 2014



FINDINGS: TRACHEAL, BRONCHUS, AND LUNG CANCER

Sex	Loup County	Nebraska	National	National rank	% change 1980-2014
Female	29.4	42.1	43.8	184	+38.3
Male	52.5	68.0	67.6	389	-27.5

rate per 100,000 population, age-standardized, 2014

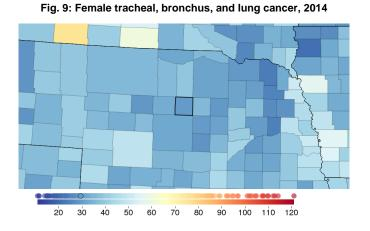
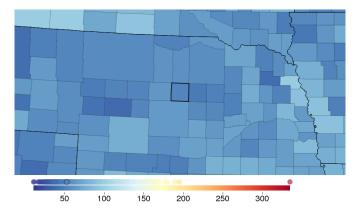


Fig. 10: Male tracheal, bronchus, and lung cancer, 2014



FINDINGS: BREAST CANCER

Sex	Loup County	Nebraska	National	National rank	% change 1980-2014
Female	20.6	24.6	25.9	156	-38.6
Male	0.3	0.3	0.3	403	-16.0

rate per 100,000 population, age-standardized, 2014

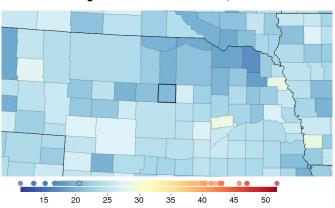
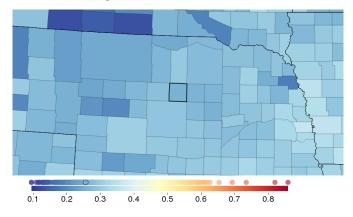


Fig. 11: Female breast cancer, 2014





FINDINGS: MALIGNANT SKIN MELANOMA

Sex	Loup County	Nebraska	National	National rank	% change 1980-2014
Female	1.9	2.1	1.9	852	-7.0
Male	4.5	4.9	4.5	1146	+32.5

rate per 100,000 population, age-standardized, 2014

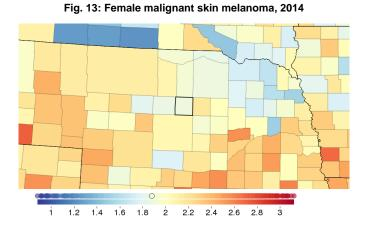
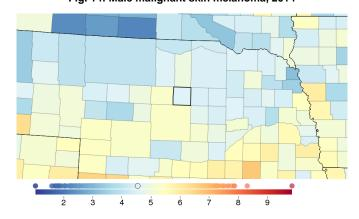


Fig. 14: Male malignant skin melanoma, 2014



FINDINGS: DIABETES, UROGENITAL, BLOOD, AND ENDOCRINE DISEASES MORTALITY

Sex	Loup County	Nebraska	National	National rank	% change 1980-2014
Female	46.4	49.8	49.6	845	+51.8
Male	44.3	60.9	63.8	170	+20.7

rate per 100,000 population, age-standardized, 2014

Fig. 15: Female diabetes, urogenital, blood, and endocrine diseases mortality, 2014

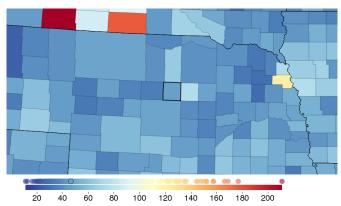
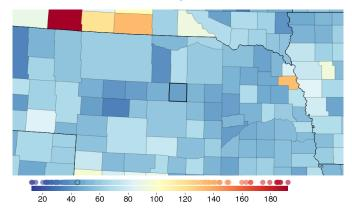


Fig. 16: Male diabetes, urogenital, blood, and endocrine diseases mortality, 2014

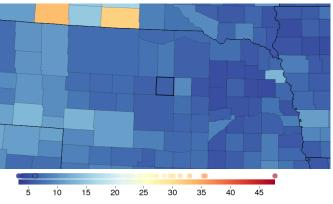


FINDINGS: SELF-HARM AND INTERPERSONAL VIOLENCE MORTALITY

Sex	Loup County	Nebraska	National	National rank	% change 1980-2014
Female	6.2	7.7	9.0	283	+6.0
Male	19.2	26.9	30.9	111	-16.2

rate per 100,000 population, age-standardized, 2014

Fig. 17: Female self-harm and interpersonal violence mortality, 2014



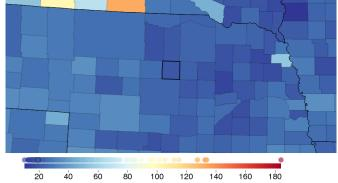


Fig. 18: Male self-harm and interpersonal violence mortality, 2014

FINDINGS: TRANSPORT INJURIES MORTALITY

Sex	Loup County	Nebraska	National	National rank	% change 1980-2014
Female	23.1	9.5	8.1	2954	+5.0
Male	41.4	20.9	19.8	2440	-25.6

rate per 100,000 population, age-standardized, 2014

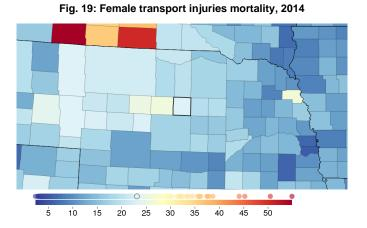
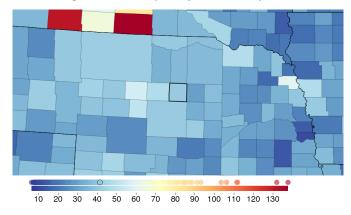


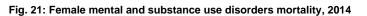
Fig. 20: Male transport injuries mortality, 2014



FINDINGS: MENTAL AND SUBSTANCE USE DISORDERS MORTALITY

Sex	Loup County	Nebraska	National	National rank	% change 1980-2014
Female	2.9	5.5	8.2	62	+169.6
Male	3.9	10.3	18.7	2	+28.8

rate per 100,000 population, age-standardized, 2014



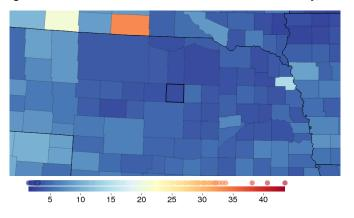
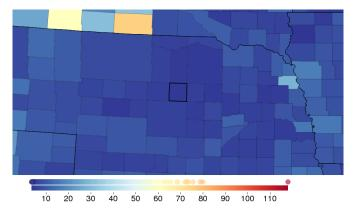


Fig. 22: Male mental and substance use disorders mortality, 2014



FINDINGS: CIRRHOSIS AND OTHER CHRONIC LIVER DISEASES MORTALITY

Sex	Loup County	Nebraska	National	National rank	% change 1980-2014
Female	8.6	10.5	11.8	321	-7.5
Male	10.4	18.9	22.2	37	-13.5

rate per 100,000 population, age-standardized, 2014

Fig. 23: Female cirrhosis and other chronic liver diseases mortality,

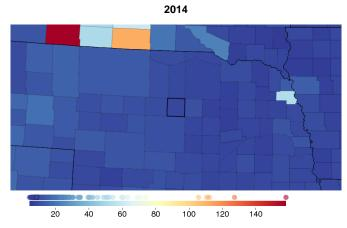
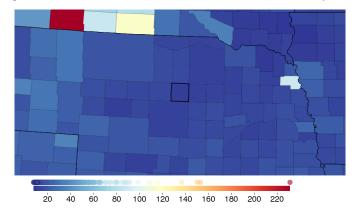


Fig. 24: Male cirrhosis and other chronic liver diseases mortality, 2014



FINDINGS: HEAVY DRINKING

Sex	Loup County	Nebraska	National	National rank	% change 2005-2012
Female	5.5	7.4	6.7	1703	+58.3
Male	14.1	12.7	9.9	2799	+67.5

Fig. 25: Female heavy drinking, 2012

prevalence (%), age-standardized, 2012

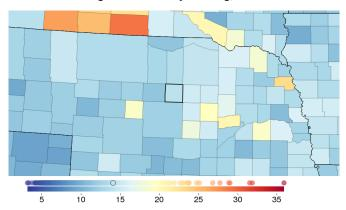
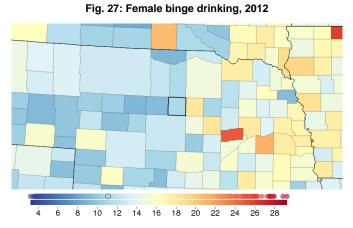


Fig. 26: Male heavy drinking, 2012

FINDINGS: BINGE DRINKING

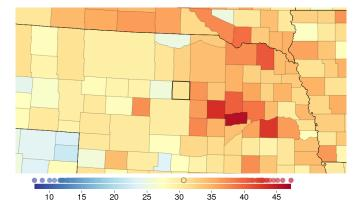
Sex	Loup County	Nebraska	National	National rank	% change 2002-2012
Female	11.1	16.0	12.4	1629	+15.0
Male	30.7	31.2	24.5	2602	+14.9

prevalence (%), age-standardized, 2012



..

Fig. 28: Male binge drinking, 2012

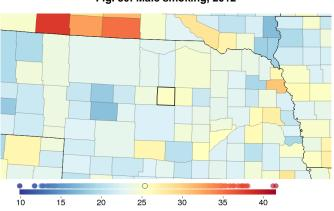


FINDINGS: SMOKING

Sex	Loup County	Nebraska	National	National rank	% change 1996-2012
Female	23.2	19.5	17.9	1984	+18.8
Male	25.4	22.6	22.2	1556	-4.5

prevalence (%), age-standardized, 2012

Fig. 29: Female smoking, 2012



FINDINGS: OBESITY

Sex	Loup County	Nebraska	National	National rank	% change 2001-2011
Female	36.0	36.5	36.1	866	+30.2
Male	36.0	36.1	33.8	997	+37.2

prevalence (%), age-standardized, 2011

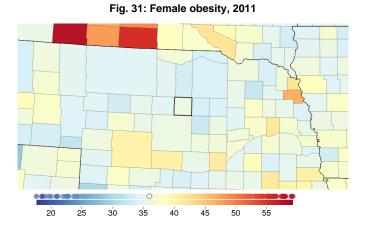


Fig. 32: Male obesity, 2011

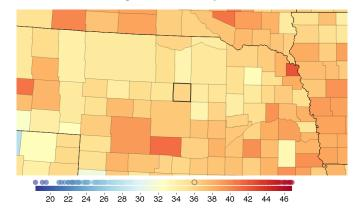


Fig. 30: Male smoking, 2012

FINDINGS: RECOMMENDED PHYSICAL ACTIVITY

Sex	Loup County	Nebraska	National	National rank	% change 2001-2011
Female	57.8	52.7	52.6	371	+5.0
Male	58.4	53.7	56.3	581	+7.6

prevalence (%), age-standardized, 2011

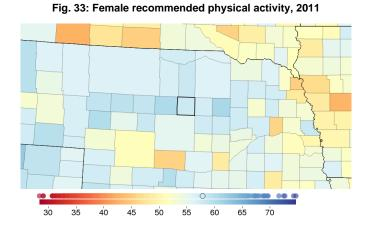
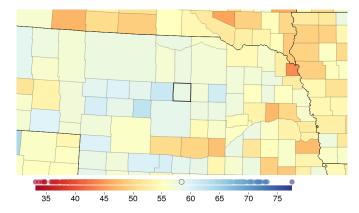


Fig. 34: Male recommended physical activity, 2011



CITATION:

Institute for Health Metrics and Evaluation (IHME), US County Profile: Loup County, Nebraska. Seattle, WA: IHME, 2016.

Institute for Health Metrics and Evaluation 2301 Fifth Ave., Suite 600 Seattle, WA 98121 USA Telephone: +1-206-897-2800 E-mail: engage@healthdata.org www.healthdata.org

