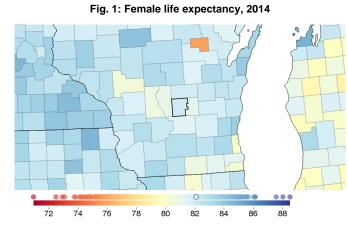
US COUNTY PERFORMANCE

The Institute for Health Metrics and Evaluation (IHME) at the University of Washington analyzed the performance of all 3,142 US counties or county-equivalents in terms of life expectancy at birth, mortality rates for select causes, alcohol use, smoking prevalence, obesity prevalence, and recommended physical activity using novel small area estimation techniques and the most up-to-date county-level information.

Explore more results using the interactive US Health Map data visualization (http://vizhub.healthdata.org/subnational/usa).

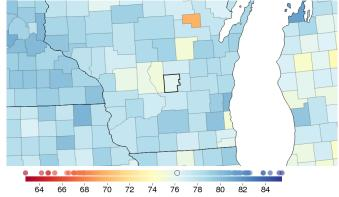
FINDINGS: LIFE EXPECTANCY

Sex	Marquette County	Wisconsin	National	National rank	% change 1980-2014
Female	82.1	81.9	81.5	618	+3.9
Male	76.2	77.7	76.7	1305	+6.6



life expectancy at birth (years), 2014

Fig. 2: Male life expectancy, 2014



FINDINGS: ALL-CAUSE MORTALITY

Sex	Marquette County	Wisconsin	National	National rank	% change 1980-2014
Female	627.7	645.7	667.8	611	-18.3
Male	954.2	895.4	930.1	1159	-25.6

Fig. 3: Female all-cause mortality, 2014

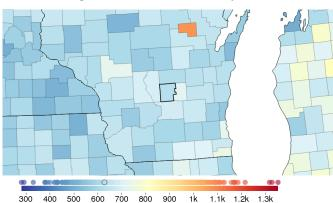
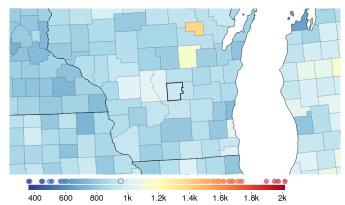


Fig. 4: Male all-cause mortality, 2014



FINDINGS: ISCHEMIC HEART DISEASE

Sex	Marquette County	Wisconsin	National	National rank	% change 1980-2014
Female	92.8	104.3	124.9	380	-61.1
Male	167.0	174.5	191.5	647	-60.9

rate per 100,000 population, age-standardized, 2014

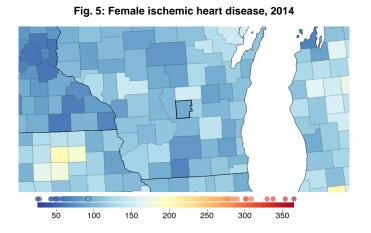


Fig. 6: Male ischemic heart disease, 2014 50 100 150 200 250 зóо 350 400 450 5Ó0

FINDINGS: CEREBROVASCULAR DISEASE (STROKE)

Sex	Marquette County	Wisconsin	National	National rank	% change 1980-2014
Female	44.4	45.9	47.4	760	-40.4
Male	46.9	47.7	48.8	978	-51.8

rate per 100,000 population, age-standardized, 2014

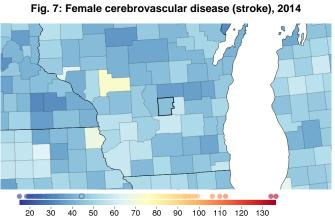
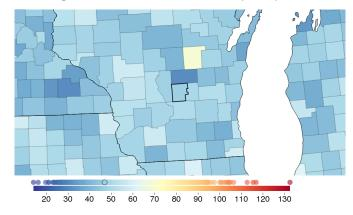
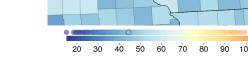


Fig. 8: Male cerebrovascular disease (stroke), 2014





FINDINGS: TRACHEAL, BRONCHUS, AND LUNG CANCER

Sex	Marquette County	Wisconsin	National	National rank	% change 1980-2014
Female	64.2	43.7	43.8	2854	+149.7
Male	85.4	63.0	67.6	1937	+6.0

rate per 100,000 population, age-standardized, 2014

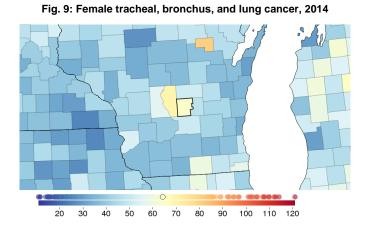
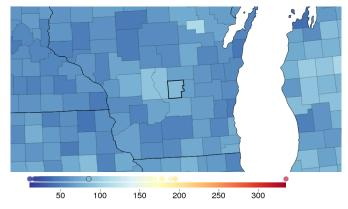


Fig. 10: Male tracheal, bronchus, and lung cancer, 2014



FINDINGS: BREAST CANCER

Sex	Marquette County	Wisconsin	National	National rank	% change 1980-2014
Female	23.0	23.3	25.9	608	-34.1
Male	0.3	0.3	0.3	1999	+0.7

rate per 100,000 population, age-standardized, 2014

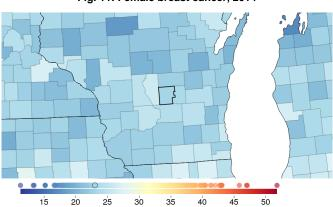


Fig. 11: Female breast cancer, 2014

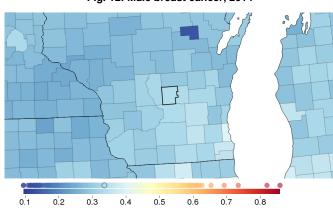
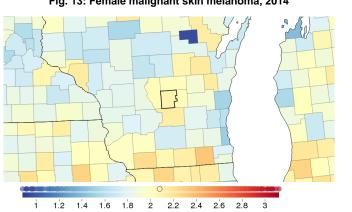


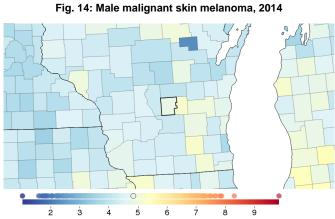
Fig. 12: Male breast cancer, 2014

FINDINGS: MALIGNANT SKIN MELANOMA

Sex	Marquette County	Wisconsin	National	National rank	% change 1980-2014
Female	2.1	1.8	1.9	1440	+4.0
Male	4.8	4.3	4.5	1526	+69.8

rate per 100,000 population, age-standardized, 2014





FINDINGS: DIABETES, UROGENITAL, BLOOD, AND ENDOCRINE DISEASES MORTALITY

Sex	Marquette County	Wisconsin	National	National rank	% change 1980-2014
Female	45.8	45.1	49.6	805	+22.8
Male	75.1	58.9	63.8	2072	+59.5

Fig. 15: Female diabetes, urogenital, blood, and endocrine diseases mortality, 2014

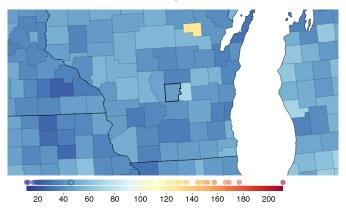
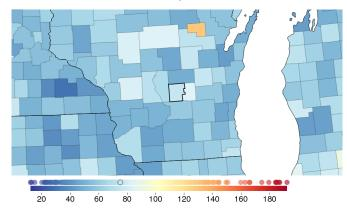


Fig. 16: Male diabetes, urogenital, blood, and endocrine diseases mortality, 2014

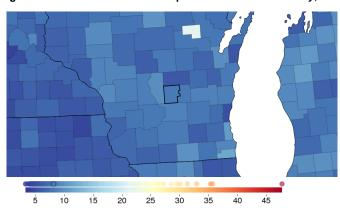


FINDINGS: SELF-HARM AND INTERPERSONAL VIOLENCE MORTALITY

Sex	Marquette County	Wisconsin	National	National rank	% change 1980-2014
Female	8.1	8.5	9.0	958	+23.2
Male	33.6	26.3	30.9	1684	+13.5

rate per 100,000 population, age-standardized, 2014

Fig. 17: Female self-harm and interpersonal violence mortality, 2014



FINDINGS: TRANSPORT INJURIES MORTALITY

Sex	Marquette County	Wisconsin	National	National rank	% change 1980-2014
Female	16.4	7.8	8.1	2188	-21.9
Male	32.3	17.6	19.8	1715	-37.1

20

40

60

80

100

120

140

160

180

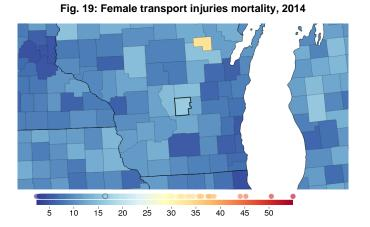


Fig. 20: Male transport injuries mortality, 2014

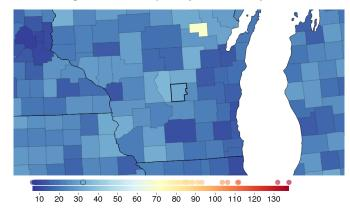


Fig. 18: Male self-harm and interpersonal violence mortality, 2014

FINDINGS: MENTAL AND SUBSTANCE USE DISORDERS MORTALITY

Sex	Marquette County	Wisconsin	National	National rank	% change 1980-2014
Female	9.2	8.4	8.2	1969	+430.6
Male	18.8	17.0	18.7	2080	+353.6

rate per 100,000 population, age-standardized, 2014

Fig. 21: Female mental and substance use disorders mortality, 2014

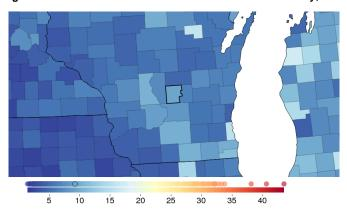
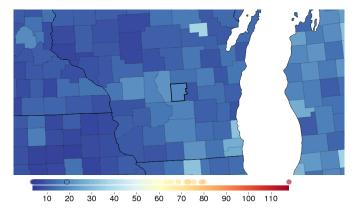


Fig. 22: Male mental and substance use disorders mortality, 2014



FINDINGS: CIRRHOSIS AND OTHER CHRONIC LIVER DISEASES MORTALITY

Sex	Marquette County	Wisconsin	National	National rank	% change 1980-2014
Female	8.3	10.4	11.8	239	-7.0
Male	18.1	16.8	22.2	896	-10.1

Fig. 23: Female cirrhosis and other chronic liver diseases mortality,

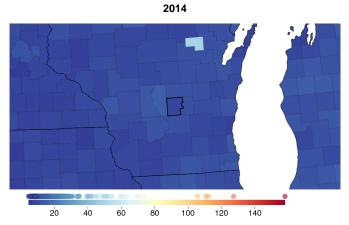
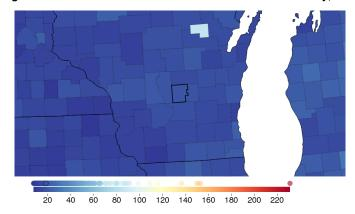


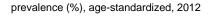
Fig. 24: Male cirrhosis and other chronic liver diseases mortality, 2014

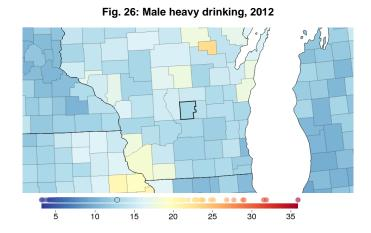


FINDINGS: HEAVY DRINKING

Sex	Marquette County	Wisconsin	National	National rank	% change 2005-2012
Female	8.5	10.4	6.7	2705	+8.6
Male	12.8	13.6	9.9	2511	-19.5

Fig. 25: Female heavy drinking, 2012

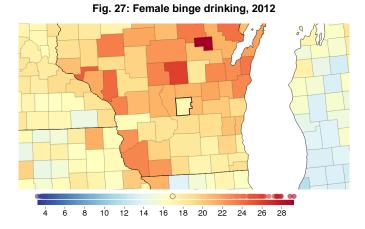




FINDINGS: BINGE DRINKING

Sex	Marquette County	Wisconsin	National	National rank	% change 2002-2012
Female	16.9	19.7	12.4	2802	-5.7
Male	31.3	32.7	24.5	2669	-22.6

prevalence (%), age-standardized, 2012



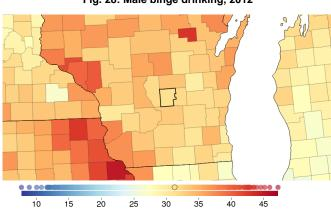


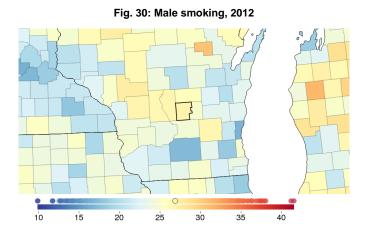
Fig. 28: Male binge drinking, 2012

FINDINGS: SMOKING

Sex	Marquette County	Wisconsin	National	National rank	% change 1996-2012
Female	25.8	19.5	17.9	2618	+2.0
Male	26.9	22.3	22.2	1938	-11.6

Fig. 29: Female smoking, 2012 10 15 20 25 зо 35 40

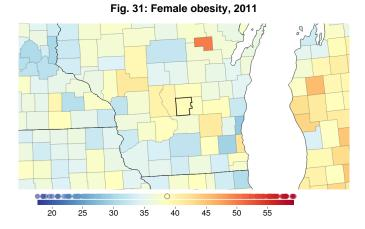
prevalence (%), age-standardized, 2012

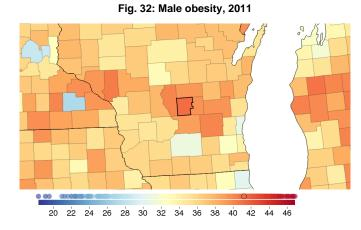


FINDINGS: OBESITY

Sex	Marquette County	Wisconsin	National	National rank	% change 2001-2011
Female	38.7	36.0	36.1	1596	+22.9
Male	41.2	35.2	33.8	2841	+32.4

prevalence (%), age-standardized, 2011

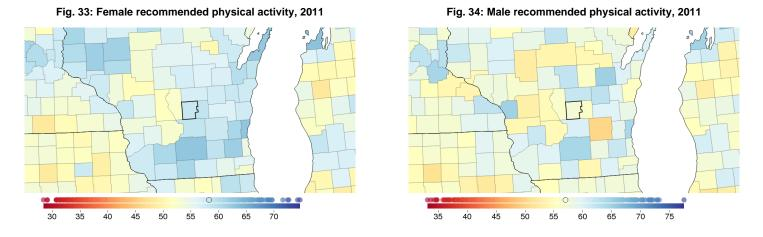




FINDINGS: RECOMMENDED PHYSICAL ACTIVITY

Sex	Marquette County	Wisconsin	National	National rank	% change 2001-2011
Female	58.3	57.7	52.6	329	+18.7
Male	57.0	59.5	56.3	811	+10.8

prevalence (%), age-standardized, 2011



CITATION:

Institute for Health Metrics and Evaluation (IHME), US County Profile: Marquette County, Wisconsin. Seattle, WA: IHME, 2016.

Institute for Health Metrics and Evaluation 2301 Fifth Ave., Suite 600 Seattle, WA 98121 USA Telephone: +1-206-897-2800 E-mail: engage@healthdata.org www.healthdata.org

