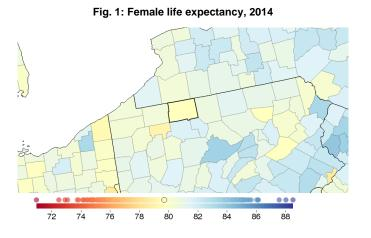
US COUNTY PERFORMANCE

The Institute for Health Metrics and Evaluation (IHME) at the University of Washington analyzed the performance of all 3,142 US counties or county-equivalents in terms of life expectancy at birth, mortality rates for select causes, alcohol use, smoking prevalence, obesity prevalence, and recommended physical activity using novel small area estimation techniques and the most up-to-date county-level information.

Explore more results using the interactive US Health Map data visualization (http://vizhub.healthdata.org/subnational/usa).

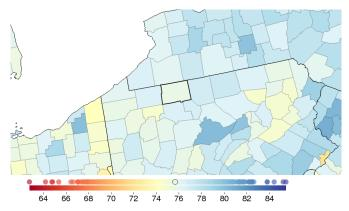
FINDINGS: LIFE EXPECTANCY

Sex	McKean County	Pennsylvania	National	National rank	% change 1980-2014
Female	79.7	81.1	81.5	1916	+3.3
Male	75.7	76.3	76.7	1564	+7.2



life expectancy at birth (years), 2014

Fig. 2: Male life expectancy, 2014



FINDINGS: ALL-CAUSE MORTALITY

Sex	McKean County	Pennsylvania	National	National rank	% change 1980-2014
Female	783.7	678.5	667.8	2069	-13.3
Male	1047.4	966.1	930.1	1811	-28.5

rate per 100,000 population, age-standardized, 2014

Fig. 3: Female all-cause mortality, 2014

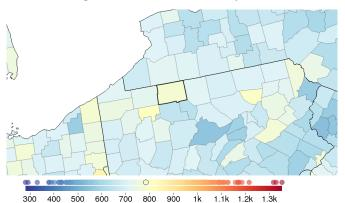
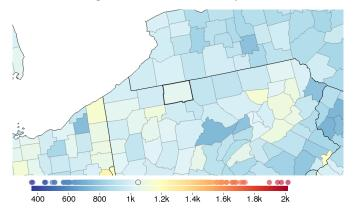


Fig. 4: Male all-cause mortality, 2014



FINDINGS: ISCHEMIC HEART DISEASE

Sex	McKean County	Pennsylvania	National	National rank	% change 1980-2014
Female	173.6	131.8	124.9	2552	-40.7
Male	243.8	203.1	191.5	2306	-56.5

rate per 100,000 population, age-standardized, 2014

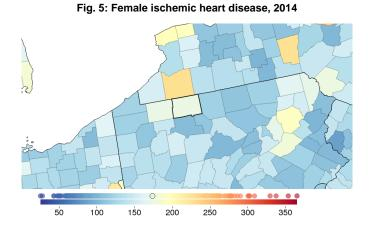
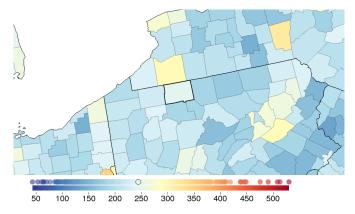


Fig. 6: Male ischemic heart disease, 2014



FINDINGS: CEREBROVASCULAR DISEASE (STROKE)

Sex	McKean County	Pennsylvania	National	National rank	% change 1980-2014
Female	46.3	49.0	47.4	950	-50.4
Male	52.4	50.8	48.8	1607	-46.1

rate per 100,000 population, age-standardized, 2014

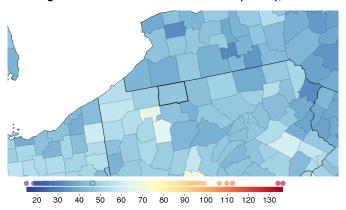


Fig. 7: Female cerebrovascular disease (stroke), 2014

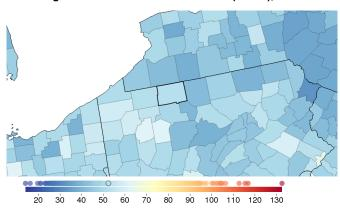


Fig. 8: Male cerebrovascular disease (stroke), 2014

FINDINGS: TRACHEAL, BRONCHUS, AND LUNG CANCER

Sex	McKean County	Pennsylvania	National	National rank	% change 1980-2014
Female	62.5	45.1	43.8	2771	+55.0
Male	79.2	72.7	67.6	1671	-20.9

rate per 100,000 population, age-standardized, 2014

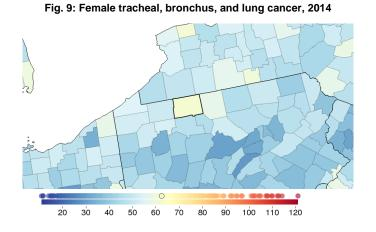
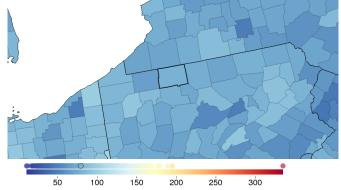


Fig. 10: Male tracheal, bronchus, and lung cancer, 2014



FINDINGS: BREAST CANCER

Sex	McKean County	Pennsylvania	National	National rank	% change 1980-2014
Female	27.1	27.1	25.9	1986	-33.7
Male	0.3	0.4	0.3	2107	-7.6

rate per 100,000 population, age-standardized, 2014

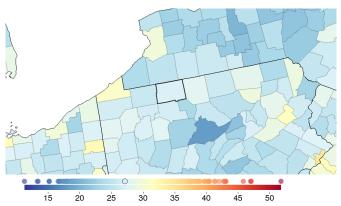


Fig. 11: Female breast cancer, 2014

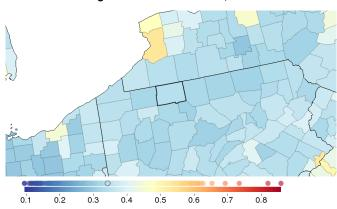
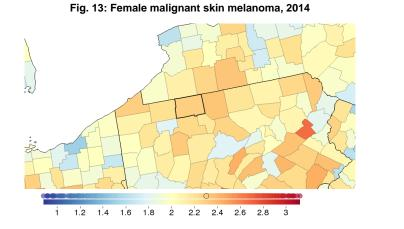


Fig. 12: Male breast cancer, 2014

FINDINGS: MALIGNANT SKIN MELANOMA

Sex	McKean County	Pennsylvania	National	National rank	% change 1980-2014
Female	2.3	2.1	1.9	2154	+13.8
Male	4.4	4.6	4.5	974	+32.8

rate per 100,000 population, age-standardized, 2014



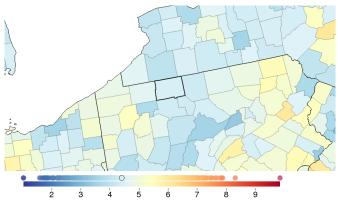


Fig. 14: Male malignant skin melanoma, 2014

FINDINGS: DIABETES, UROGENITAL, BLOOD, AND ENDOCRINE DISEASES MORTALITY

Sex	McKean County	Pennsylvania	National	National rank	% change 1980-2014
Female	60.5	50.7	49.6	1976	+53.6
Male	83.2	66.7	63.8	2509	+65.5

rate per 100,000 population, age-standardized, 2014

Fig. 15: Female diabetes, urogenital, blood, and endocrine diseases mortality, 2014

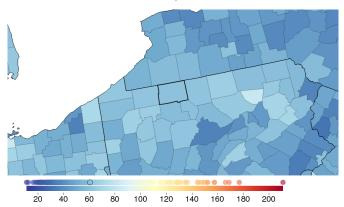
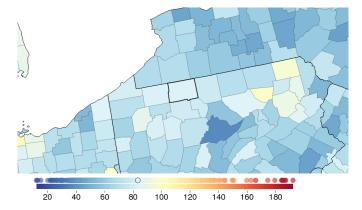


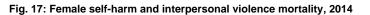
Fig. 16: Male diabetes, urogenital, blood, and endocrine diseases mortality, 2014



FINDINGS: SELF-HARM AND INTERPERSONAL VIOLENCE MORTALITY

Sex	McKean County	Pennsylvania	National	National rank	% change 1980-2014
Female	8.2	8.4	9.0	975	+9.8
Male	26.6	31.4	30.9	781	-0.8

rate per 100,000 population, age-standardized, 2014



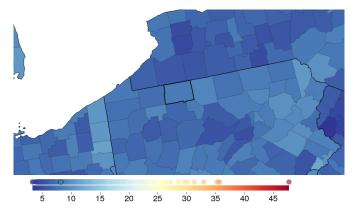
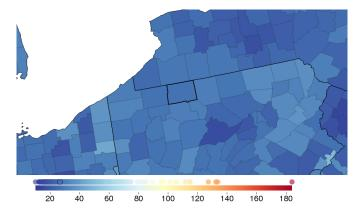


Fig. 18: Male self-harm and interpersonal violence mortality, 2014



FINDINGS: TRANSPORT INJURIES MORTALITY

Sex	McKean County	Pennsylvania	National	National rank	% change 1980-2014
Female	11.6	7.0	8.1	1159	-31.3
Male	23.8	17.3	19.8	888	-44.5

rate per 100,000 population, age-standardized, 2014

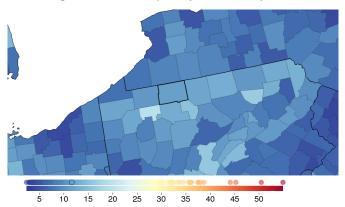


Fig. 19: Female transport injuries mortality, 2014

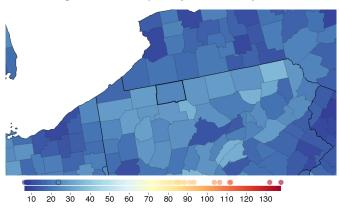


Fig. 20: Male transport injuries mortality, 2014

FINDINGS: MENTAL AND SUBSTANCE USE DISORDERS MORTALITY

Sex	McKean County	Pennsylvania	National	National rank	% change 1980-2014
Female	6.7	10.0	8.2	1166	+583.0
Male	21.2	23.3	18.7	2320	+840.5

rate per 100,000 population, age-standardized, 2014



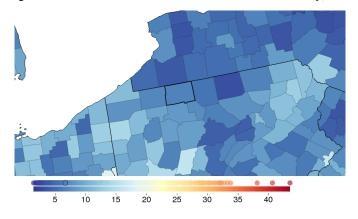
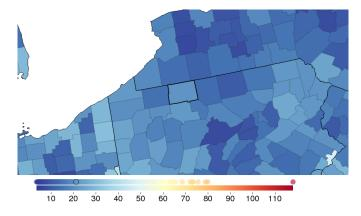


Fig. 22: Male mental and substance use disorders mortality, 2014



FINDINGS: CIRRHOSIS AND OTHER CHRONIC LIVER DISEASES MORTALITY

Sex	McKean County	Pennsylvania	National	National rank	% change 1980-2014
Female	11.2	11.2	11.8	1111	+6.2
Male	19.4	20.6	22.2	1100	-26.2

rate per 100,000 population, age-standardized, 2014

Fig. 23: Female cirrhosis and other chronic liver diseases mortality,

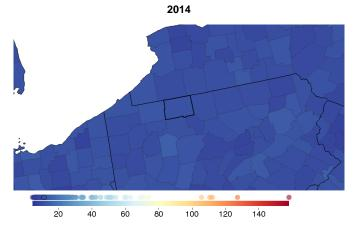
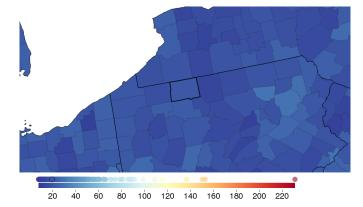


Fig. 24: Male cirrhosis and other chronic liver diseases mortality, 2014



FINDINGS: HEAVY DRINKING

Sex	McKean County	Pennsylvania	National	National rank	% change 2005-2012
Female	5.7	5.9	6.7	1816	+29.7
Male	12.9	10.3	9.9	2537	+26.1

prevalence (%), age-standardized, 2012

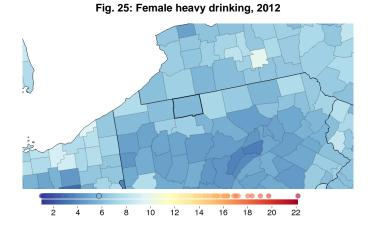
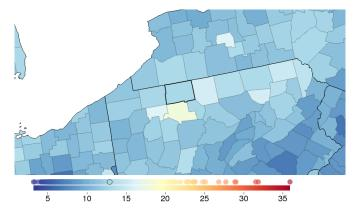


Fig. 26: Male heavy drinking, 2012



FINDINGS: BINGE DRINKING

Sex	McKean County	Pennsylvania	National	National rank	% change 2002-2012
Female	13.4	13.3	12.4	2184	-0.6
Male	27.6	27.1	24.5	2176	-5.5

prevalence (%), age-standardized, 2012

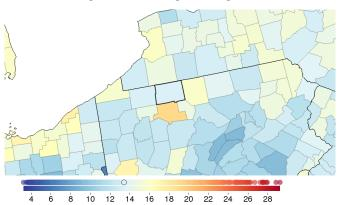
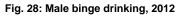
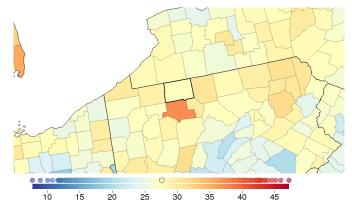


Fig. 27: Female binge drinking, 2012



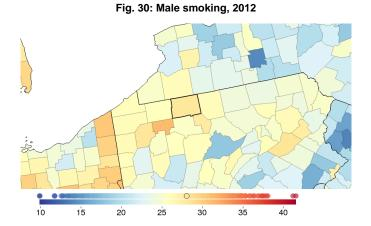


FINDINGS: SMOKING

Sex	McKean County	Pennsylvania	National	National rank	% change 1996-2012
Female	26.5	20.8	17.9	2736	+1.9
Male	28.0	23.4	22.2	2213	-5.3

10 15 20 25 зо 35 40

prevalence (%), age-standardized, 2012



FINDINGS: OBESITY

Sex	McKean County	Pennsylvania	National	National rank	% change 2001-2011
Female	36.6	37.6	36.1	1052	+22.2
Male	37.8	35.3	33.8	1741	+31.9

prevalence (%), age-standardized, 2011

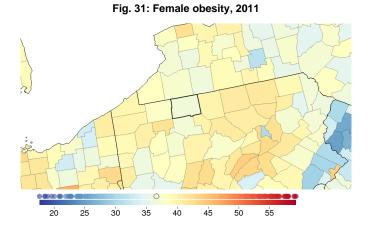
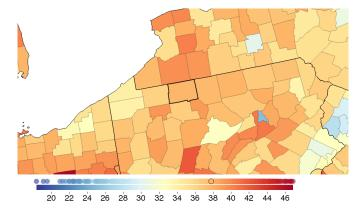
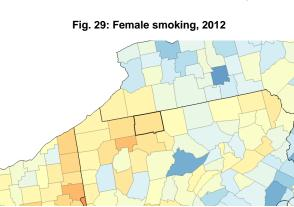


Fig. 32: Male obesity, 2011

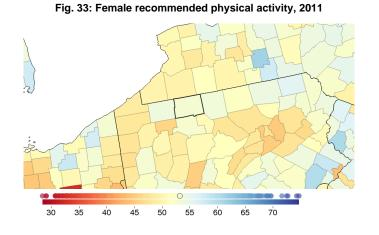


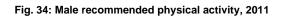


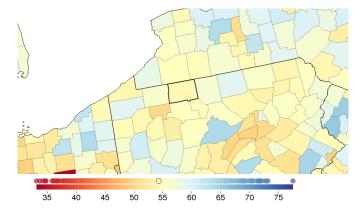
FINDINGS: RECOMMENDED PHYSICAL ACTIVITY

Sex	McKean County	Pennsylvania	National	National rank	% change 2001-2011
Female	53.2	51.2	52.6	1042	+9.7
Male	54.3	55.8	56.3	1391	-3.5

prevalence (%), age-standardized, 2011







CITATION:

Institute for Health Metrics and Evaluation (IHME), US County Profile: McKean County, Pennsylvania. Seattle, WA: IHME, 2016.

Institute for Health Metrics and Evaluation 2301 Fifth Ave., Suite 600 Seattle, WA 98121 USA Telephone: +1-206-897-2800 E-mail: engage@healthdata.org www.healthdata.org

