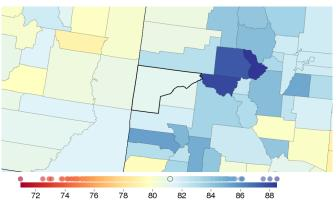
# US COUNTY PERFORMANCE

The Institute for Health Metrics and Evaluation (IHME) at the University of Washington analyzed the performance of all 3,142 US counties or county-equivalents in terms of life expectancy at birth, mortality rates for select causes, alcohol use, smoking prevalence, obesity prevalence, and recommended physical activity using novel small area estimation techniques and the most up-to-date county-level information.

Explore more results using the interactive US Health Map data visualization (http://vizhub.healthdata.org/subnational/usa).

# FINDINGS: LIFE EXPECTANCY

Sex	Mesa County	Colorado	National	National rank	% change 1980-2014
Female	81.2	82.2	81.5	1077	+3.3
Male	76.4	78.2	76.7	1206	+7.2



life expectancy at birth (years), 2014

64 66 68 70 72 74 76 78 80 82 84

Fig. 2: Male life expectancy, 2014

### Fig. 1: Female life expectancy, 2014

# FINDINGS: ALL-CAUSE MORTALITY

Sex	Mesa County	Colorado	National	National rank	% change 1980-2014
Female	673.7	620.2	667.8	1028	-14.1
Male	947.6	842.0	930.1	1126	-27.7

rate per 100,000 population, age-standardized, 2014

Fig. 3: Female all-cause mortality, 2014

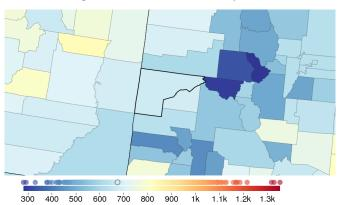
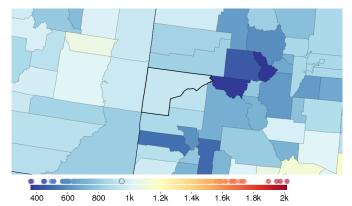


Fig. 4: Male all-cause mortality, 2014

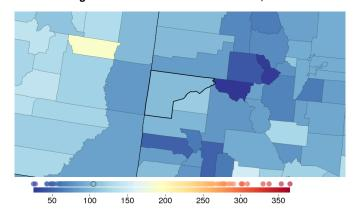


# FINDINGS: ISCHEMIC HEART DISEASE

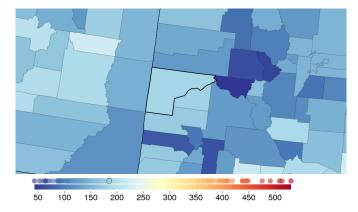
Sex	Mesa County	Colorado	National	National rank	% change 1980-2014
Female	104.7	91.9	124.9	687	-44.4
Male	184.9	145.1	191.5	1020	-50.7

rate per 100,000 population, age-standardized, 2014

Fig. 5: Female ischemic heart disease, 2014



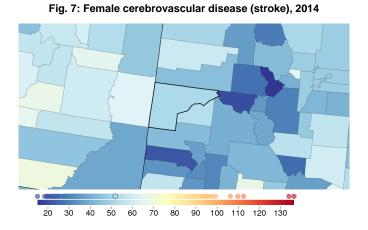




# FINDINGS: CEREBROVASCULAR DISEASE (STROKE)

Sex	Mesa County	Colorado	National	National rank	% change 1980-2014
Female	51.9	48.9	47.4	1635	-18.6
Male	49.7	44.3	48.8	1325	-29.9

rate per 100,000 population, age-standardized, 2014



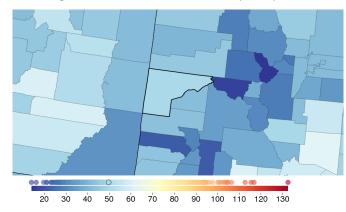


Fig. 8: Male cerebrovascular disease (stroke), 2014

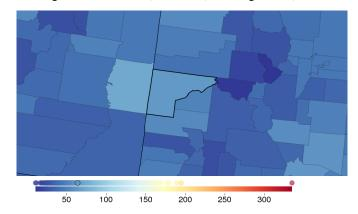
# FINDINGS: TRACHEAL, BRONCHUS, AND LUNG CANCER

Sex	Mesa County	Colorado	National	National rank	% change 1980-2014
Female	45.2	34.5	43.8	1314	+57.9
Male	63.8	44.8	67.6	922	-31.3

rate per 100,000 population, age-standardized, 2014

Fig. 9: Female tracheal, bronchus, and lung cancer, 2014

Fig. 10: Male tracheal, bronchus, and lung cancer, 2014



### FINDINGS: BREAST CANCER

Sex	Mesa County	Colorado	National	National rank	% change 1980-2014
Female	24.9	22.4	25.9	1242	-21.2
Male	0.3	0.3	0.3	1636	-4.3

rate per 100,000 population, age-standardized, 2014

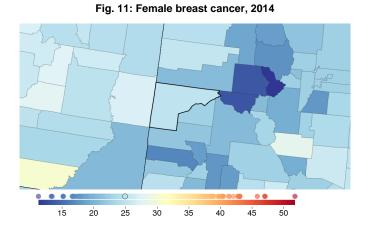
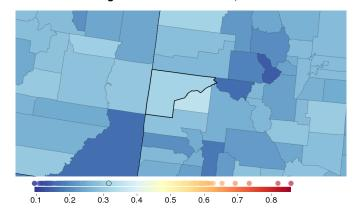


Fig. 12: Male breast cancer, 2014

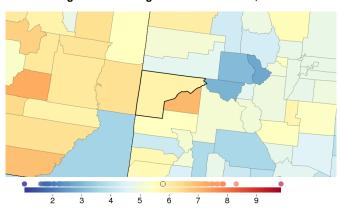


# FINDINGS: MALIGNANT SKIN MELANOMA

Sex	Mesa County	Colorado	National	National rank	% change 1980-2014
Female	2.7	2.2	1.9	2942	+15.2
Male	5.8	4.9	4.5	2550	+38.6

rate per 100,000 population, age-standardized, 2014

Fig. 13: Female malignant skin melanoma, 2014

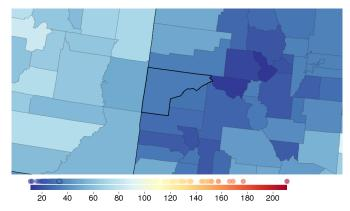


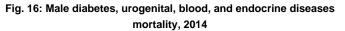
# FINDINGS: DIABETES, UROGENITAL, BLOOD, AND ENDOCRINE DISEASES MORTALITY

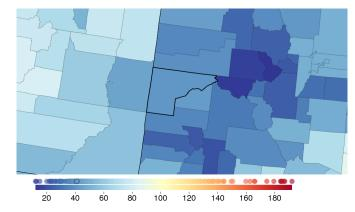
Sex	Mesa County	Colorado	National	National rank	% change 1980-2014
Female	33.6	36.0	49.6	138	-5.2
Male	40.9	47.0	63.8	89	+0.6

rate per 100,000 population, age-standardized, 2014

Fig. 15: Female diabetes, urogenital, blood, and endocrine diseases mortality, 2014





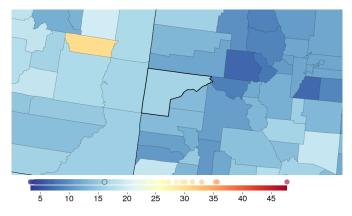


# FINDINGS: SELF-HARM AND INTERPERSONAL VIOLENCE MORTALITY

Sex	Mesa County	Colorado	National	National rank	% change 1980-2014
Female	16.1	11.9	9.0	3004	+22.2
Male	48.4	35.7	30.9	2854	+4.0

rate per 100,000 population, age-standardized, 2014

#### Fig. 17: Female self-harm and interpersonal violence mortality, 2014



# FINDINGS: TRANSPORT INJURIES MORTALITY

Sex	Mesa County	Colorado	National	National rank	% change 1980-2014
Female	9.2	7.8	8.1	655	-49.3
Male	21.9	18.0	19.8	722	-61.2

rate per 100,000 population, age-standardized, 2014

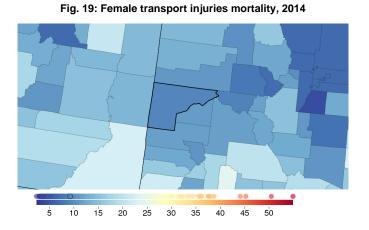


Fig. 20: Male transport injuries mortality, 2014

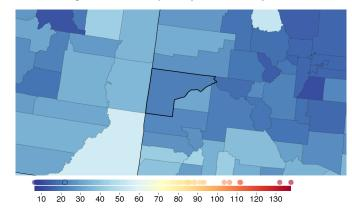
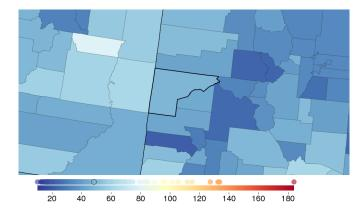


Fig. 18: Male self-harm and interpersonal violence mortality, 2014



# FINDINGS: MENTAL AND SUBSTANCE USE DISORDERS MORTALITY

Sex	Mesa County	Colorado	National	National rank	% change 1980-2014
Female	11.8	9.9	8.2	2484	+411.5
Male	28.1	19.8	18.7	2797	+314.3

rate per 100,000 population, age-standardized, 2014



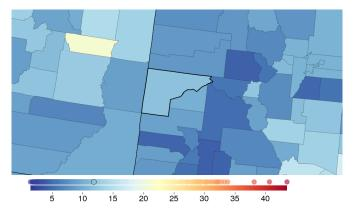
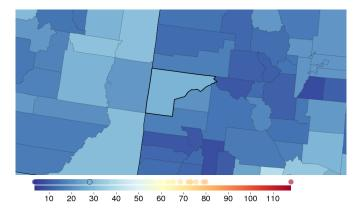


Fig. 22: Male mental and substance use disorders mortality, 2014

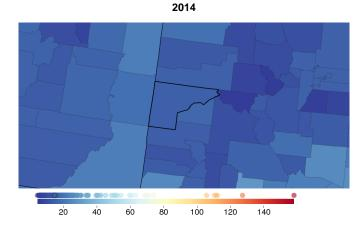


### FINDINGS: CIRRHOSIS AND OTHER CHRONIC LIVER DISEASES MORTALITY

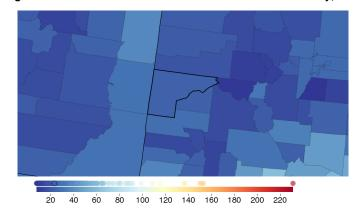
Sex	Mesa County	Colorado	National	National rank	% change 1980-2014
Female	14.7	14.3	11.8	2269	+28.3
Male	23.0	23.8	22.2	1695	+24.3

rate per 100,000 population, age-standardized, 2014

Fig. 23: Female cirrhosis and other chronic liver diseases mortality,



#### Fig. 24: Male cirrhosis and other chronic liver diseases mortality, 2014

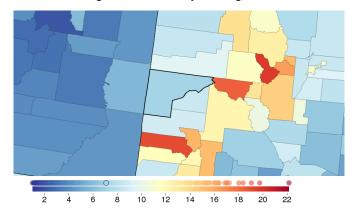


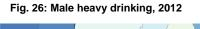
# FINDINGS: HEAVY DRINKING

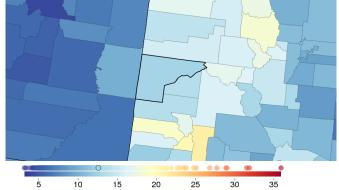
Sex	Mesa County	Colorado	National	National rank	% change 2005-2012
Female	7.1	8.8	6.7	2320	+33.8
Male	12.6	10.5	9.9	2439	+12.3

prevalence (%), age-standardized, 2012

Fig. 25: Female heavy drinking, 2012



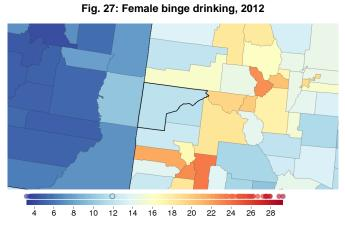




### FINDINGS: BINGE DRINKING

Sex	Mesa County	Colorado	National	National rank	% change 2002-2012
Female	11.9	14.6	12.4	1844	-8.9
Male	27.2	25.9	24.5	2101	+2.8

prevalence (%), age-standardized, 2012



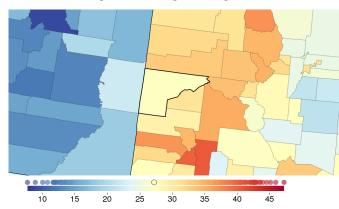


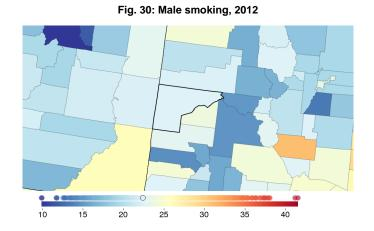
Fig. 28: Male binge drinking, 2012

# FINDINGS: SMOKING

Sex	Mesa County	Colorado	National	National rank	% change 1996-2012
Female	20.8	16.9	17.9	1242	-11.2
Male	22.4	20.1	22.2	670	-20.3

prevalence (%), age-standardized, 2012

Fig. 29: Female smoking, 2012 . 10 15 20 25 зо 35 40



# FINDINGS: OBESITY

Sex	Mesa County	Colorado	National	National rank	% change 2001-2011
Female	27.0	27.7	36.1	58	+20.0
Male	29.8	26.8	33.8	137	+30.9

prevalence (%), age-standardized, 2011

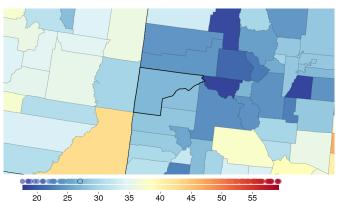


Fig. 31: Female obesity, 2011

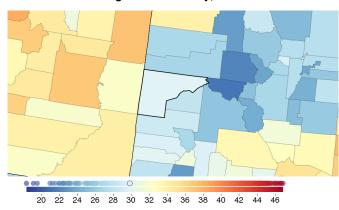


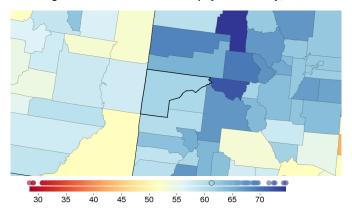
Fig. 32: Male obesity, 2011

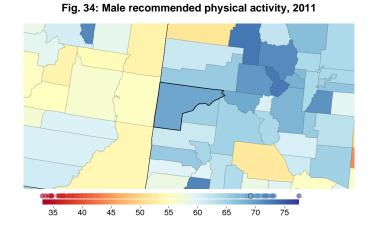
# FINDINGS: RECOMMENDED PHYSICAL ACTIVITY

Sex	Mesa County	Colorado	National	National rank	% change 2001-2011
Female	61.3	62.7	52.6	142	+10.2
Male	69.1	64.7	56.3	21	+6.9

prevalence (%), age-standardized, 2011

Fig. 33: Female recommended physical activity, 2011





### **CITATION:**

Institute for Health Metrics and Evaluation (IHME), US County Profile: Mesa County, Colorado. Seattle, WA: IHME, 2016.

Institute for Health Metrics and Evaluation 2301 Fifth Ave., Suite 600 Seattle, WA 98121 USA Telephone: +1-206-897-2800 E-mail: engage@healthdata.org www.healthdata.org

