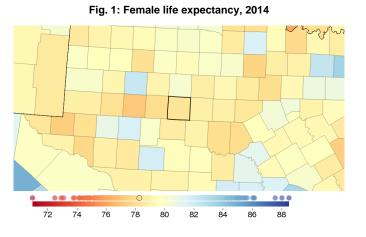
US COUNTY PERFORMANCE

The Institute for Health Metrics and Evaluation (IHME) at the University of Washington analyzed the performance of all 3,142 US counties or county-equivalents in terms of life expectancy at birth, mortality rates for select causes, alcohol use, smoking prevalence, obesity prevalence, and recommended physical activity using novel small area estimation techniques and the most up-to-date county-level information.

Explore more results using the interactive US Health Map data visualization (http://vizhub.healthdata.org/subnational/usa).

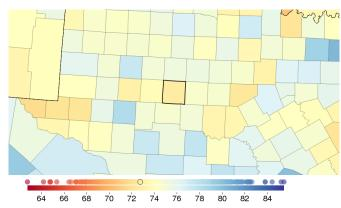
FINDINGS: LIFE EXPECTANCY

Sex	Nolan County	Texas	National	National rank	% change 1980-2014
Female	78.3	80.8	81.5	2544	+0.3
Male	72.7	76.2	76.7	2588	+4.2



life expectancy at birth (years), 2014

Fig. 2: Male life expectancy, 2014



FINDINGS: ALL-CAUSE MORTALITY

Sex	Nolan County	Texas	National	National rank	% change 1980-2014
Female	859.8	694.2	667.8	2603	+8.4
Male	1249.3	954.8	930.1	2690	-13.3

rate per 100,000 population, age-standardized, 2014

Fig. 3: Female all-cause mortality, 2014

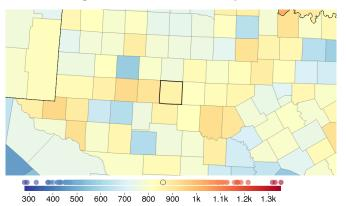
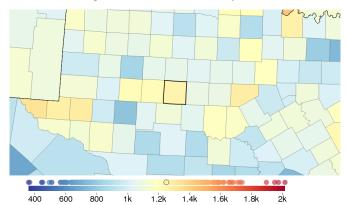


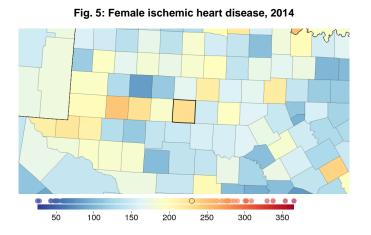
Fig. 4: Male all-cause mortality, 2014

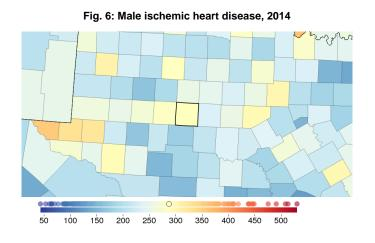


FINDINGS: ISCHEMIC HEART DISEASE

Sex	Nolan County	Texas	National	National rank	% change 1980-2014
Female	229.6	127.2	124.9	3060	+5.2
Male	287.0	197.7	191.5	2810	-37.6

rate per 100,000 population, age-standardized, 2014





FINDINGS: CEREBROVASCULAR DISEASE (STROKE)

Sex	Nolan County	Texas	National	National rank	% change 1980-2014
Female	56.0	52.0	47.4	2065	-31.0
Male	60.6	54.0	48.8	2410	-47.1

rate per 100,000 population, age-standardized, 2014

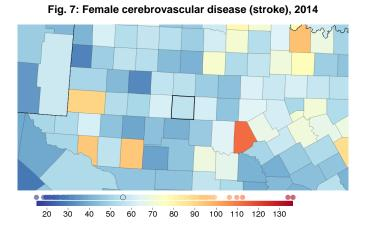
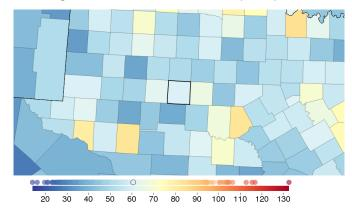


Fig. 8: Male cerebrovascular disease (stroke), 2014



FINDINGS: TRACHEAL, BRONCHUS, AND LUNG CANCER

Sex	Nolan County	Texas	National	National rank	% change 1980-2014
Female	52.2	38.4	43.8	2070	+52.2
Male	93.2	62.9	67.6	2233	-20.8

rate per 100,000 population, age-standardized, 2014

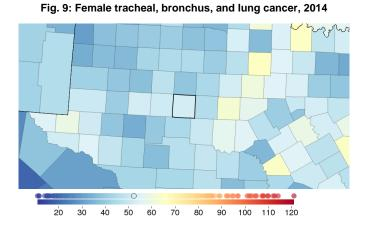
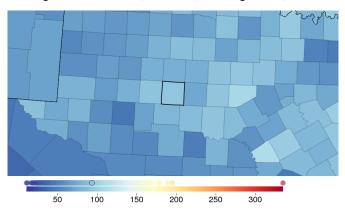


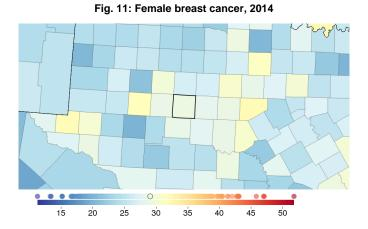
Fig. 10: Male tracheal, bronchus, and lung cancer, 2014



FINDINGS: BREAST CANCER

Sex	Nolan County	Texas	National	National rank	% change 1980-2014
Female	29.1	25.6	25.9	2484	-8.2
Male	0.3	0.3	0.3	1715	-7.5

rate per 100,000 population, age-standardized, 2014



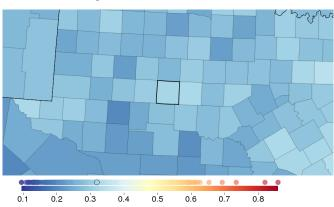
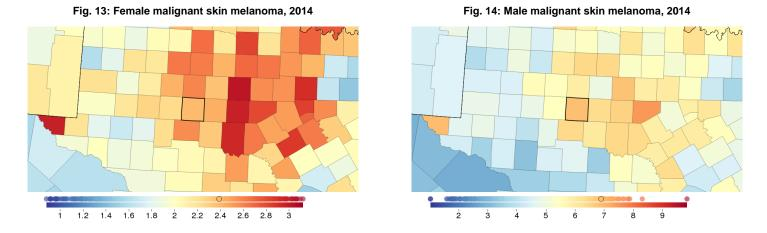


Fig. 12: Male breast cancer, 2014

FINDINGS: MALIGNANT SKIN MELANOMA

Sex	Nolan County	Texas	National	National rank	% change 1980-2014
Female	2.4	1.6	1.9	2393	-6.6
Male	6.9	4.0	4.5	3088	+40.9

rate per 100,000 population, age-standardized, 2014



FINDINGS: DIABETES, UROGENITAL, BLOOD, AND ENDOCRINE DISEASES MORTALITY

Sex	Nolan County	Texas	National	National rank	% change 1980-2014
Female	56.8	55.9	49.6	1695	+46.2
Male	91.7	66.9	63.8	2781	+81.5

rate per 100,000 population, age-standardized, 2014

Fig. 15: Female diabetes, urogenital, blood, and endocrine diseases mortality, 2014

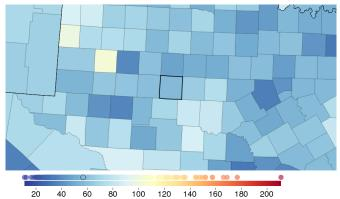
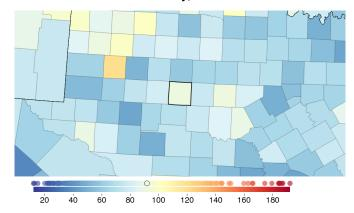


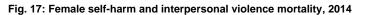
Fig. 16: Male diabetes, urogenital, blood, and endocrine diseases mortality, 2014



FINDINGS: SELF-HARM AND INTERPERSONAL VIOLENCE MORTALITY

Sex	Nolan County	Texas	National	National rank	% change 1980-2014
Female	9.3	8.4	9.0	1464	-15.3
Male	35.5	28.8	30.9	1928	-10.2

rate per 100,000 population, age-standardized, 2014



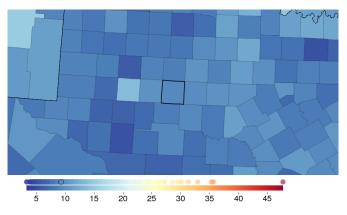
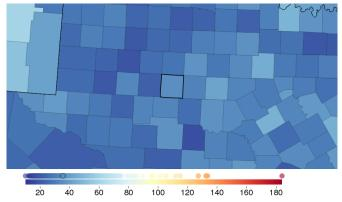


Fig. 18: Male self-harm and interpersonal violence mortality, 2014



FINDINGS: TRANSPORT INJURIES MORTALITY

Sex	Nolan County	Texas	National	National rank	% change 1980-2014
Female	15.4	9.5	8.1	1985	-10.2
Male	39.5	24.3	19.8	2323	-27.2

rate per 100,000 population, age-standardized, 2014

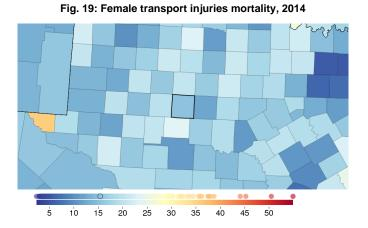
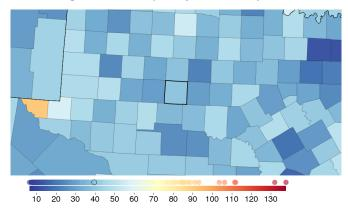


Fig. 20: Male transport injuries mortality, 2014



FINDINGS: MENTAL AND SUBSTANCE USE DISORDERS MORTALITY

Sex	Nolan County	Texas	National	National rank	% change 1980-2014
Female	10.0	6.4	8.2	2160	+522.9
Male	23.4	13.9	18.7	2532	+220.8

rate per 100,000 population, age-standardized, 2014



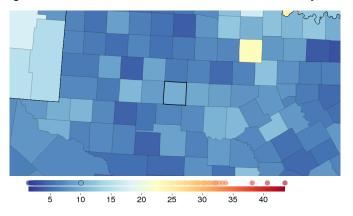
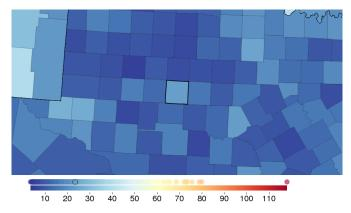


Fig. 22: Male mental and substance use disorders mortality, 2014



FINDINGS: CIRRHOSIS AND OTHER CHRONIC LIVER DISEASES MORTALITY

Sex	Nolan County	Texas	National	National rank	% change 1980-2014
Female	17.4	14.5	11.8	2747	+92.2
Male	41.0	27.7	22.2	3011	+80.1

rate per 100,000 population, age-standardized, 2014

Fig. 23: Female cirrhosis and other chronic liver diseases mortality,

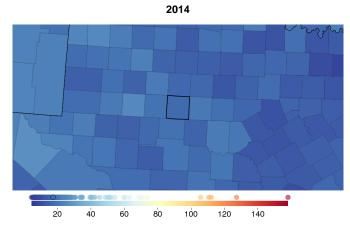
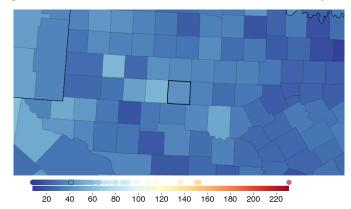


Fig. 24: Male cirrhosis and other chronic liver diseases mortality, 2014



FINDINGS: HEAVY DRINKING

Sex	Nolan County	Texas	National	National rank	% change 2005-2012
Female	3.6	5.3	6.7	767	+4.1
Male	8.8	9.5	9.9	926	-2.6

prevalence (%), age-standardized, 2012

Fig. 25: Female heavy drinking, 2012

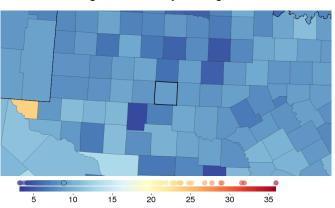


Fig. 26: Male heavy drinking, 2012

FINDINGS: BINGE DRINKING

4 6

8 10 12 14 16 18 20 22

Sex	Nolan County	Texas	National	National rank	% change 2002-2012
Female	9.0	10.8	12.4	1114	+11.2
Male	23.6	24.5	24.5	1454	+1.2

prevalence (%), age-standardized, 2012

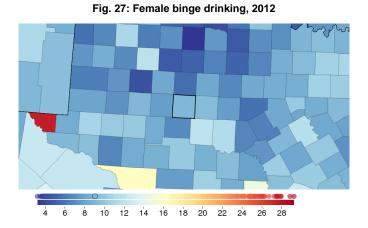
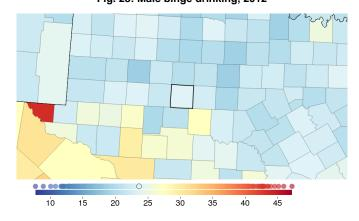


Fig. 28: Male binge drinking, 2012

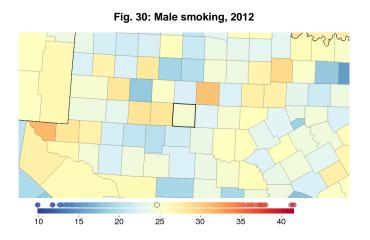


FINDINGS: SMOKING

Sex	Nolan County	Texas	National	National rank	% change 1996-2012
Female	20.3	15.1	17.9	1105	-12.6
Male	24.6	22.1	22.2	1336	-15.3

prevalence (%), age-standardized, 2012

No 0 10 15 20 25 зо 35 40



FINDINGS: OBESITY

Sex	Nolan County	Texas	National	National rank	% change 2001-2011
Female	40.1	38.9	36.1	1941	+20.2
Male	37.8	36.0	33.8	1751	+28.8

prevalence (%), age-standardized, 2011

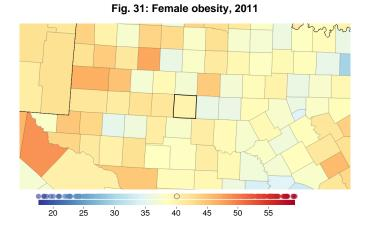
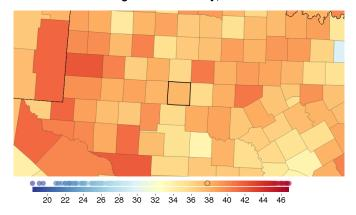
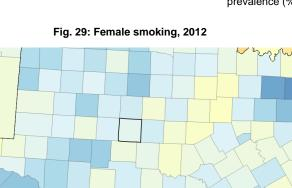


Fig. 32: Male obesity, 2011





FINDINGS: RECOMMENDED PHYSICAL ACTIVITY

Sex	Nolan County	Texas	National	National rank	% change 2001-2011
Female	46.5	49.5	52.6	2125	+18.6
Male	48.9	54.1	56.3	2375	-2.5

prevalence (%), age-standardized, 2011

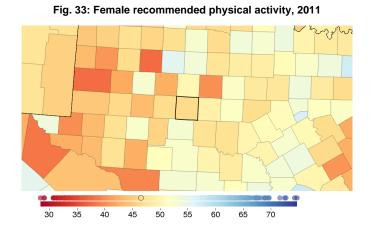
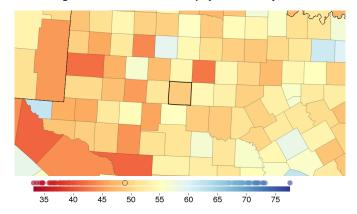


Fig. 34: Male recommended physical activity, 2011



CITATION:

Institute for Health Metrics and Evaluation (IHME), US County Profile: Nolan County, Texas. Seattle, WA: IHME, 2016.

Institute for Health Metrics and Evaluation 2301 Fifth Ave., Suite 600 Seattle, WA 98121 USA Telephone: +1-206-897-2800 E-mail: engage@healthdata.org www.healthdata.org

