COUNTY PROFILE: Ouachita Parish, Louisiana

US COUNTY PERFORMANCE

The Institute for Health Metrics and Evaluation (IHME) at the University of Washington analyzed the performance of all 3,142 US counties or county-equivalents in terms of life expectancy at birth, mortality rates for select causes, alcohol use, smoking prevalence, obesity prevalence, and recommended physical activity using novel small area estimation techniques and the most up-to-date county-level information.

Explore more results using the interactive US Health Map data visualization (http://vizhub.healthdata.org/subnational/usa).

FINDINGS: LIFE EXPECTANCY

% change 1980-2014	National rank	National	Louisiana	Ouachita Parish	Sex
+2.1	2660	81.5	78.6	78.0	Female
+5.2	2565	76.7	73.1	72.8	Male

life expectancy at birth (years), 2014

Fig. 1: Female life expectancy, 2014

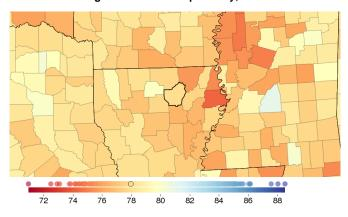
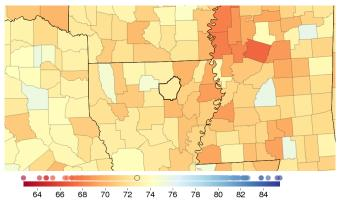


Fig. 2: Male life expectancy, 2014



FINDINGS: ALL-CAUSE MORTALITY

Sex	Ouachita Parish	Louisiana	National	National rank	% change 1980-2014
Female	875.7	817.9	667.8	2699	-3.9
Male	1212.0	1161.0	930.1	2591	-17.3

Fig. 3: Female all-cause mortality, 2014

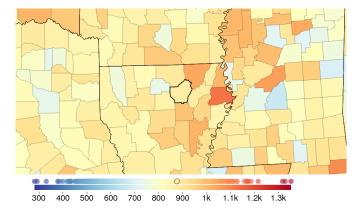
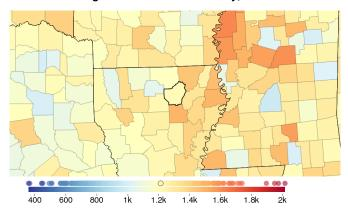


Fig. 4: Male all-cause mortality, 2014



FINDINGS: ISCHEMIC HEART DISEASE

% change 1980-2014	National rank	National	Louisiana	Ouachita Parish	Sex
-69.7	294	124.9	149.8	88.0	Female
-73.3	128	191.5	234.0	130.7	Male

rate per 100,000 population, age-standardized, 2014

Fig. 5: Female ischemic heart disease, 2014

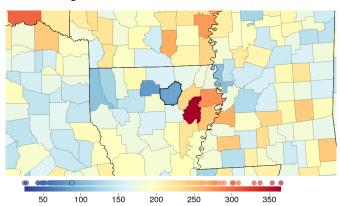


Fig. 6: Male ischemic heart disease, 2014

450

FINDINGS: CEREBROVASCULAR DISEASE (STROKE)

% change 1980-2014	National rank	National	Louisiana	Ouachita Parish	Sex
-47.1	1425	47.4	53.5	50.0	Female
-52.7	1346	48.8	56.9	49.9	Male

Fig. 7: Female cerebrovascular disease (stroke), 2014

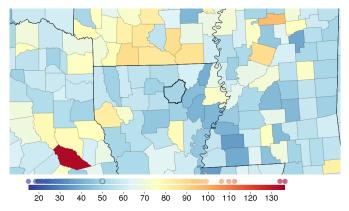
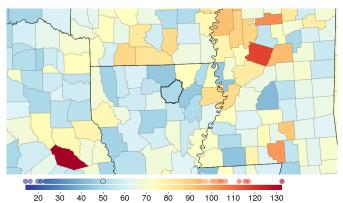


Fig. 8: Male cerebrovascular disease (stroke), 2014

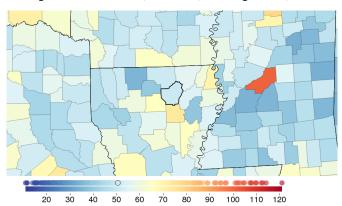


FINDINGS: TRACHEAL, BRONCHUS, AND LUNG CANCER

Sex	Ouachita Parish	Louisiana	National	National rank	% change 1980-2014
Female	50.5	50.3	43.8	1887	+19.1
Male	94.5	89.7	67.6	2276	-33.5

rate per 100,000 population, age-standardized, 2014

Fig. 9: Female tracheal, bronchus, and lung cancer, 2014



100

150

Fig. 10: Male tracheal, bronchus, and lung cancer, 2014

FINDINGS: BREAST CANCER

% change 1980-2014	National rank	National	Louisiana	Ouachita Parish	Sex
-3.9	3044	25.9	31.7	34.8	Female
-8.9	2920	0.3	0.5	0.5	Male

Fig. 11: Female breast cancer, 2014

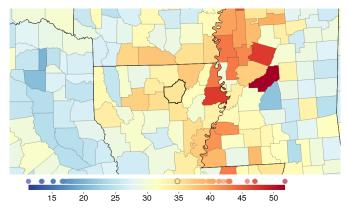
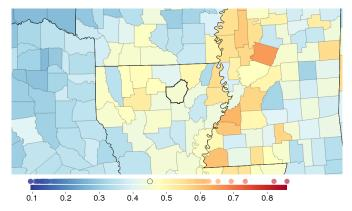


Fig. 12: Male breast cancer, 2014



FINDINGS: MALIGNANT SKIN MELANOMA

Sex	Ouachita Parish	Louisiana	National	National rank	% change 1980-2014
Female	1.3	1.5	1.9	97	-27.9
Male	3.8	3.7	4.5	468	+12.6

rate per 100,000 population, age-standardized, 2014

Fig. 13: Female malignant skin melanoma, 2014

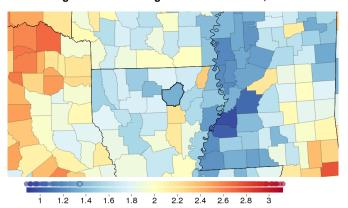


Fig. 14: Male malignant skin melanoma, 2014

FINDINGS: DIABETES, UROGENITAL, BLOOD, AND ENDOCRINE DISEASES MORTALITY

% change 1980-2014	National rank	National	Louisiana	Ouachita Parish	Sex
+102.5	3125	49.6	73.7	129.0	Female
+174.8	3137	63.8	88.9	184.2	Male

Fig. 15: Female diabetes, urogenital, blood, and endocrine diseases mortality, 2014

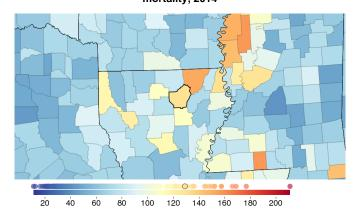
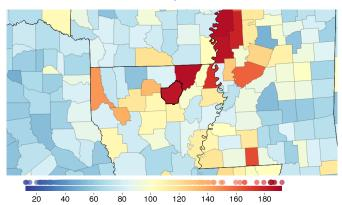


Fig. 16: Male diabetes, urogenital, blood, and endocrine diseases mortality, 2014



FINDINGS: SELF-HARM AND INTERPERSONAL VIOLENCE MORTALITY

% change 1980-2014	National rank	National	Louisiana	Ouachita Parish	Sex
-6.7	2106	9.0	11.8	11.0	Female
-24.8	1589	30.9	44.0	32.9	Male

rate per 100,000 population, age-standardized, 2014

Fig. 17: Female self-harm and interpersonal violence mortality, 2014

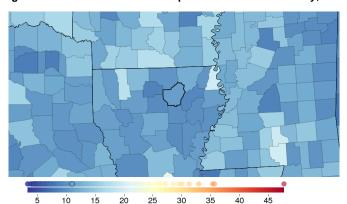


Fig. 18: Male self-harm and interpersonal violence mortality, 2014

FINDINGS: TRANSPORT INJURIES MORTALITY

% change 1980-2014	National rank	National	Louisiana	Ouachita Parish	Sex
-9.5	1185	8.1	12.7	11.7	Female
-11.0	1686	19.8	32.0	31.9	Male

Fig. 19: Female transport injuries mortality, 2014

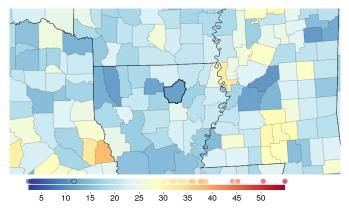
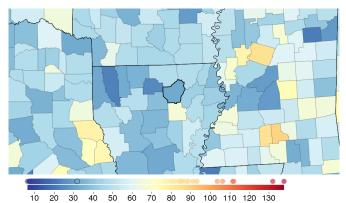


Fig. 20: Male transport injuries mortality, 2014



FINDINGS: MENTAL AND SUBSTANCE USE DISORDERS MORTALITY

Sex	Ouachita Parish	Louisiana	National	National rank	% change 1980-2014
Female	9.2	9.6	8.2	1972	+619.8
Male	17.6	21.6	18.7	1910	+261.4

rate per 100,000 population, age-standardized, 2014

Fig. 21: Female mental and substance use disorders mortality, 2014

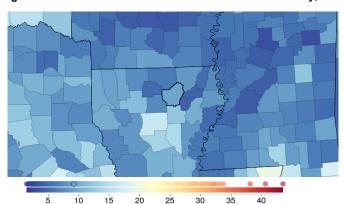


Fig. 22: Male mental and substance use disorders mortality, 2014

FINDINGS: CIRRHOSIS AND OTHER CHRONIC LIVER DISEASES MORTALITY

% change 1980-2014	National rank	National	Louisiana	Ouachita Parish	Sex
+15.2	1938	11.8	12.9	13.5	Female
-1.4	1564	22.2	26.0	22.3	Male

Fig. 23: Female cirrhosis and other chronic liver diseases mortality, 2014

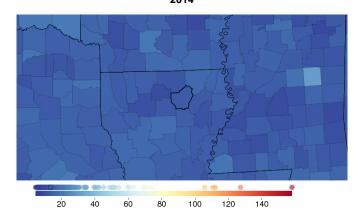
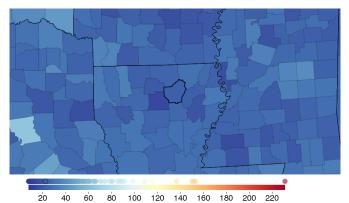


Fig. 24: Male cirrhosis and other chronic liver diseases mortality, 2014

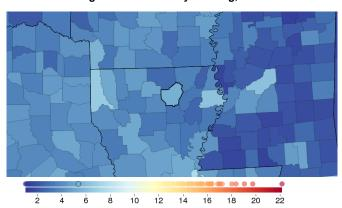


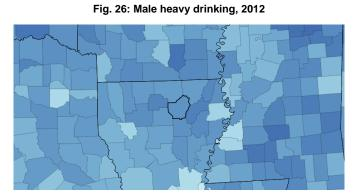
FINDINGS: HEAVY DRINKING

Sex	Ouachita Parish	Louisiana	National	National rank	% change 2005-2012
Female	5.4	6.1	6.7	1670	+61.8
Male	8.2	10.9	9.9	652	+29.3

prevalence (%), age-standardized, 2012

Fig. 25: Female heavy drinking, 2012





FINDINGS: BINGE DRINKING

% change 2002-2012	National rank	National	Louisiana	Ouachita Parish	Sex
+3.8	937	12.4	11.3	8.4	Female
+5.2	620	24.5	25.4	19.4	Male

prevalence (%), age-standardized, 2012

Fig. 27: Female binge drinking, 2012

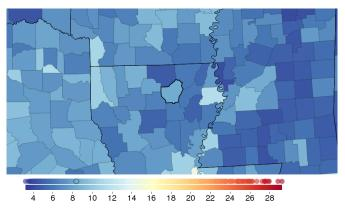
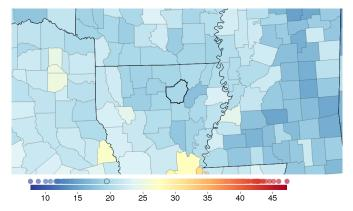


Fig. 28: Male binge drinking, 2012

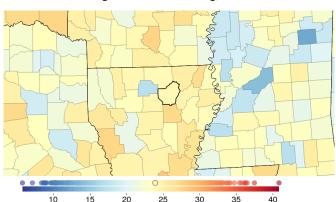


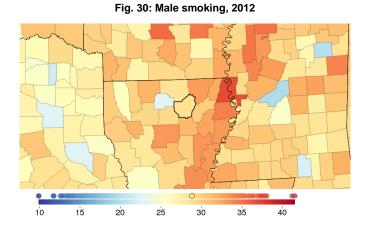
FINDINGS: SMOKING

% change 1996-2012	National rank	National	Louisiana	Ouachita Parish	Sex
+7.0	2207	17.9	22.1	23.9	Female
-2.4	2395	22.2	27.9	28.8	Male

prevalence (%), age-standardized, 2012

Fig. 29: Female smoking, 2012





FINDINGS: OBESITY

% change 2001-2011	National rank	National	Louisiana	Ouachita Parish	Sex
+23.1	2218	36.1	41.7	41.3	Female
+29.7	2461	33.8	39.4	39.6	Male

prevalence (%), age-standardized, 2011

Fig. 31: Female obesity, 2011

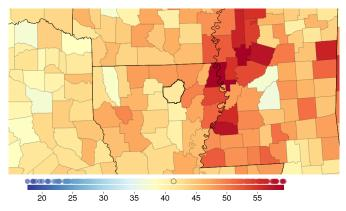
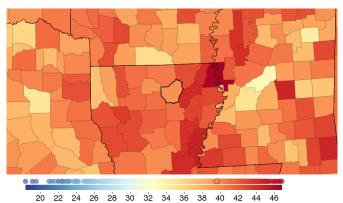


Fig. 32: Male obesity, 2011



FINDINGS: RECOMMENDED PHYSICAL ACTIVITY

Sex	Ouachita Parish	Louisiana	National	National rank	% change 2001-2011
Female	39.7	42.8	52.6	2821	+16.5
Male	46.6	49.8	56.3	2698	-4.8

prevalence (%), age-standardized, 2011

Fig. 33: Female recommended physical activity, 2011

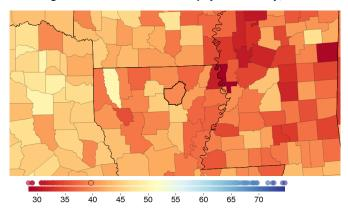
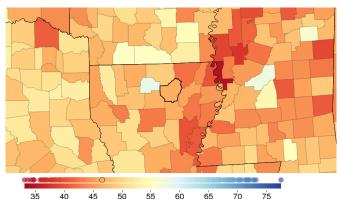


Fig. 34: Male recommended physical activity, 2011



CITATION:

Institute for Health Metrics and Evaluation (IHME), US County Profile: Ouachita Parish, Louisiana. Seattle, WA: IHME, 2016.

Institute for Health Metrics and Evaluation 2301 Fifth Ave., Suite 600 Seattle, WA 98121 USA

Telephone: +1-206-897-2800 E-mail: engage@healthdata.org

www.healthdata.org

