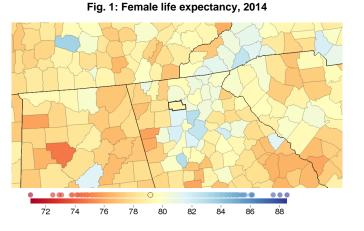
US COUNTY PERFORMANCE

The Institute for Health Metrics and Evaluation (IHME) at the University of Washington analyzed the performance of all 3,142 US counties or county-equivalents in terms of life expectancy at birth, mortality rates for select causes, alcohol use, smoking prevalence, obesity prevalence, and recommended physical activity using novel small area estimation techniques and the most up-to-date county-level information.

Explore more results using the interactive US Health Map data visualization (http://vizhub.healthdata.org/subnational/usa).

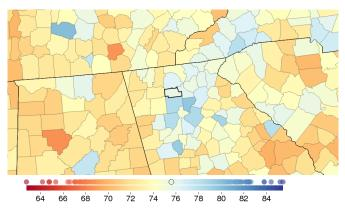
FINDINGS: LIFE EXPECTANCY

Sex	Pickens County	Georgia	National	National rank	% change 1980-2014
Female	79.2	79.7	81.5	2183	+2.5
Male	75.6	75.0	76.7	1597	+11.1



life expectancy at birth (years), 2014

Fig. 2: Male life expectancy, 2014



FINDINGS: ALL-CAUSE MORTALITY

Sex	Pickens County	Georgia	National	National rank	% change 1980-2014
Female	796.1	758.7	667.8	2172	-7.3
Male	998.0	1044.9	930.1	1473	-39.1

Fig. 3: Female all-cause mortality, 2014

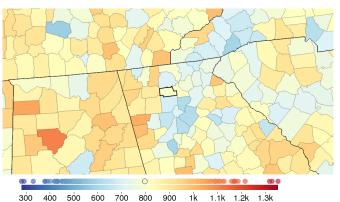
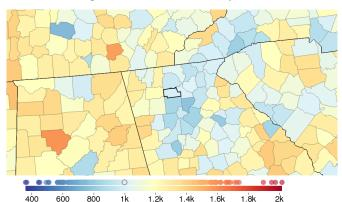


Fig. 4: Male all-cause mortality, 2014



FINDINGS: ISCHEMIC HEART DISEASE

Sex	Pickens County	Georgia	National	National rank	% change 1980-2014
Female	138.3	129.9	124.9	1732	-43.1
Male	177.9	194.1	191.5	864	-66.7

rate per 100,000 population, age-standardized, 2014

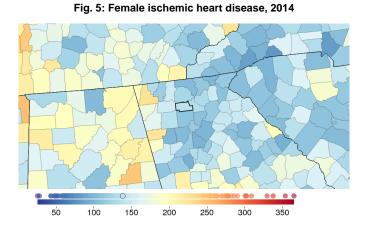
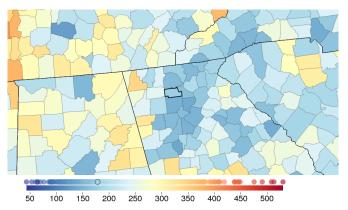


Fig. 6: Male ischemic heart disease, 2014



FINDINGS: CEREBROVASCULAR DISEASE (STROKE)

Sex	Pickens County	Georgia	National	National rank	% change 1980-2014
Female	53.3	54.1	47.4	1798	-47.2
Male	45.4	57.8	48.8	819	-69.8

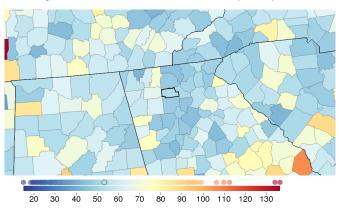


Fig. 7: Female cerebrovascular disease (stroke), 2014

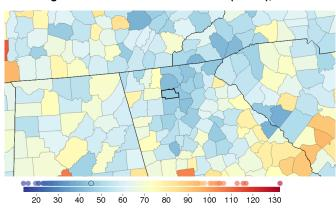


Fig. 8: Male cerebrovascular disease (stroke), 2014

FINDINGS: TRACHEAL, BRONCHUS, AND LUNG CANCER

Sex	Pickens County	Georgia	National	National rank	% change 1980-2014
Female	59.2	46.4	43.8	2599	+95.0
Male	87.2	80.2	67.6	2004	-30.6

rate per 100,000 population, age-standardized, 2014

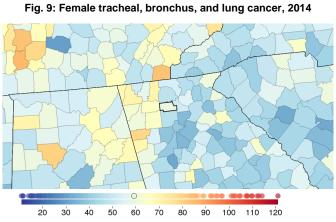
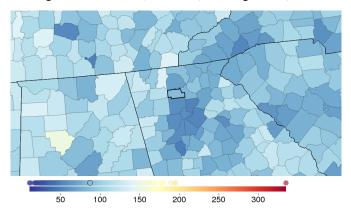


Fig. 10: Male tracheal, bronchus, and lung cancer, 2014



FINDINGS: BREAST CANCER

Sex	Pickens County	Georgia	National	National rank	% change 1980-2014
Female	31.9	28.6	25.9	2875	-7.7
Male	0.4	0.4	0.3	2305	-1.6

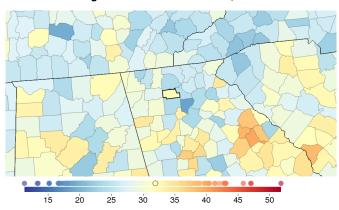
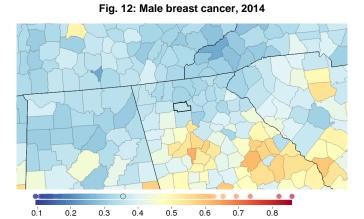


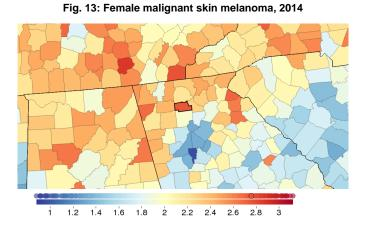
Fig. 11: Female breast cancer, 2014

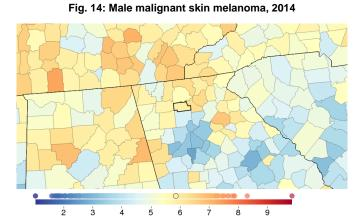


FINDINGS: MALIGNANT SKIN MELANOMA

Sex	Pickens County	Georgia	National	National rank	% change 1980-2014
Female	2.8	1.7	1.9	3051	-2.7
Male	5.9	4.4	4.5	2597	+36.2

rate per 100,000 population, age-standardized, 2014





FINDINGS: DIABETES, UROGENITAL, BLOOD, AND ENDOCRINE DISEASES MORTALITY

Sex	Pickens County	Georgia	National	National rank	% change 1980-2014
Female	47.6	58.6	49.6	948	-2.2
Male	50.7	71.3	63.8	412	-6.1

Fig. 15: Female diabetes, urogenital, blood, and endocrine diseases mortality, 2014

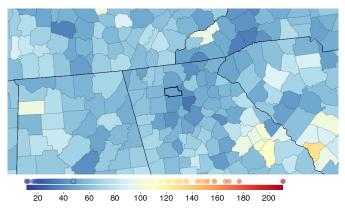
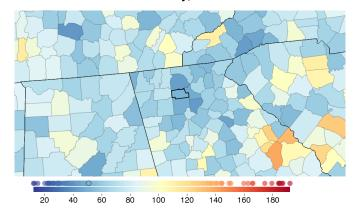


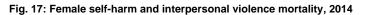
Fig. 16: Male diabetes, urogenital, blood, and endocrine diseases mortality, 2014



FINDINGS: SELF-HARM AND INTERPERSONAL VIOLENCE MORTALITY

Sex	Pickens County	Georgia	National	National rank	% change 1980-2014
Female	9.8	9.5	9.0	1682	-5.7
Male	38.9	33.1	30.9	2292	-25.2

rate per 100,000 population, age-standardized, 2014



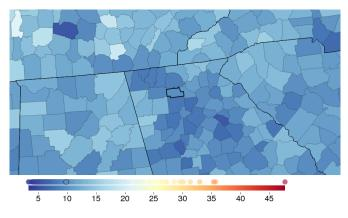
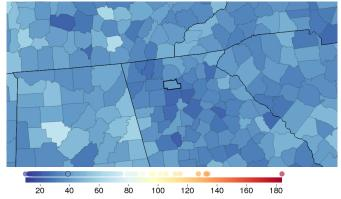


Fig. 18: Male self-harm and interpersonal violence mortality, 2014



FINDINGS: TRANSPORT INJURIES MORTALITY

Sex	Pickens County	Georgia	National	National rank	% change 1980-2014
Female	18.1	10.4	8.1	2457	-27.7
Male	27.8	24.4	19.8	1271	-58.9

rate per 100,000 population, age-standardized, 2014

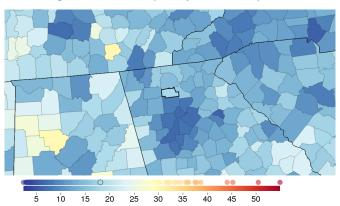


Fig. 19: Female transport injuries mortality, 2014

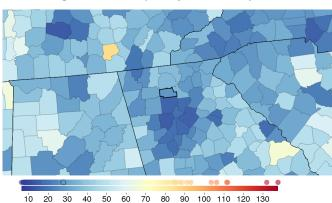
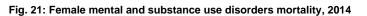


Fig. 20: Male transport injuries mortality, 2014

FINDINGS: MENTAL AND SUBSTANCE USE DISORDERS MORTALITY

Sex	Pickens County	Georgia	National	National rank	% change 1980-2014
Female	8.7	8.2	8.2	1800	+347.1
Male	20.4	17.4	18.7	2251	+265.1

rate per 100,000 population, age-standardized, 2014



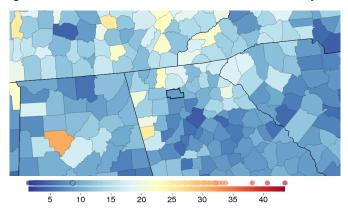
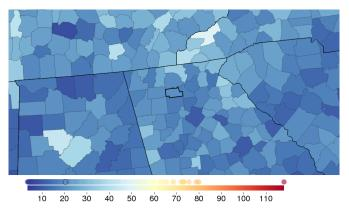


Fig. 22: Male mental and substance use disorders mortality, 2014



FINDINGS: CIRRHOSIS AND OTHER CHRONIC LIVER DISEASES MORTALITY

Sex	Pickens County	Georgia	National	National rank	% change 1980-2014
Female	14.1	12.1	11.8	2115	+11.8
Male	24.7	22.1	22.2	1949	-13.3

rate per 100,000 population, age-standardized, 2014

Fig. 23: Female cirrhosis and other chronic liver diseases mortality,

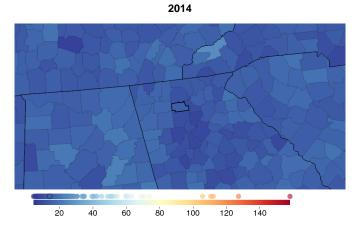
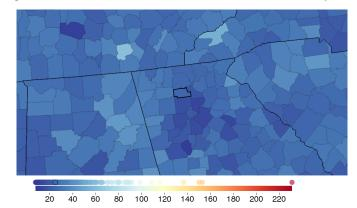


Fig. 24: Male cirrhosis and other chronic liver diseases mortality, 2014



FINDINGS: HEAVY DRINKING

Sex	Pickens County	Georgia	National	National rank	% change 2005-2012
Female	5.5	5.2	6.7	1735	+32.1
Male	10.0	8.7	9.9	1463	+13.5

prevalence (%), age-standardized, 2012

Fig. 25: Female heavy drinking, 2012

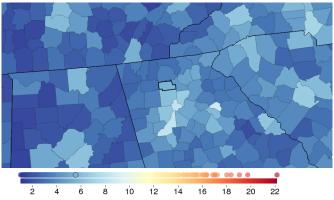
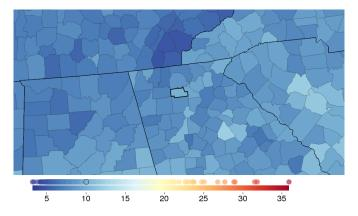


Fig. 26: Male heavy drinking, 2012



FINDINGS: BINGE DRINKING

Sex	Pickens County	Georgia	National	National rank	% change 2002-2012
Female	9.9	9.8	12.4	1321	+45.4
Male	23.0	20.8	24.5	1345	+23.7

prevalence (%), age-standardized, 2012

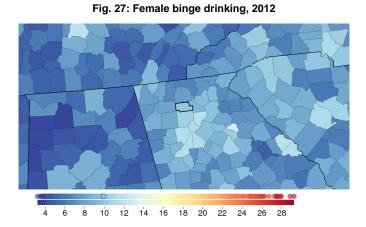
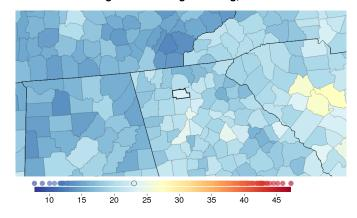


Fig. 28: Male binge drinking, 2012

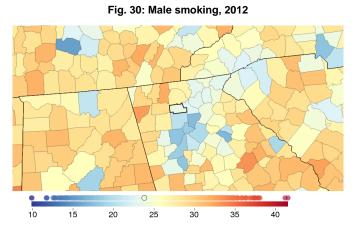


FINDINGS: SMOKING

Sex	Pickens County	Georgia	National	National rank	% change 1996-2012
Female	22.7	17.9	17.9	1847	-16.0
Male	23.8	23.7	22.2	1077	-24.2

prevalence (%), age-standardized, 2012

Fig. 29: Female smoking, 2012 10 15 20 25 30 35 40



FINDINGS: OBESITY

Sex	Pickens County	Georgia	National	National rank	% change 2001-2011
Female	34.5	38.1	36.1	528	+17.9
Male	36.2	34.6	33.8	1061	+24.8

prevalence (%), age-standardized, 2011

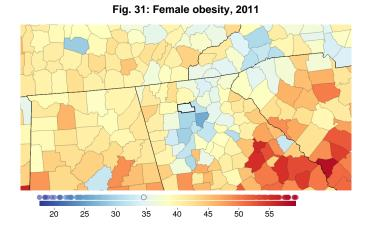
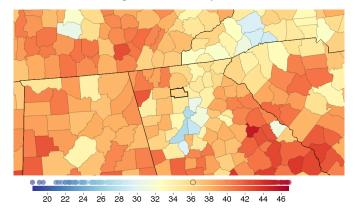


Fig. 32: Male obesity, 2011



FINDINGS: RECOMMENDED PHYSICAL ACTIVITY

Sex	Pickens County	Georgia	National	National rank	% change 2001-2011
Female	51.1	50.8	52.6	1420	+17.9
Male	54.0	54.6	56.3	1449	+5.1

prevalence (%), age-standardized, 2011

Fig. 33: Female recommended physical activity, 2011

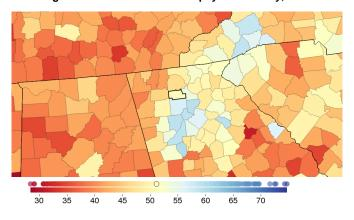
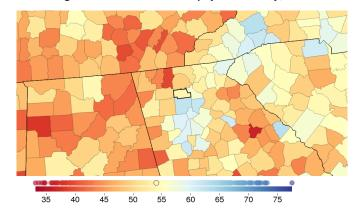


Fig. 34: Male recommended physical activity, 2011



CITATION:

Institute for Health Metrics and Evaluation (IHME), US County Profile: Pickens County, Georgia. Seattle, WA: IHME, 2016.

Institute for Health Metrics and Evaluation 2301 Fifth Ave., Suite 600 Seattle, WA 98121 USA Telephone: +1-206-897-2800 E-mail: engage@healthdata.org www.healthdata.org

