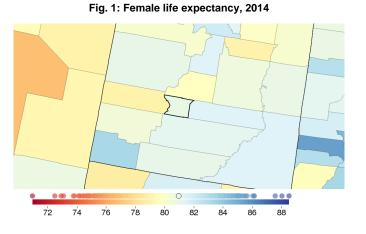
US COUNTY PERFORMANCE

The Institute for Health Metrics and Evaluation (IHME) at the University of Washington analyzed the performance of all 3,142 US counties or county-equivalents in terms of life expectancy at birth, mortality rates for select causes, alcohol use, smoking prevalence, obesity prevalence, and recommended physical activity using novel small area estimation techniques and the most up-to-date county-level information.

Explore more results using the interactive US Health Map data visualization (http://vizhub.healthdata.org/subnational/usa).

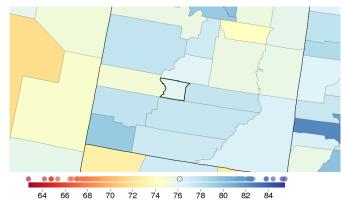
FINDINGS: LIFE EXPECTANCY

Sex	Piute County	Utah	National	National rank	% change 1980-2014
Female	81.0	81.6	81.5	1205	+4.5
Male	76.1	78.2	76.7	1324	+6.4



life expectancy at birth (years), 2014

Fig. 2: Male life expectancy, 2014



FINDINGS: ALL-CAUSE MORTALITY

Sex	Piute County	Utah	National	National rank	% change 1980-2014
Female	713.4	674.1	667.8	1413	-20.7
Male	951.6	848.4	930.1	1146	-23.9

rate per 100,000 population, age-standardized, 2014

Fig. 3: Female all-cause mortality, 2014

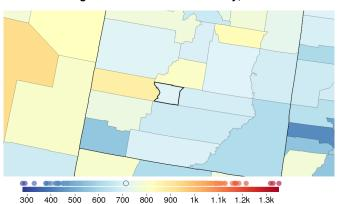
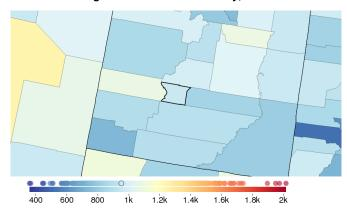


Fig. 4: Male all-cause mortality, 2014

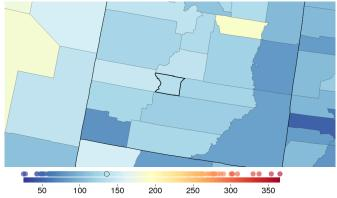


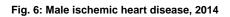
FINDINGS: ISCHEMIC HEART DISEASE

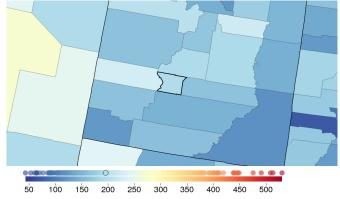
Sex	Piute County	Utah	National	National rank	% change 1980-2014
Female	135.6	110.8	124.9	1637	-45.7
Male	195.1	148.7	191.5	1289	-51.4

rate per 100,000 population, age-standardized, 2014

Fig. 5: Female ischemic heart disease, 2014





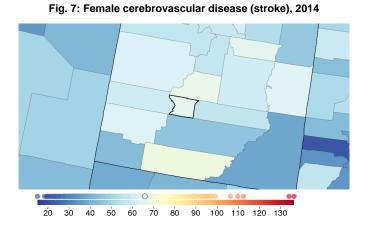


50 100 150 200 250 300 350

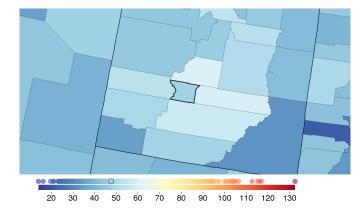
FINDINGS: CEREBROVASCULAR DISEASE (STROKE)

Sex	Piute County	Utah	National	National rank	% change 1980-2014
Female	65.8	53.1	47.4	2747	-25.4
Male	47.6	47.2	48.8	1072	-34.0

rate per 100,000 population, age-standardized, 2014







FINDINGS: TRACHEAL, BRONCHUS, AND LUNG CANCER

Sex	Piute County	Utah	National	National rank	% change 1980-2014
Female	29.4	21.3	43.8	186	+19.6
Male	44.5	33.0	67.6	184	-35.3

rate per 100,000 population, age-standardized, 2014

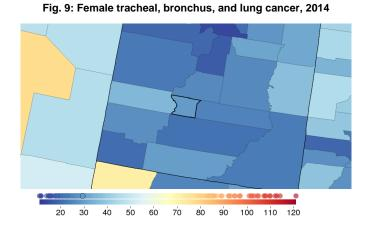
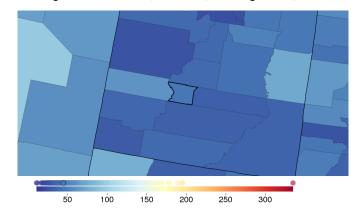


Fig. 10: Male tracheal, bronchus, and lung cancer, 2014



FINDINGS: BREAST CANCER

Sex	Piute County	Utah	National	National rank	% change 1980-2014
Female	24.8	25.4	25.9	1189	-24.5
Male	0.3	0.3	0.3	456	-5.1

rate per 100,000 population, age-standardized, 2014

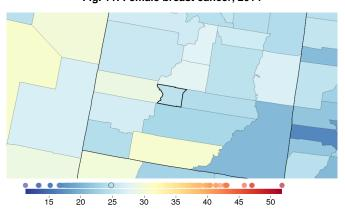


Fig. 11: Female breast cancer, 2014

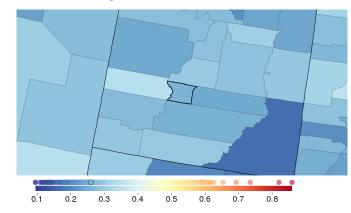
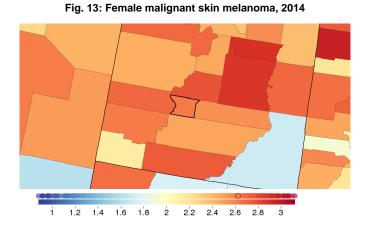


Fig. 12: Male breast cancer, 2014

FINDINGS: MALIGNANT SKIN MELANOMA

Sex	Piute County	Utah	National	National rank	% change 1980-2014
Female	2.6	2.4	1.9	2884	+3.3
Male	6.4	5.9	4.5	2954	+50.6

rate per 100,000 population, age-standardized, 2014



8

÷

ģ

Fig. 14: Male malignant skin melanoma, 2014

FINDINGS: DIABETES, UROGENITAL, BLOOD, AND ENDOCRINE DISEASES MORTALITY

Sex	Piute County	Utah	National	National rank	% change 1980-2014
Female	64.0	55.5	49.6	2219	+44.2
Male	77.7	65.7	63.8	2231	+71.3

rate per 100,000 population, age-standardized, 2014

Fig. 15: Female diabetes, urogenital, blood, and endocrine diseases mortality, 2014

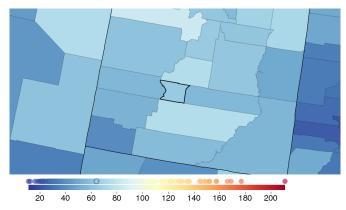
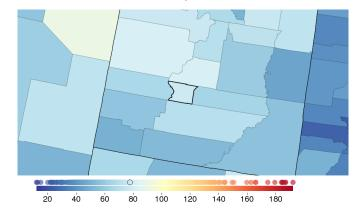


Fig. 16: Male diabetes, urogenital, blood, and endocrine diseases mortality, 2014

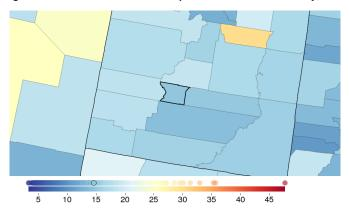


FINDINGS: SELF-HARM AND INTERPERSONAL VIOLENCE MORTALITY

Sex	Piute County	Utah	National	National rank	% change 1980-2014
Female	14.6	15.7	9.0	2882	+40.3
Male	43.6	39.4	30.9	2650	+34.9

rate per 100,000 population, age-standardized, 2014

Fig. 17: Female self-harm and interpersonal violence mortality, 2014



FINDINGS: TRANSPORT INJURIES MORTALITY

Sex	Piute County	Utah	National	National rank	% change 1980-2014
Female	15.2	8.3	8.1	1943	-39.3
Male	29.1	17.2	19.8	1408	-45.0

rate per 100,000 population, age-standardized, 2014

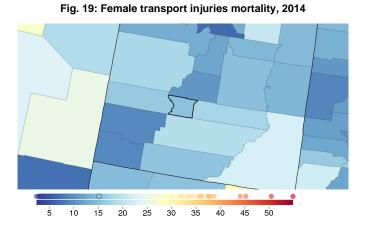


Fig. 20: Male transport injuries mortality, 2014

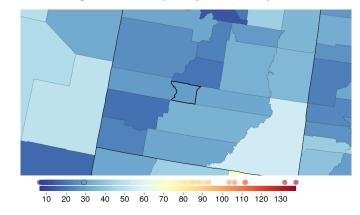
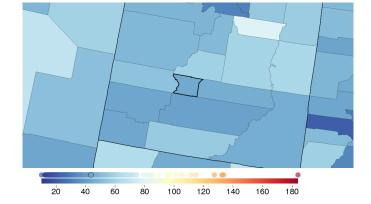


Fig. 18: Male self-harm and interpersonal violence mortality, 2014



FINDINGS: MENTAL AND SUBSTANCE USE DISORDERS MORTALITY

Sex	Piute County	Utah	National	National rank	% change 1980-2014
Female	9.0	10.0	8.2	1902	+312.2
Male	22.3	20.7	18.7	2443	+298.6

rate per 100,000 population, age-standardized, 2014

Fig. 21: Female mental and substance use disorders mortality, 2014

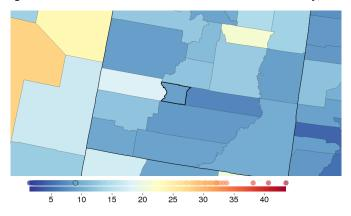
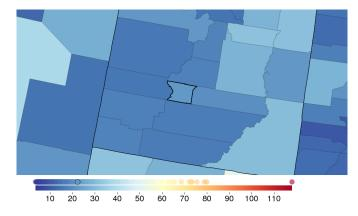


Fig. 22: Male mental and substance use disorders mortality, 2014



FINDINGS: CIRRHOSIS AND OTHER CHRONIC LIVER DISEASES MORTALITY

Sex	Piute County	Utah	National	National rank	% change 1980-2014
Female	15.0	11.8	11.8	2339	+21.0
Male	20.4	17.5	22.2	1260	-3.4

rate per 100,000 population, age-standardized, 2014

Fig. 23: Female cirrhosis and other chronic liver diseases mortality,

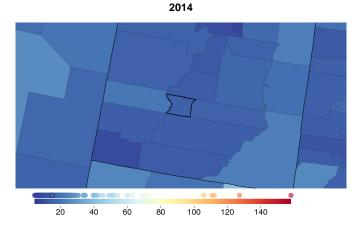
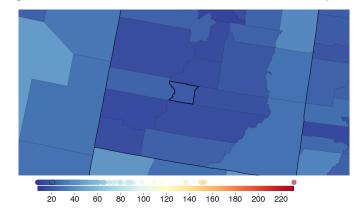


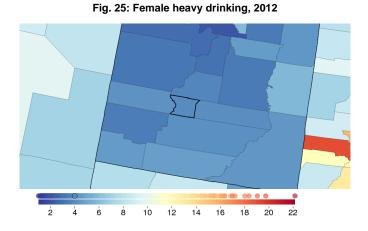
Fig. 24: Male cirrhosis and other chronic liver diseases mortality, 2014

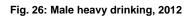


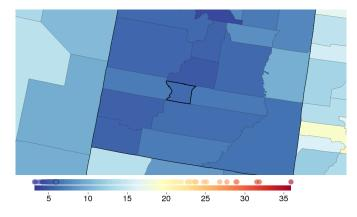
FINDINGS: HEAVY DRINKING

Sex	Piute County	Utah	National	National rank	% change 2005-2012
Female	4.0	4.1	6.7	979	+53.6
Male	5.9	6.4	9.9	77	+12.0

prevalence (%), age-standardized, 2012







FINDINGS: BINGE DRINKING

Sex	Piute County	Utah	National	National rank	% change 2002-2012
Female	5.4	7.1	12.4	203	-6.9
Male	15.0	15.3	24.5	82	-3.8

prevalence (%), age-standardized, 2012

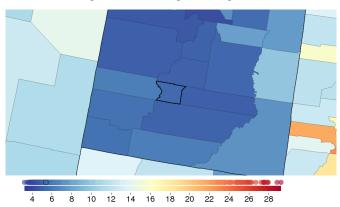
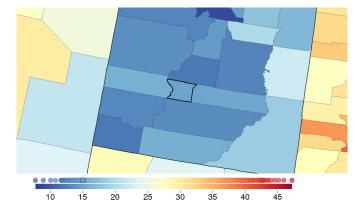


Fig. 27: Female binge drinking, 2012

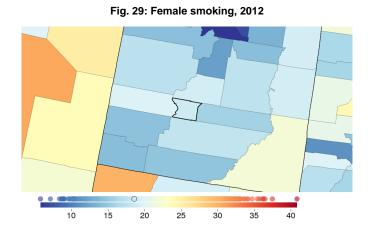
Fig. 28: Male binge drinking, 2012

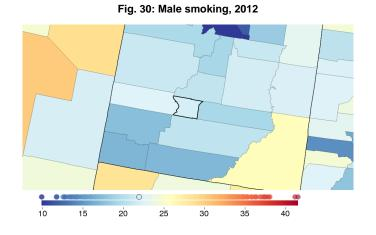


FINDINGS: SMOKING

Sex	Piute County	Utah	National	National rank	% change 1996-2012
Female	18.6	10.6	17.9	674	-3.9
Male	21.9	14.4	22.2	572	-7.3

prevalence (%), age-standardized, 2012





FINDINGS: OBESITY

Sex	Piute County	Utah	National	National rank	% change 2001-2011
Female	37.3	32.6	36.1	1244	+31.0
Male	36.4	32.6	33.8	1112	+35.3

prevalence (%), age-standardized, 2011

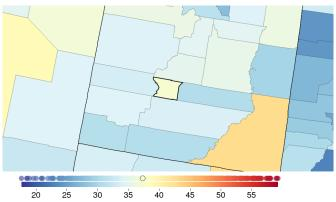
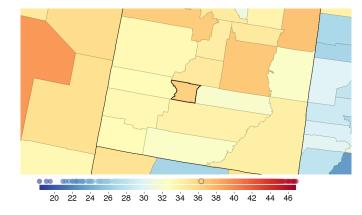



Fig. 32: Male obesity, 2011





FINDINGS: RECOMMENDED PHYSICAL ACTIVITY

Sex	Piute County	Utah	National	National rank	% change 2001-2011
Female	55.5	57.6	52.6	665	+2.3
Male	56.9	60.2	56.3	832	-1.2

prevalence (%), age-standardized, 2011

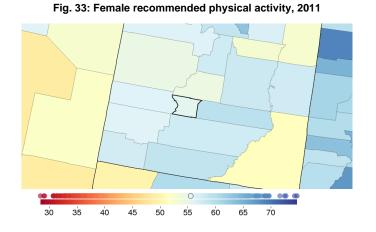
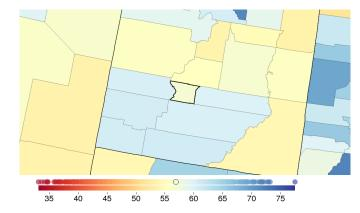


Fig. 34: Male recommended physical activity, 2011



CITATION:

Institute for Health Metrics and Evaluation (IHME), US County Profile: Piute County, Utah. Seattle, WA: IHME, 2016.

Institute for Health Metrics and Evaluation 2301 Fifth Ave., Suite 600 Seattle, WA 98121 USA Telephone: +1-206-897-2800 E-mail: engage@healthdata.org www.healthdata.org

