US COUNTY PERFORMANCE

The Institute for Health Metrics and Evaluation (IHME) at the University of Washington analyzed the performance of all 3,142 US counties or county-equivalents in terms of life expectancy at birth, mortality rates for select causes, alcohol use, smoking prevalence, obesity prevalence, and recommended physical activity using novel small area estimation techniques and the most up-to-date county-level information.

Explore more results using the interactive US Health Map data visualization (http://vizhub.healthdata.org/subnational/usa).

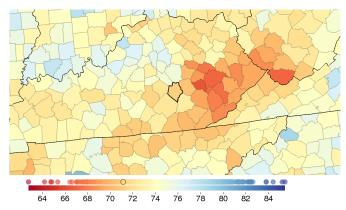
FINDINGS: LIFE EXPECTANCY

Sex	Rockcastle County	Kentucky	National	National rank	% change 1980-2014
Female	77.4	78.8	81.5	2836	-0.4
Male	71.1	73.7	76.7	2933	+2.7

Fig. 1: Female life expectancy, 2014

life expectancy at birth (years), 2014

Fig. 2: Male life expectancy, 2014



FINDINGS: ALL-CAUSE MORTALITY

Sex	Rockcastle County	Kentucky	National	National rank	% change 1980-2014
Female	926.5	827.2	667.8	2917	+13.3
Male	1402.5	1168.6	930.1	3037	-5.4

rate per 100,000 population, age-standardized, 2014

Fig. 3: Female all-cause mortality, 2014

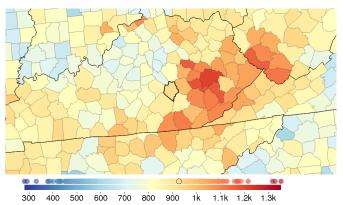
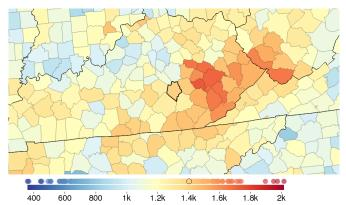


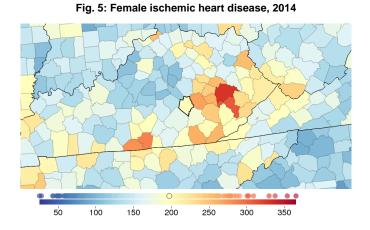
Fig. 4: Male all-cause mortality, 2014

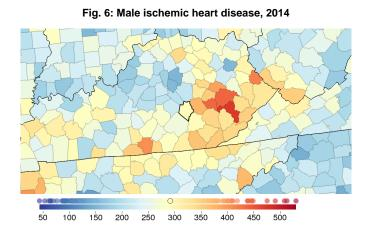


FINDINGS: ISCHEMIC HEART DISEASE

Sex	Rockcastle County	Kentucky	National	National rank	% change 1980-2014
Female	197.2	149.9	124.9	2875	-11.3
Male	291.3	235.3	191.5	2846	-37.9

rate per 100,000 population, age-standardized, 2014

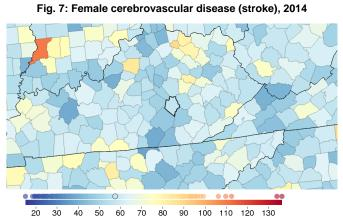




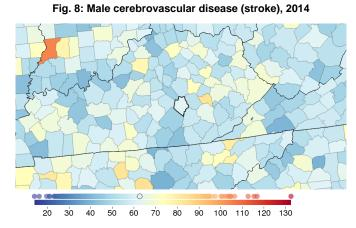
FINDINGS: CEREBROVASCULAR DISEASE (STROKE)

Sex	Rockcastle County	Kentucky	National	National rank	% change 1980-2014
Female	57.5	55.3	47.4	2208	-27.6
Male	62.6	55.4	48.8	2537	-43.2

rate per 100,000 population, age-standardized, 2014



isease (stroke), 2014 Fig. 8: Mal



FINDINGS: TRACHEAL, BRONCHUS, AND LUNG CANCER

Sex	Rockcastle County	Kentucky	National	National rank	% change 1980-2014
Female	78.6	67.8	43.8	3091	+147.6
Male	146.0	113.1	67.6	3097	+21.2

rate per 100,000 population, age-standardized, 2014

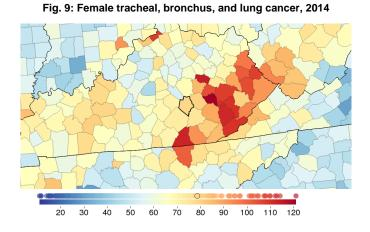
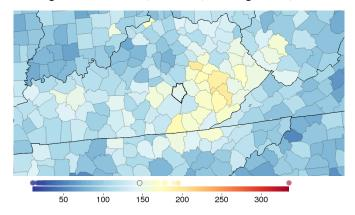


Fig. 10: Male tracheal, bronchus, and lung cancer, 2014



FINDINGS: BREAST CANCER

Sex	Rockcastle County	Kentucky	National	National rank	% change 1980-2014
Female	28.6	27.6	25.9	2393	-7.4
Male	0.3	0.3	0.3	1694	-6.3

rate per 100,000 population, age-standardized, 2014

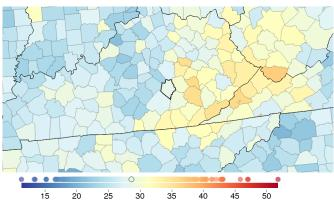
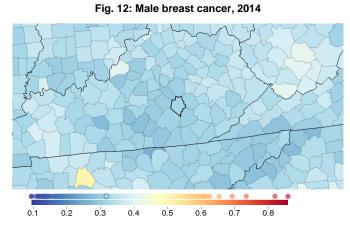


Fig. 11: Female breast cancer, 2014



FINDINGS: MALIGNANT SKIN MELANOMA

Sex	Rockcastle County	Kentucky	National	National rank	% change 1980-2014
Female	2.4	2.3	1.9	2380	+9.1
Male	6.2	5.6	4.5	2873	+68.7

rate per 100,000 population, age-standardized, 2014

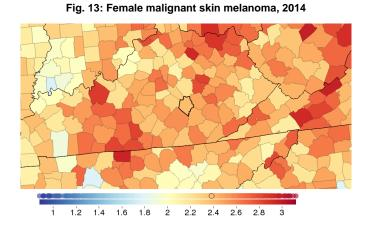
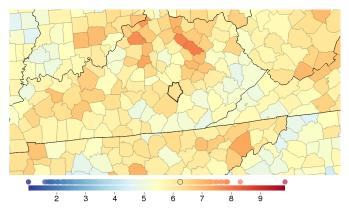


Fig. 14: Male malignant skin melanoma, 2014



FINDINGS: DIABETES, UROGENITAL, BLOOD, AND ENDOCRINE DISEASES MORTALITY

Sex	Rockcastle County	Kentucky	National	National rank	% change 1980-2014
Female	63.9	62.9	49.6	2206	+49.6
Male	80.7	78.4	63.8	2378	+52.2

rate per 100,000 population, age-standardized, 2014

Fig. 15: Female diabetes, urogenital, blood, and endocrine diseases mortality, 2014

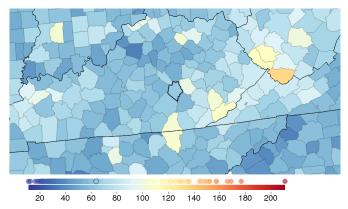
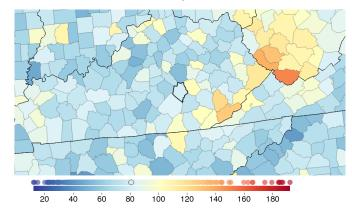


Fig. 16: Male diabetes, urogenital, blood, and endocrine diseases mortality, 2014

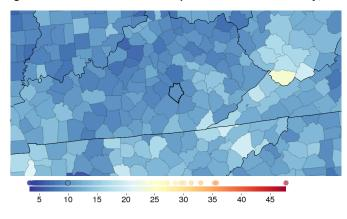


FINDINGS: SELF-HARM AND INTERPERSONAL VIOLENCE MORTALITY

Sex	Rockcastle County	Kentucky	National	National rank	% change 1980-2014
Female	9.9	10.3	9.0	1723	+3.2
Male	42.1	35.4	30.9	2555	-12.0

rate per 100,000 population, age-standardized, 2014

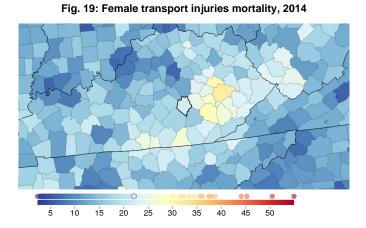
Fig. 17: Female self-harm and interpersonal violence mortality, 2014



FINDINGS: TRANSPORT INJURIES MORTALITY

Sex	Rockcastle County	Kentucky	National	National rank	% change 1980-2014
Female	22.1	12.7	8.1	2883	+15.3
Male	38.4	29.1	19.8	2243	-9.2

rate per 100,000 population, age-standardized, 2014





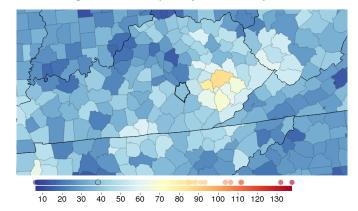
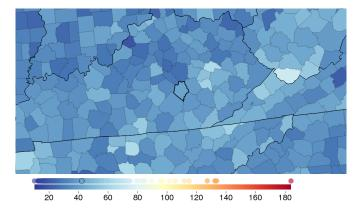


Fig. 18: Male self-harm and interpersonal violence mortality, 2014



FINDINGS: MENTAL AND SUBSTANCE USE DISORDERS MORTALITY

Sex	Rockcastle County	Kentucky	National	National rank	% change 1980-2014
Female	20.6	15.0	8.2	3039	+1647.2
Male	33.9	29.1	18.7	2987	+619.0

rate per 100,000 population, age-standardized, 2014



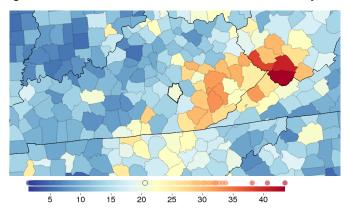
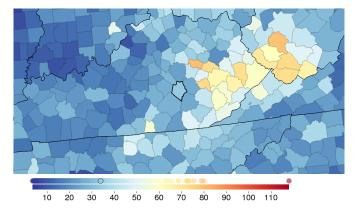


Fig. 22: Male mental and substance use disorders mortality, 2014



FINDINGS: CIRRHOSIS AND OTHER CHRONIC LIVER DISEASES MORTALITY

Sex	Rockcastle County	Kentucky	National	National rank	% change 1980-2014
Female	10.5	13.2	11.8	907	+52.4
Male	27.9	25.4	22.2	2377	+52.2

rate per 100,000 population, age-standardized, 2014

Fig. 23: Female cirrhosis and other chronic liver diseases mortality, 2014

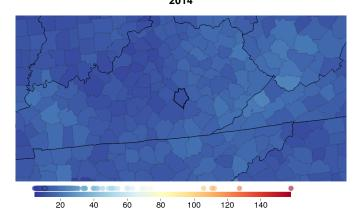
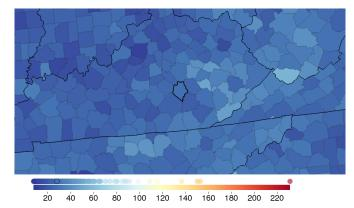


Fig. 24: Male cirrhosis and other chronic liver diseases mortality, 2014

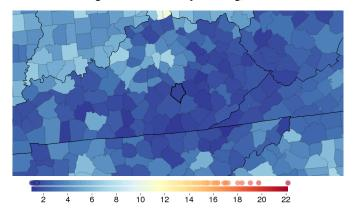


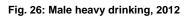
FINDINGS: HEAVY DRINKING

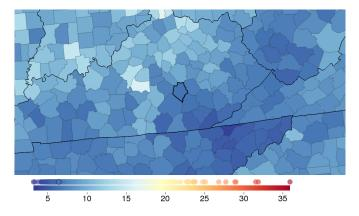
Sex	Rockcastle County	Kentucky	National	National rank	% change 2005-2012
Female	1.4	4.6	6.7	29	+72.6
Male	6.4	10.0	9.9	114	+57.4

prevalence (%), age-standardized, 2012

Fig. 25: Female heavy drinking, 2012







FINDINGS: BINGE DRINKING

Sex	Rockcastle County	Kentucky	National	National rank	% change 2002-2012
Female	4.5	9.5	12.4	51	+133.2
Male	13.9	21.0	24.5	38	+57.8

prevalence (%), age-standardized, 2012

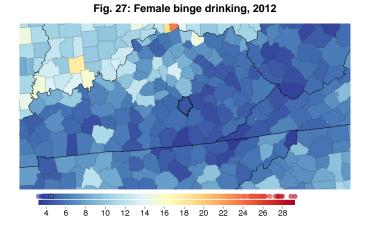
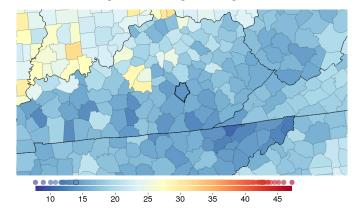


Fig. 28: Male binge drinking, 2012

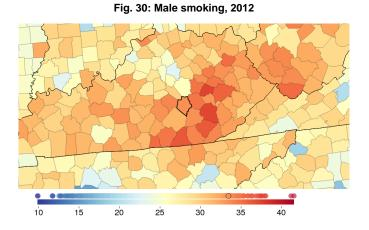


FINDINGS: SMOKING

Sex	Rockcastle County	Kentucky	National	National rank	% change 1996-2012
Female	28.5	26.0	17.9	2957	-9.6
Male	33.4	28.8	22.2	3069	-16.4

prevalence (%), age-standardized, 2012

10 15 20 25 30 35 40



FINDINGS: OBESITY

Sex	Rockcastle County	Kentucky	National	National rank	% change 2001-2011
Female	45.4	39.3	36.1	2794	+32.8
Male	42.3	37.5	33.8	2999	+29.9

prevalence (%), age-standardized, 2011

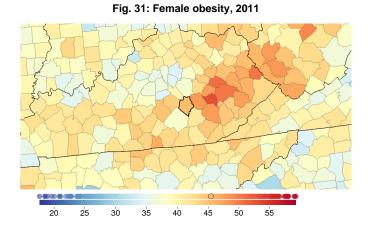
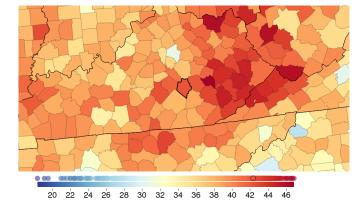
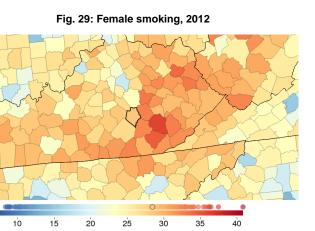


Fig. 32: Male obesity, 2011





FINDINGS: RECOMMENDED PHYSICAL ACTIVITY

Sex	Rockcastle County	Kentucky	National	National rank	% change 2001-2011
Female	38.5	45.8	52.6	2919	+48.9
Male	39.1	49.9	56.3	3109	+13.0

prevalence (%), age-standardized, 2011

Fig. 33: Female recommended physical activity, 2011

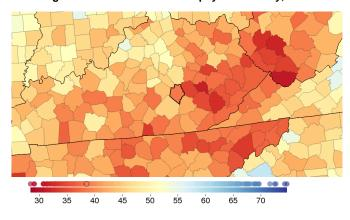
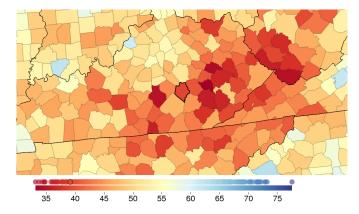


Fig. 34: Male recommended physical activity, 2011



CITATION:

Institute for Health Metrics and Evaluation (IHME), US County Profile: Rockcastle County, Kentucky. Seattle, WA: IHME, 2016.

Institute for Health Metrics and Evaluation 2301 Fifth Ave., Suite 600 Seattle, WA 98121 USA Telephone: +1-206-897-2800 E-mail: engage@healthdata.org www.healthdata.org

