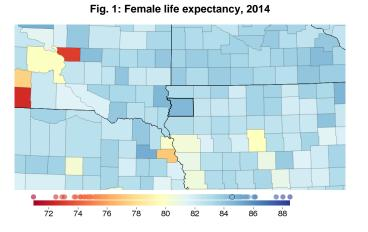
## US COUNTY PERFORMANCE

The Institute for Health Metrics and Evaluation (IHME) at the University of Washington analyzed the performance of all 3,142 US counties or county-equivalents in terms of life expectancy at birth, mortality rates for select causes, alcohol use, smoking prevalence, obesity prevalence, and recommended physical activity using novel small area estimation techniques and the most up-to-date county-level information.

Explore more results using the interactive US Health Map data visualization (http://vizhub.healthdata.org/subnational/usa).

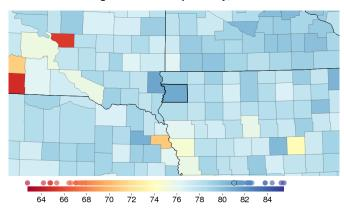
## FINDINGS: LIFE EXPECTANCY

Sex	Sioux County	Iowa	National	National rank	% change 1980-2014
Female	84.6	81.9	81.5	37	+3.6
Male	81.0	77.5	76.7	32	+8.5



life expectancy at birth (years), 2014

Fig. 2: Male life expectancy, 2014



## FINDINGS: ALL-CAUSE MORTALITY

Sex	Sioux County	Iowa	National	National rank	% change 1980-2014
Female	516.4	645.3	667.8	85	-20.1
Male	694.1	908.2	930.1	54	-39.5

rate per 100,000 population, age-standardized, 2014

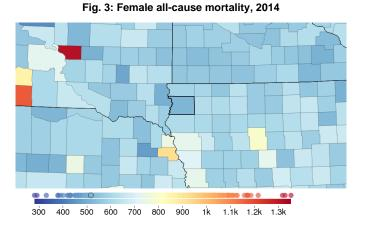
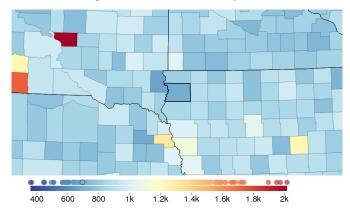


Fig. 4: Male all-cause mortality, 2014



# FINDINGS: ISCHEMIC HEART DISEASE

Sex	Sioux County	Iowa	National	National rank	% change 1980-2014
Female	74.4	121.6	124.9	95	-61.3
Male	137.6	196.9	191.5	183	-65.8

rate per 100,000 population, age-standardized, 2014

Fig. 5: Female ischemic heart disease, 2014

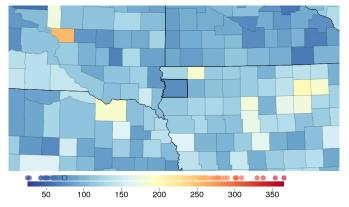
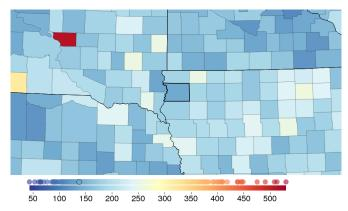


Fig. 6: Male ischemic heart disease, 2014



Sex	Sioux County	Iowa	National	National rank	% change 1980-2014
Female	40.0	48.5	47.4	375	-28.0
Male	38.7	49.4	48.8	239	-53.6

rate per 100,000 population, age-standardized, 2014

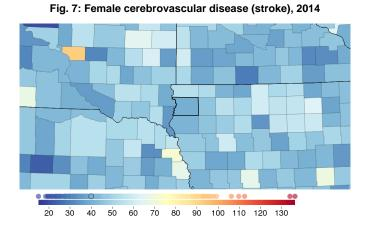
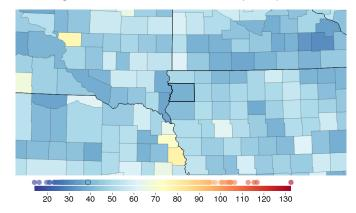


Fig. 8: Male cerebrovascular disease (stroke), 2014



## FINDINGS: TRACHEAL, BRONCHUS, AND LUNG CANCER

Sex	Sioux County	Iowa	National	National rank	% change 1980-2014
Female	21.1	44.1	43.8	44	+48.9
Male	45.3	70.0	67.6	200	-32.2

rate per 100,000 population, age-standardized, 2014

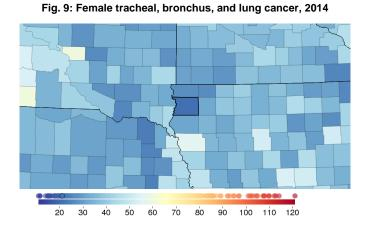
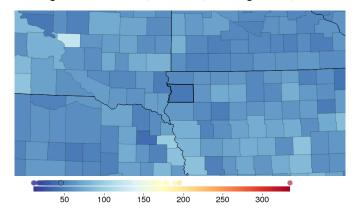


Fig. 10: Male tracheal, bronchus, and lung cancer, 2014



#### FINDINGS: BREAST CANCER

Sex	Sioux County	Iowa	National	National rank	% change 1980-2014
Female	21.1	23.7	25.9	219	-33.9
Male	0.3	0.3	0.3	586	-19.7

rate per 100,000 population, age-standardized, 2014

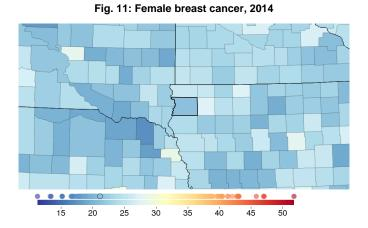
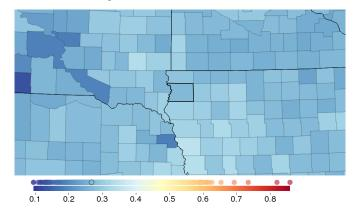


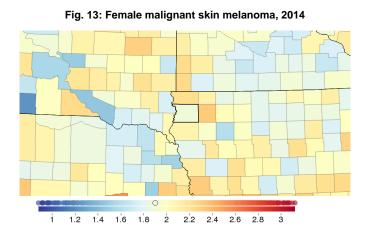
Fig. 12: Male breast cancer, 2014

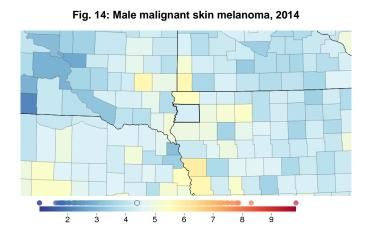


## FINDINGS: MALIGNANT SKIN MELANOMA

Sex	Sioux County	Iowa	National	National rank	% change 1980-2014
Female	1.9	2.0	1.9	909	+3.7
Male	4.4	4.4	4.5	955	+37.2

rate per 100,000 population, age-standardized, 2014





## FINDINGS: DIABETES, UROGENITAL, BLOOD, AND ENDOCRINE DISEASES MORTALITY

Sex	Sioux County	Iowa	National	National rank	% change 1980-2014
Female	42.8	44.3	49.6	600	+39.1
Male	51.1	55.2	63.8	434	+20.8

rate per 100,000 population, age-standardized, 2014

Fig. 15: Female diabetes, urogenital, blood, and endocrine diseases mortality, 2014

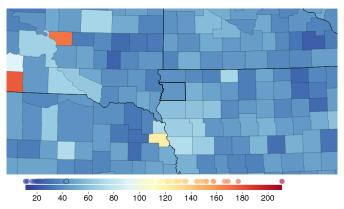
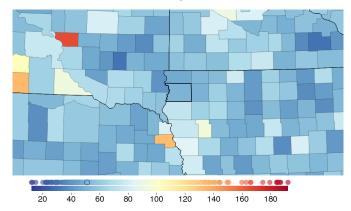


Fig. 16: Male diabetes, urogenital, blood, and endocrine diseases mortality, 2014

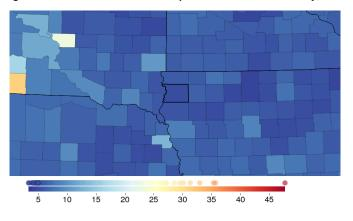


#### FINDINGS: SELF-HARM AND INTERPERSONAL VIOLENCE MORTALITY

Sex	Sioux County	Iowa	National	National rank	% change 1980-2014
Female	4.9	7.4	9.0	42	-4.0
Male	10.1	24.5	30.9	1	-14.9

rate per 100,000 population, age-standardized, 2014

Fig. 17: Female self-harm and interpersonal violence mortality, 2014



FINDINGS: TRANSPORT INJURIES MORTALITY

Sex	Sioux County	Iowa	National	National rank	% change 1980-2014
Female	8.7	8.7	8.1	568	-31.1
Male	18.1	19.1	19.8	419	-38.3

20

40

60

80

100

120

140

160

180

rate per 100,000 population, age-standardized, 2014

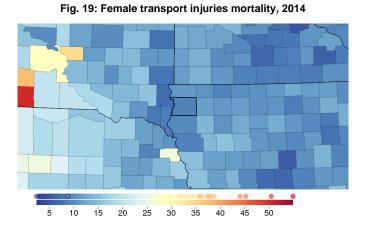


Fig. 20: Male transport injuries mortality, 2014

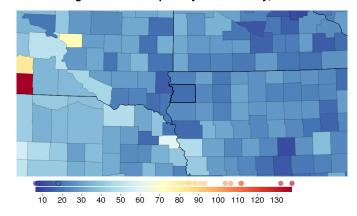


Fig. 18: Male self-harm and interpersonal violence mortality, 2014

#### FINDINGS: MENTAL AND SUBSTANCE USE DISORDERS MORTALITY

Sex	Sioux County	Iowa	National	National rank	% change 1980-2014
Female	2.5	5.5	8.2	28	+133.7
Male	3.5	11.9	18.7	1	+59.7

rate per 100,000 population, age-standardized, 2014



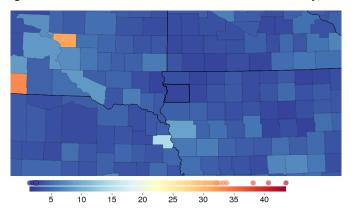
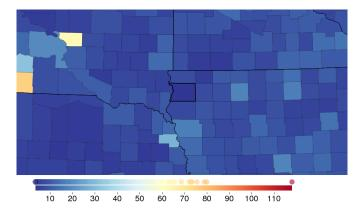


Fig. 22: Male mental and substance use disorders mortality, 2014

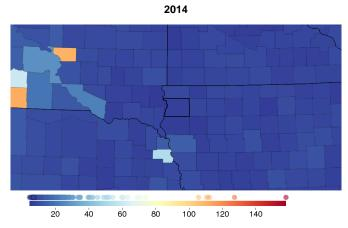


#### FINDINGS: CIRRHOSIS AND OTHER CHRONIC LIVER DISEASES MORTALITY

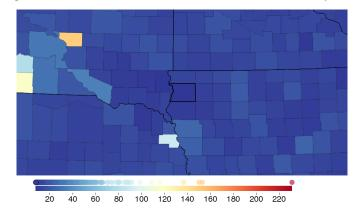
Sex	Sioux County	Iowa	National	National rank	% change 1980-2014
Female	6.9	9.0	11.8	48	+12.2
Male	7.9	15.6	22.2	3	-15.9

rate per 100,000 population, age-standardized, 2014

Fig. 23: Female cirrhosis and other chronic liver diseases mortality,



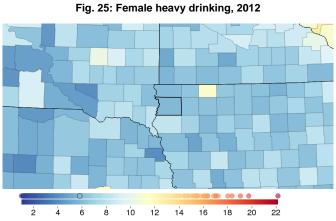
#### Fig. 24: Male cirrhosis and other chronic liver diseases mortality, 2014

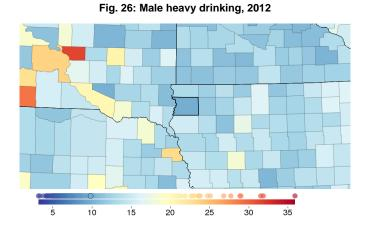


## FINDINGS: HEAVY DRINKING

Sex	Sioux County	Iowa	National	National rank	% change 2005-2012
Female	5.8	7.6	6.7	1839	+66.9
Male	9.8	13.9	9.9	1364	+40.2

prevalence (%), age-standardized, 2012





#### FINDINGS: BINGE DRINKING

Sex	Sioux County	Iowa	National	National rank	% change 2002-2012
Female	14.7	17.1	12.4	2447	+35.9
Male	27.2	33.4	24.5	2091	+0.9

prevalence (%), age-standardized, 2012

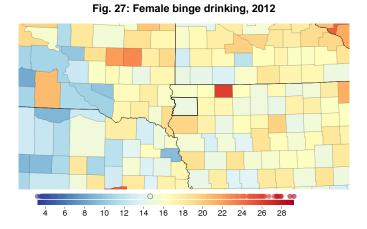
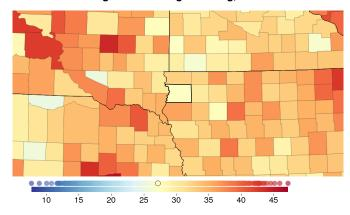


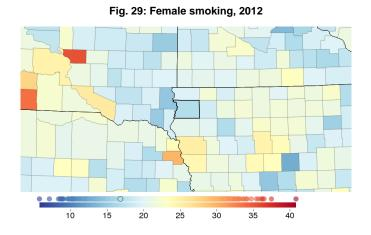
Fig. 28: Male binge drinking, 2012

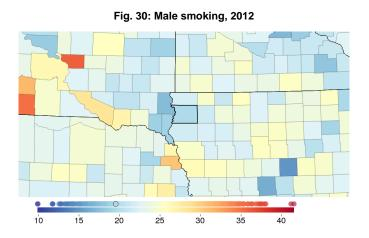


## FINDINGS: SMOKING

Sex	Sioux County	Iowa	National	National rank	% change 1996-2012
Female	16.8	19.2	17.9	367	-15.6
Male	19.5	22.2	22.2	225	-21.5

prevalence (%), age-standardized, 2012





## FINDINGS: OBESITY

Sex	Sioux County	Iowa	National	National rank	% change 2001-2011
Female	34.8	35.9	36.1	577	+27.0
Male	36.1	36.3	33.8	1013	+23.4

prevalence (%), age-standardized, 2011

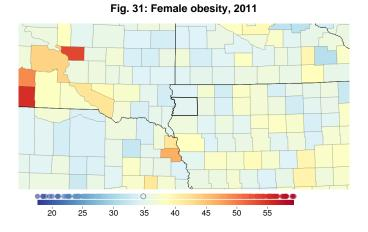
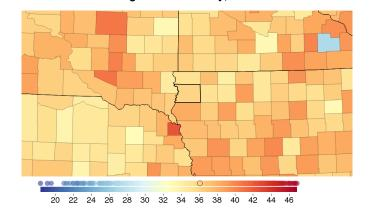


Fig. 32: Male obesity, 2011



#### FINDINGS: RECOMMENDED PHYSICAL ACTIVITY

Sex	Sioux County	Iowa	National	National rank	% change 2001-2011
Female	48.7	52.9	52.6	1820	+6.0
Male	49.4	54.1	56.3	2310	-8.4

prevalence (%), age-standardized, 2011

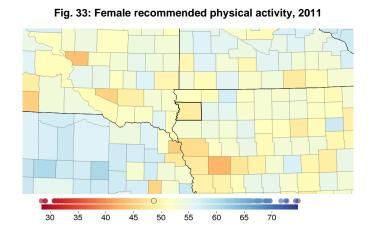
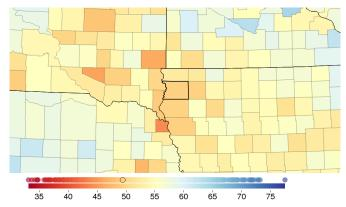


Fig. 34: Male recommended physical activity, 2011



#### **CITATION:**

Institute for Health Metrics and Evaluation (IHME), US County Profile: Sioux County, Iowa. Seattle, WA: IHME, 2016.

Institute for Health Metrics and Evaluation 2301 Fifth Ave., Suite 600 Seattle, WA 98121 USA Telephone: +1-206-897-2800 E-mail: engage@healthdata.org www.healthdata.org

