COUNTY PROFILE: Stanton County, Kansas

US COUNTY PERFORMANCE

The Institute for Health Metrics and Evaluation (IHME) at the University of Washington analyzed the performance of all 3,142 US counties or county-equivalents in terms of life expectancy at birth, mortality rates for select causes, alcohol use, smoking prevalence, obesity prevalence, and recommended physical activity using novel small area estimation techniques and the most up-to-date county-level information.

Explore more results using the interactive US Health Map data visualization (http://vizhub.healthdata.org/subnational/usa).

FINDINGS: LIFE EXPECTANCY

Sex	Stanton County	Kansas	National	National rank	% change 1980-2014
Female	80.8	81.0	81.5	1339	+2.5
Male	76.7	76.5	76.7	1059	+8.5

life expectancy at birth (years), 2014

Fig. 1: Female life expectancy, 2014

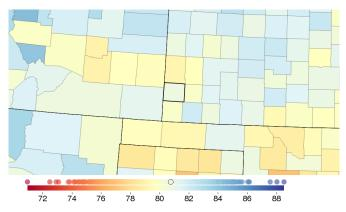
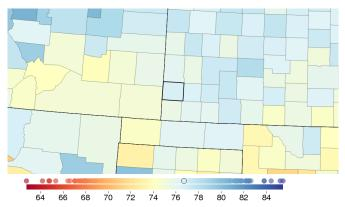


Fig. 2: Male life expectancy, 2014



FINDINGS: ALL-CAUSE MORTALITY

% change 1980-2014	National rank	National	Kansas	Stanton County	Sex
-8.6	1168	667.8	695.4	688.2	Female
-33.0	669	930.1	963.7	880.5	Male

Fig. 3: Female all-cause mortality, 2014

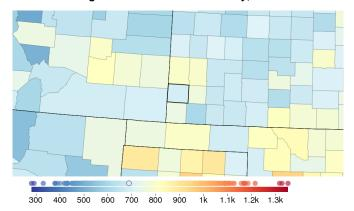
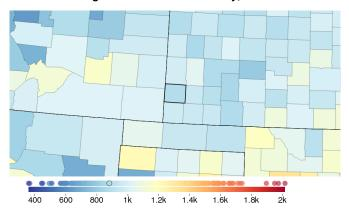


Fig. 4: Male all-cause mortality, 2014



FINDINGS: ISCHEMIC HEART DISEASE

% change 1980-2014	National rank	National	Kansas	Stanton County	Sex
-52.8	445	124.9	123.8	95.6	Female
-65.7	588	191.5	194.9	164.0	Male

rate per 100,000 population, age-standardized, 2014

Fig. 5: Female ischemic heart disease, 2014

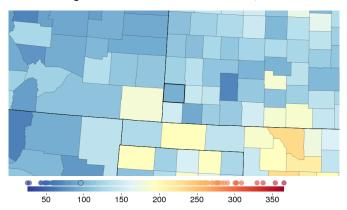


Fig. 6: Male ischemic heart disease, 2014

FINDINGS: CEREBROVASCULAR DISEASE (STROKE)

% change 1980-2014	National rank	National	Kansas	Stanton County	Sex
-23.3	1272	47.4	56.1	48.8	Female
-55.8	67	48.8	54.1	32.6	Male

Fig. 7: Female cerebrovascular disease (stroke), 2014

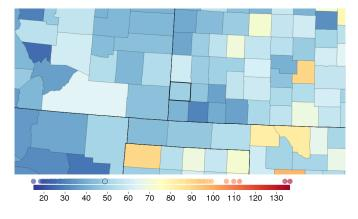
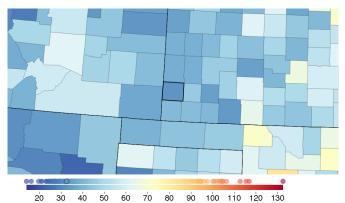


Fig. 8: Male cerebrovascular disease (stroke), 2014



FINDINGS: TRACHEAL, BRONCHUS, AND LUNG CANCER

% change 1980-2014	National rank	National	Kansas	Stanton County	Sex
+65.5	650	43.8	46.5	37.9	Female
-32.7	919	67.6	72.4	63.7	Male

rate per 100,000 population, age-standardized, 2014

Fig. 9: Female tracheal, bronchus, and lung cancer, 2014

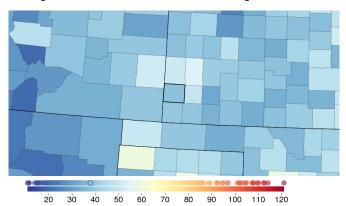


Fig. 10: Male tracheal, bronchus, and lung cancer, 2014

FINDINGS: BREAST CANCER

% change 1980-2014	National rank	National	Kansas	Stanton County	Sex
-15.3	1392	25.9	25.5	25.3	Female
-14.1	859	0.3	0.3	0.3	Male

Fig. 11: Female breast cancer, 2014

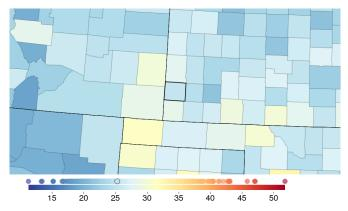
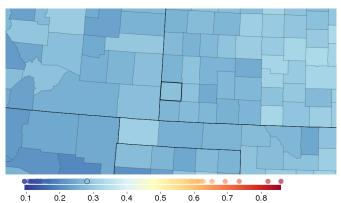


Fig. 12: Male breast cancer, 2014

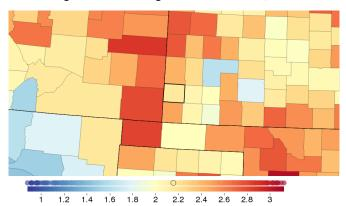


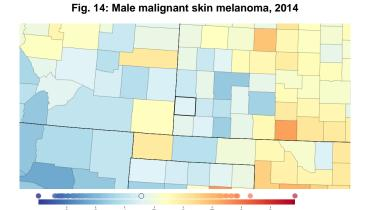
FINDINGS: MALIGNANT SKIN MELANOMA

% change 1980-2014	National rank	National	Kansas	Stanton County	Sex
+0.1	1716	1.9	2.2	2.2	Female
+14.0	1170	4.5	5.0	4.6	Male

rate per 100,000 population, age-standardized, 2014

Fig. 13: Female malignant skin melanoma, 2014





FINDINGS: DIABETES, UROGENITAL, BLOOD, AND ENDOCRINE DISEASES MORTALITY

% change 1980-2014	National rank	National	Kansas	Stanton County	Sex
+37.6	1044	49.6	50.6	48.8	Female
+30.8	1338	63.8	63.6	64.5	Male

Fig. 15: Female diabetes, urogenital, blood, and endocrine diseases mortality, 2014

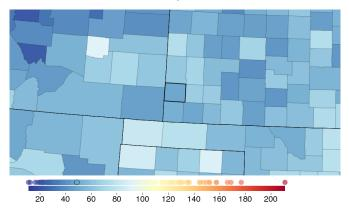
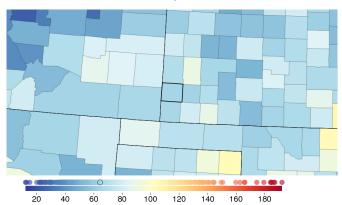


Fig. 16: Male diabetes, urogenital, blood, and endocrine diseases mortality, 2014



FINDINGS: SELF-HARM AND INTERPERSONAL VIOLENCE MORTALITY

Sex	Stanton County	Kansas	National	National rank	% change 1980-2014
Female	8.4	9.6	9.0	1048	+0.3
Male	30.3	32.3	30.9	1269	-13.3

rate per 100,000 population, age-standardized, 2014

Fig. 17: Female self-harm and interpersonal violence mortality, 2014

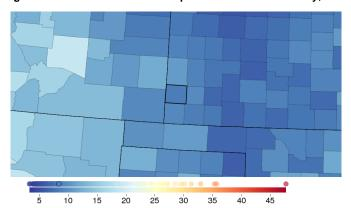
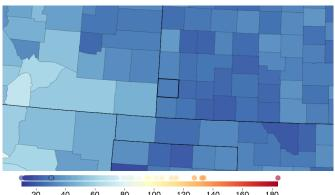


Fig. 18: Male self-harm and interpersonal violence mortality, 2014



FINDINGS: TRANSPORT INJURIES MORTALITY

% change 1980-2014	National rank	National	Kansas	Stanton County	Sex
-12.5	2844	8.1	10.3	21.6	Female
-17.1	2994	19.8	23.1	56.2	Male

Fig. 19: Female transport injuries mortality, 2014

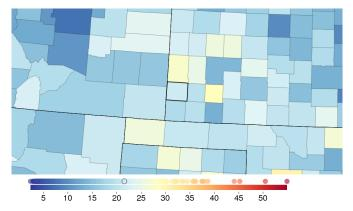
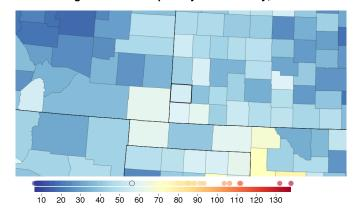


Fig. 20: Male transport injuries mortality, 2014



FINDINGS: MENTAL AND SUBSTANCE USE DISORDERS MORTALITY

% change 1980-2014	National rank	National	Kansas	Stanton County	Sex
+352.6	1161	8.2	7.9	6.6	Female
+99.0	504	18.7	15.1	9.5	Male

rate per 100,000 population, age-standardized, 2014

Fig. 21: Female mental and substance use disorders mortality, 2014

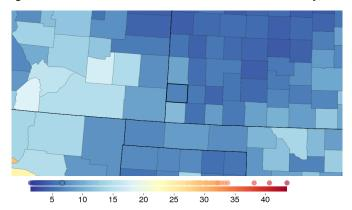
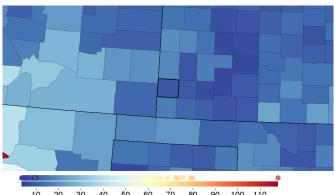


Fig. 22: Male mental and substance use disorders mortality, 2014



FINDINGS: CIRRHOSIS AND OTHER CHRONIC LIVER DISEASES MORTALITY

% change 1980-2014	National rank	National	Kansas	Stanton County	Sex
+36.3	2233	11.8	12.1	14.6	Female
+9.5	1272	22.2	21.9	20.5	Male

Fig. 23: Female cirrhosis and other chronic liver diseases mortality, 2014

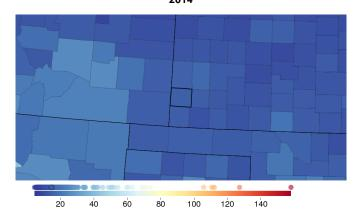
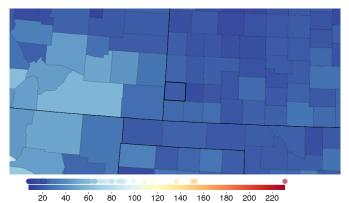


Fig. 24: Male cirrhosis and other chronic liver diseases mortality, 2014

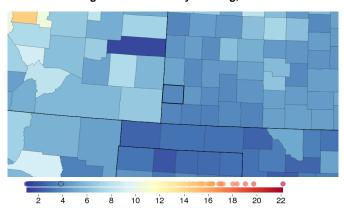


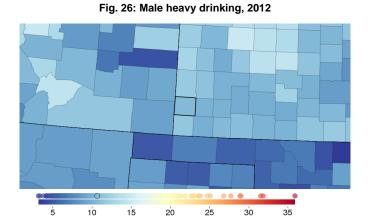
FINDINGS: HEAVY DRINKING

% change 2005-2012	National rank	National	Kansas	Stanton County	Sex
+86.0	902	6.7	5.5	3.8	Female
+51.7	1729	9.9	9.8	10.7	Male

prevalence (%), age-standardized, 2012

Fig. 25: Female heavy drinking, 2012





FINDINGS: BINGE DRINKING

Sex	Stanton County	Kansas	National	National rank	% change 2002-2012
Female	8.4	11.8	12.4	960	+30.4
Male	26.5	24.6	24.5	1979	+19.8

prevalence (%), age-standardized, 2012

Fig. 27: Female binge drinking, 2012

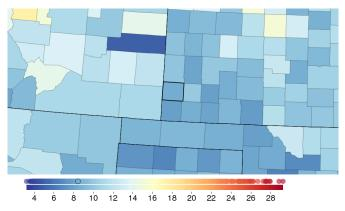
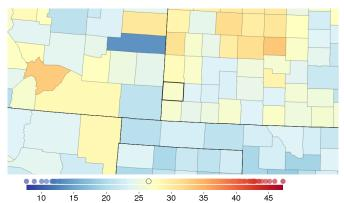


Fig. 28: Male binge drinking, 2012

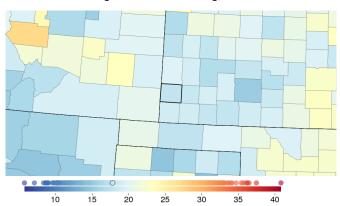


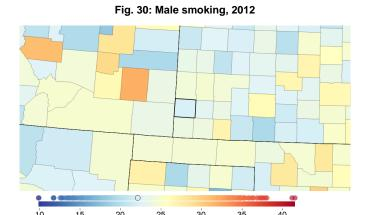
FINDINGS: SMOKING

% change 1996-2012	National rank	National	Kansas	Stanton County	Sex
-10.8	519	17.9	19.3	17.8	Female
-20.3	602	22.2	22.9	22.1	Male

prevalence (%), age-standardized, 2012

Fig. 29: Female smoking, 2012





FINDINGS: OBESITY

% change 2001-2011	National rank	National	Kansas	Stanton County	Sex
+32.5	2045	36.1	37.3	40.5	Female
+42.9	2199	33.8	35.8	38.9	Male

prevalence (%), age-standardized, 2011

Fig. 31: Female obesity, 2011

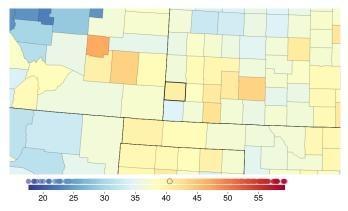
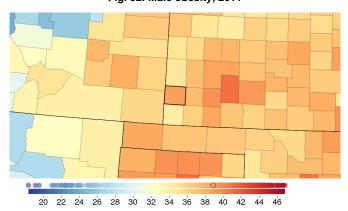


Fig. 32: Male obesity, 2011



FINDINGS: RECOMMENDED PHYSICAL ACTIVITY

Sex	Stanton County	Kansas	National	National rank	% change 2001-2011
Female	46.9	50.5	52.6	2066	+0.7
Male	48.0	53.5	56.3	2511	-6.8

prevalence (%), age-standardized, 2011

Fig. 33: Female recommended physical activity, 2011

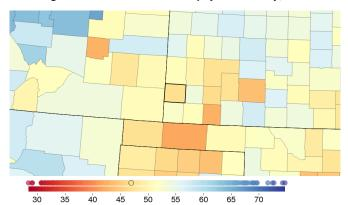
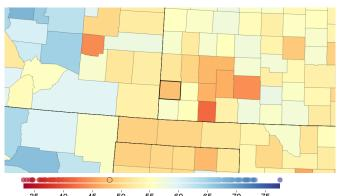


Fig. 34: Male recommended physical activity, 2011



CITATION:

Institute for Health Metrics and Evaluation (IHME), US County Profile: Stanton County, Kansas. Seattle, WA: IHME, 2016.

Institute for Health Metrics and Evaluation 2301 Fifth Ave., Suite 600 Seattle, WA 98121 USA

Telephone: +1-206-897-2800 E-mail: engage@healthdata.org

www.healthdata.org

