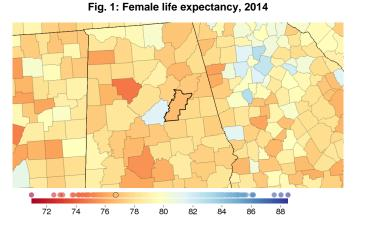
US COUNTY PERFORMANCE

The Institute for Health Metrics and Evaluation (IHME) at the University of Washington analyzed the performance of all 3,142 US counties or county-equivalents in terms of life expectancy at birth, mortality rates for select causes, alcohol use, smoking prevalence, obesity prevalence, and recommended physical activity using novel small area estimation techniques and the most up-to-date county-level information.

Explore more results using the interactive US Health Map data visualization (http://vizhub.healthdata.org/subnational/usa).

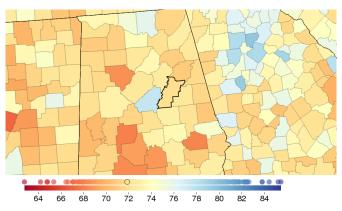
FINDINGS: LIFE EXPECTANCY

Sex	Talladega County	Alabama	National	National rank	% change 1980-2014
Female	76.7	78.3	81.5	2997	+1.3
Male	71.9	72.9	76.7	2790	+6.5



life expectancy at birth (years), 2014

Fig. 2: Male life expectancy, 2014



FINDINGS: ALL-CAUSE MORTALITY

Sex	Talladega County	Alabama	National	National rank	% change 1980-2014
Female	960.7	841.7	667.8	3017	+2.1
Male	1264.9	1195.9	930.1	2743	-21.8

Fig. 3: Female all-cause mortality, 2014

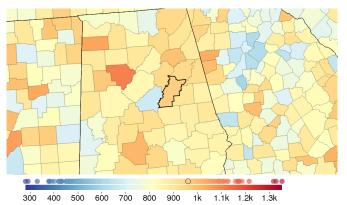
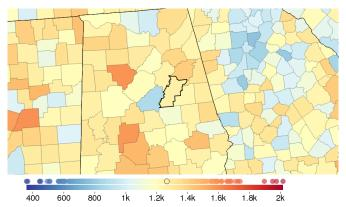


Fig. 4: Male all-cause mortality, 2014



FINDINGS: ISCHEMIC HEART DISEASE

Sex	Talladega County	Alabama	National	National rank	% change 1980-2014
Female	188.9	157.8	124.9	2784	-28.0
Male	239.4	233.7	191.5	2225	-50.8

rate per 100,000 population, age-standardized, 2014

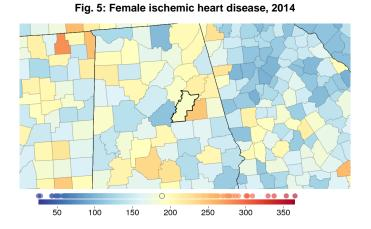
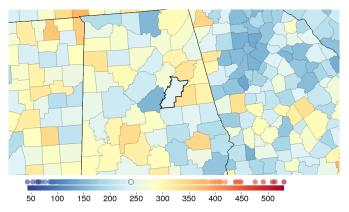
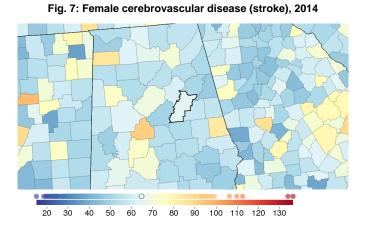


Fig. 6: Male ischemic heart disease, 2014

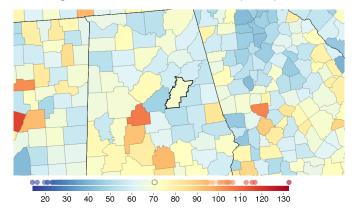


FINDINGS: CEREBROVASCULAR DISEASE (STROKE)

Sex	Talladega County	Alabama	National	National rank	% change 1980-2014
Female	64.7	59.8	47.4	2701	-44.7
Male	70.4	64.0	48.8	2875	-54.7







FINDINGS: TRACHEAL, BRONCHUS, AND LUNG CANCER

Sex	Talladega County	Alabama	National	National rank	% change 1980-2014
Female	59.1	52.5	43.8	2593	+83.6
Male	116.3	101.0	67.6	2845	-19.8

rate per 100,000 population, age-standardized, 2014

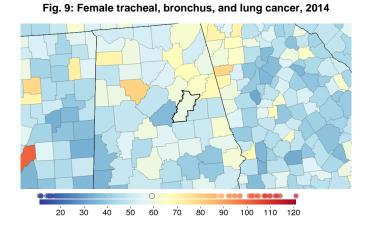
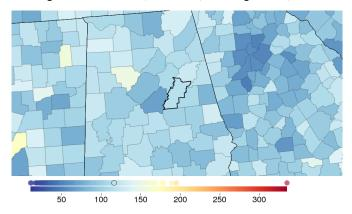


Fig. 10: Male tracheal, bronchus, and lung cancer, 2014



FINDINGS: BREAST CANCER

Sex	Talladega County	Alabama	National	National rank	% change 1980-2014
Female	33.7	30.2	25.9	3009	-8.7
Male	0.4	0.4	0.3	2800	-12.3

rate per 100,000 population, age-standardized, 2014

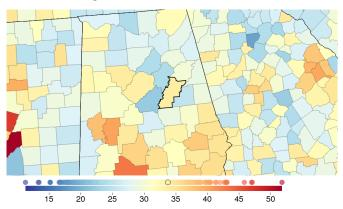


Fig. 11: Female breast cancer, 2014

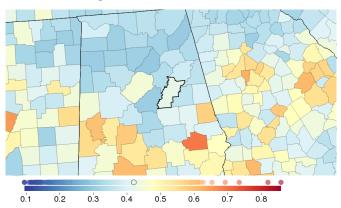
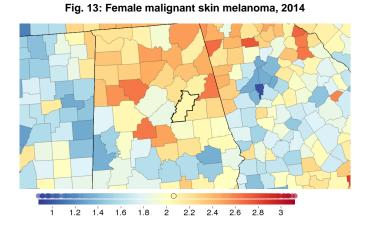


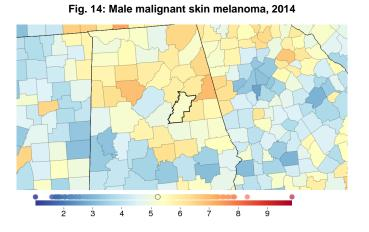
Fig. 12: Male breast cancer, 2014

FINDINGS: MALIGNANT SKIN MELANOMA

Sex	Talladega County	Alabama	National	National rank	% change 1980-2014
Female	2.1	2.1	1.9	1384	-3.9
Male	5.2	5.2	4.5	1987	+41.5

rate per 100,000 population, age-standardized, 2014





FINDINGS: DIABETES, UROGENITAL, BLOOD, AND ENDOCRINE DISEASES MORTALITY

Sex	Talladega County	Alabama	National	National rank	% change 1980-2014
Female	63.8	64.3	49.6	2203	+9.7
Male	74.6	78.8	63.8	2049	+17.2

Fig. 15: Female diabetes, urogenital, blood, and endocrine diseases mortality, 2014

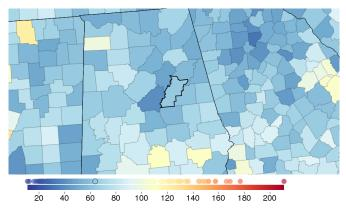
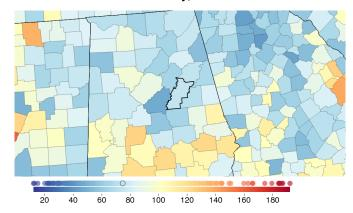


Fig. 16: Male diabetes, urogenital, blood, and endocrine diseases mortality, 2014

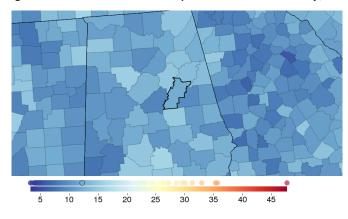


FINDINGS: SELF-HARM AND INTERPERSONAL VIOLENCE MORTALITY

Sex	Talladega County	Alabama	National	National rank	% change 1980-2014
Female	12.2	11.7	9.0	2471	-12.5
Male	43.2	42.8	30.9	2629	-3.6

rate per 100,000 population, age-standardized, 2014

Fig. 17: Female self-harm and interpersonal violence mortality, 2014



FINDINGS: TRANSPORT INJURIES MORTALITY

Sex	Talladega County	Alabama	National	National rank	% change 1980-2014
Female	18.6	14.8	8.1	2520	-4.5
Male	37.4	34.6	19.8	2162	-34.7

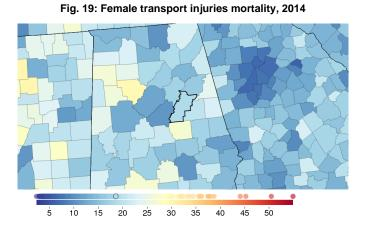


Fig. 20: Male transport injuries mortality, 2014

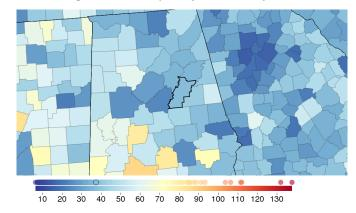
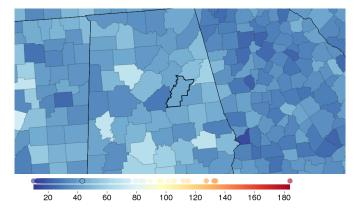


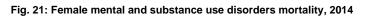
Fig. 18: Male self-harm and interpersonal violence mortality, 2014



FINDINGS: MENTAL AND SUBSTANCE USE DISORDERS MORTALITY

Sex	Talladega County	Alabama	National	National rank	% change 1980-2014
Female	9.6	10.1	8.2	2074	+433.6
Male	11.1	18.9	18.7	787	+149.5

rate per 100,000 population, age-standardized, 2014



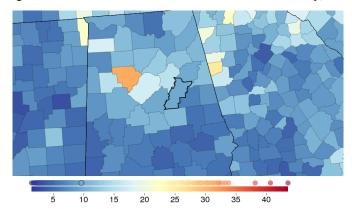
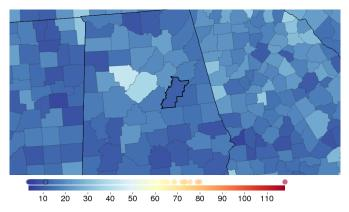


Fig. 22: Male mental and substance use disorders mortality, 2014



FINDINGS: CIRRHOSIS AND OTHER CHRONIC LIVER DISEASES MORTALITY

Sex	Talladega County	Alabama	National	National rank	% change 1980-2014
Female	22.4	15.3	11.8	3039	+46.0
Male	34.1	29.0	22.2	2832	+21.1

rate per 100,000 population, age-standardized, 2014

Fig. 23: Female cirrhosis and other chronic liver diseases mortality, 2014

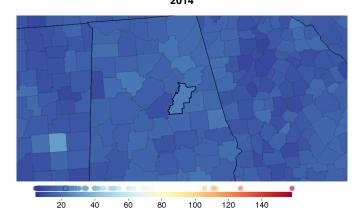
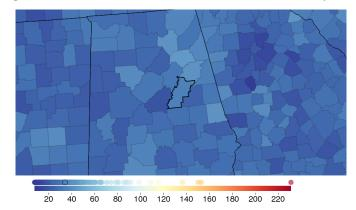


Fig. 24: Male cirrhosis and other chronic liver diseases mortality, 2014

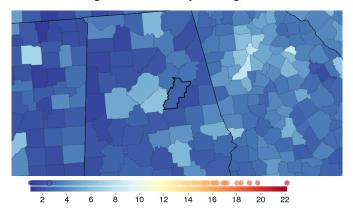



FINDINGS: HEAVY DRINKING

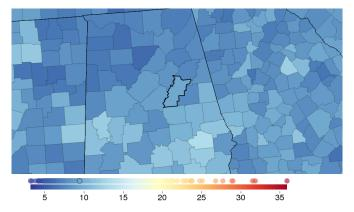
Sex	Talladega County	Alabama	National	National rank	% change 2005-2012
Female	2.6	4.3	6.7	351	+8.8
Male	9.4	8.9	9.9	1211	+16.8

prevalence (%), age-standardized, 2012

Fig. 25: Female heavy drinking, 2012

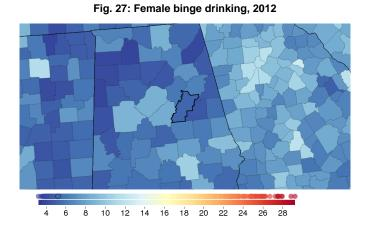


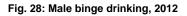


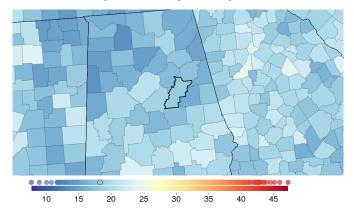


Sex	Talladega County	Alabama	National	National rank	% change 2002-2012
Female	5.2	7.9	12.4	164	+4.9
Male	18.3	19.1	24.5	427	-0.6

prevalence (%), age-standardized, 2012







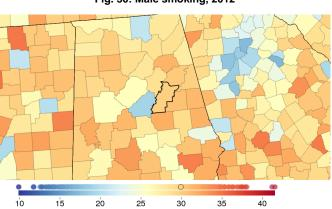
FINDINGS: BINGE DRINKING

FINDINGS: SMOKING

Sex	Talladega County	Alabama	National	National rank	% change 1996-2012
Female	23.0	21.0	17.9	1929	-12.0
Male	29.9	26.8	22.2	2666	-7.8

Fig. 29: Female smoking, 2012

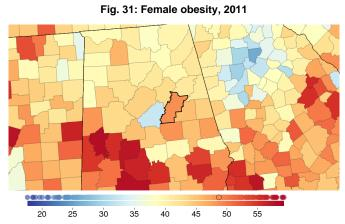
prevalence (%), age-standardized, 2012



FINDINGS: OBESITY

Sex	Talladega County	Alabama	National	National rank	% change 2001-2011
Female	48.7	42.2	36.1	2980	+23.8
Male	40.0	37.3	33.8	2558	+20.9

prevalence (%), age-standardized, 2011



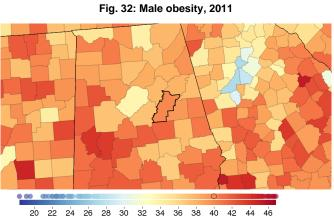


Fig. 30: Male smoking, 2012

FINDINGS: RECOMMENDED PHYSICAL ACTIVITY

Sex	Talladega County	Alabama	National	National rank	% change 2001-2011
Female	39.6	42.0	52.6	2825	+10.4
Male	46.1	49.5	56.3	2746	-6.1

prevalence (%), age-standardized, 2011

Fig. 33: Female recommended physical activity, 2011

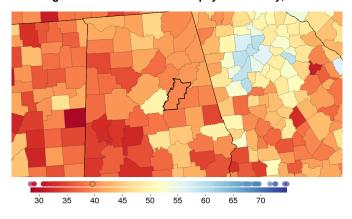
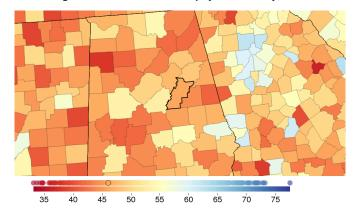


Fig. 34: Male recommended physical activity, 2011



CITATION:

Institute for Health Metrics and Evaluation (IHME), US County Profile: Talladega County, Alabama. Seattle, WA: IHME, 2016.

Institute for Health Metrics and Evaluation 2301 Fifth Ave., Suite 600 Seattle, WA 98121 USA Telephone: +1-206-897-2800 E-mail: engage@healthdata.org www.healthdata.org

