US COUNTY PERFORMANCE

The Institute for Health Metrics and Evaluation (IHME) at the University of Washington analyzed the performance of all 3,142 US counties or county-equivalents in terms of life expectancy at birth, mortality rates for select causes, alcohol use, smoking prevalence, obesity prevalence, and recommended physical activity using novel small area estimation techniques and the most up-to-date county-level information.

Explore more results using the interactive US Health Map data visualization (http://vizhub.healthdata.org/subnational/usa).

FINDINGS: LIFE EXPECTANCY

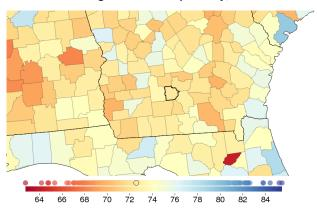
Sex	Tift County	Georgia	National	National rank	% change 1980-2014
Female	78.0	79.7	81.5	2630	+2.0
Male	72.6	75.0	76.7	2630	+6.7

 72
 74
 76
 78
 80
 82
 84
 86
 88

Fig. 1: Female life expectancy, 2014

life expectancy at birth (years), 2014

Fig. 2: Male life expectancy, 2014



FINDINGS: ALL-CAUSE MORTALITY

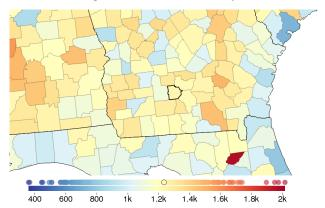
Sex	Tift County	Georgia	National	National rank	% change 1980-2014
Female	849.2	758.7	667.8	2528	-2.8
Male	1234.5	1044.9	930.1	2652	-23.3

rate per 100,000 population, age-standardized, 2014

300 400 500 600 700 800 900 1k 1.1k 1.2k 1.3k

Fig. 3: Female all-cause mortality, 2014

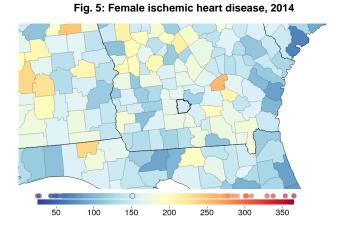
Fig. 4: Male all-cause mortality, 2014

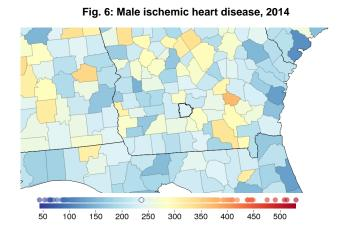


FINDINGS: ISCHEMIC HEART DISEASE

Sex	Tift County	Georgia	National	National rank	% change 1980-2014
Female	151.0	129.9	124.9	2105	-35.6
Male	236.5	194.1	191.5	2172	-54.2

rate per 100,000 population, age-standardized, 2014





FINDINGS: CEREBROVASCULAR DISEASE (STROKE)

Sex	Tift County	Georgia	National	National rank	% change 1980-2014
Female	61.5	54.1	47.4	2523	-52.9
Male	67.1	57.8	48.8	2753	-58.9

rate per 100,000 population, age-standardized, 2014

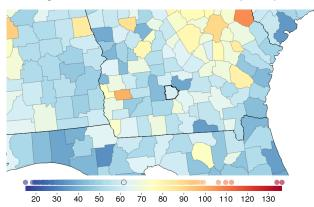


Fig. 7: Female cerebrovascular disease (stroke), 2014

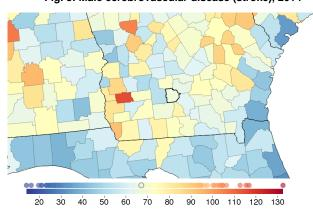


Fig. 8: Male cerebrovascular disease (stroke), 2014

FINDINGS: TRACHEAL, BRONCHUS, AND LUNG CANCER

Sex	Tift County	Georgia	National	National rank	% change 1980-2014
Female	45.0	46.4	43.8	1294	+58.0
Male	97.0	80.2	67.6	2352	-28.2

rate per 100,000 population, age-standardized, 2014

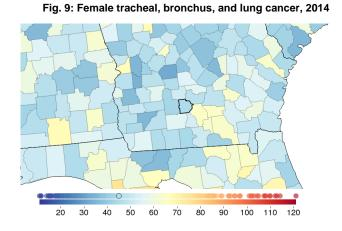
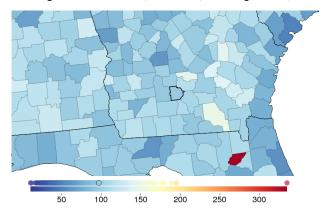


Fig. 10: Male tracheal, bronchus, and lung cancer, 2014



FINDINGS: BREAST CANCER

Sex	Tift County	Georgia	National	National rank	% change 1980-2014
Female	29.1	28.6	25.9	2489	+13.2
Male	0.4	0.4	0.3	2863	-0.2

rate per 100,000 population, age-standardized, 2014

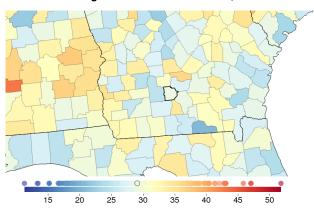


Fig. 11: Female breast cancer, 2014

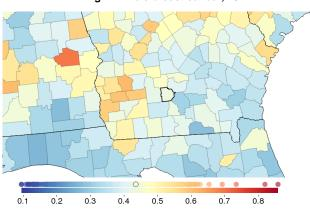
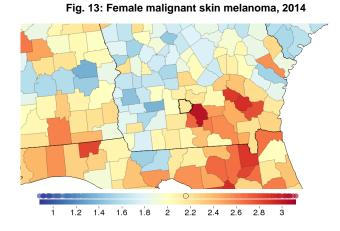


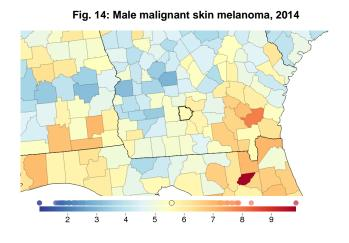
Fig. 12: Male breast cancer, 2014

FINDINGS: MALIGNANT SKIN MELANOMA

Sex	Tift County	Georgia	National	National rank	% change 1980-2014
Female	2.2	1.7	1.9	1726	+12.0
Male	5.6	4.4	4.5	2359	+50.9

rate per 100,000 population, age-standardized, 2014





FINDINGS: DIABETES, UROGENITAL, BLOOD, AND ENDOCRINE DISEASES MORTALITY

Sex	Tift County	Georgia	National	National rank	% change 1980-2014
Female	82.7	58.6	49.6	2905	+96.9
Male	113.9	71.3	63.8	3062	+114.6

rate per 100,000 population, age-standardized, 2014

Fig. 15: Female diabetes, urogenital, blood, and endocrine diseases mortality, 2014

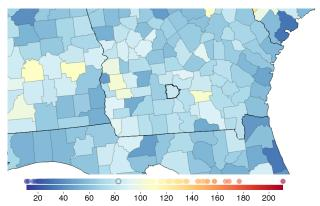
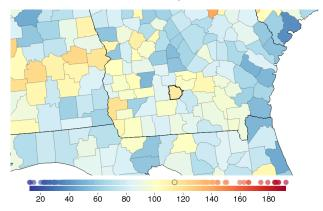


Fig. 16: Male diabetes, urogenital, blood, and endocrine diseases mortality, 2014

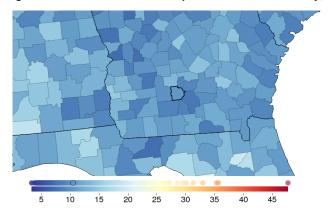


FINDINGS: SELF-HARM AND INTERPERSONAL VIOLENCE MORTALITY

Sex	Tift County	Georgia	National	National rank	% change 1980-2014
Female	10.5	9.5	9.0	1942	-37.6
Male	40.0	33.1	30.9	2386	-16.8

rate per 100,000 population, age-standardized, 2014

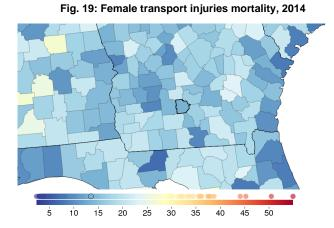
Fig. 17: Female self-harm and interpersonal violence mortality, 2014



FINDINGS: TRANSPORT INJURIES MORTALITY

Sex	Tift County	Georgia	National	National rank	% change 1980-2014
Female	13.5	10.4	8.1	1580	-25.4
Male	32.4	24.4	19.8	1726	-30.6

rate per 100,000 population, age-standardized, 2014





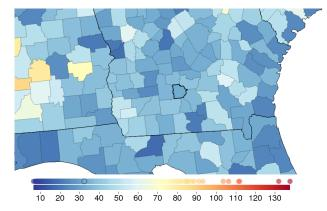
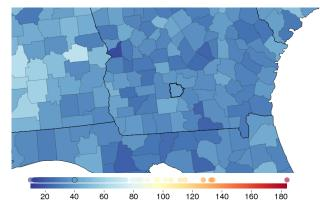


Fig. 18: Male self-harm and interpersonal violence mortality, 2014



FINDINGS: MENTAL AND SUBSTANCE USE DISORDERS MORTALITY

Sex	Tift County	Georgia	National	National rank	% change 1980-2014
Female	6.2	8.2	8.2	989	+90.9
Male	11.8	17.4	18.7	900	-9.4

rate per 100,000 population, age-standardized, 2014



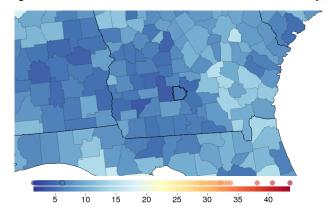
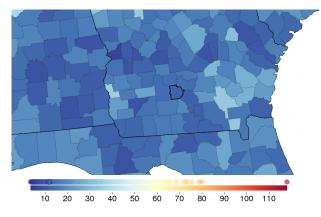


Fig. 22: Male mental and substance use disorders mortality, 2014



FINDINGS: CIRRHOSIS AND OTHER CHRONIC LIVER DISEASES MORTALITY

Sex	Tift County	Georgia	National	National rank	% change 1980-2014
Female	16.0	12.1	11.8	2561	+7.9
Male	27.5	22.1	22.2	2333	+2.2

rate per 100,000 population, age-standardized, 2014

Fig. 23: Female cirrhosis and other chronic liver diseases mortality,

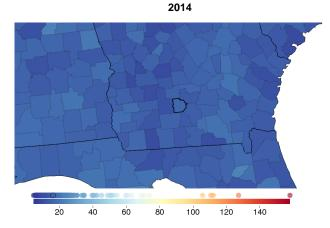
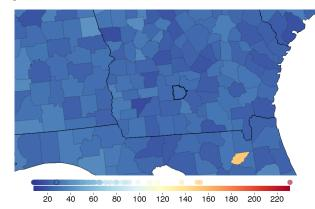


Fig. 24: Male cirrhosis and other chronic liver diseases mortality, 2014

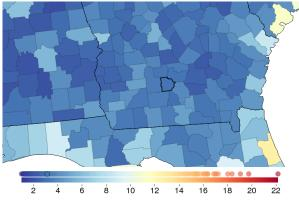


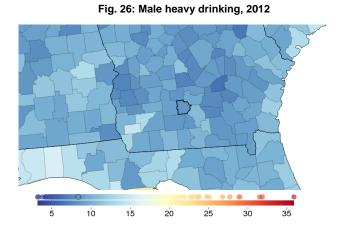
FINDINGS: HEAVY DRINKING

Sex	Tift County	Georgia	National	National rank	% change 2005-2012
Female	3.1	5.2	6.7	577	+20.6
Male	8.4	8.7	9.9	716	+6.9

prevalence (%), age-standardized, 2012

Fig. 25: Female heavy drinking, 2012





FINDINGS: BINGE DRINKING

Sex	Tift County	Georgia	National	National rank	% change 2002-2012
Female	7.4	9.8	12.4	687	+19.6
Male	18.4	20.8	24.5	443	+7.3

prevalence (%), age-standardized, 2012

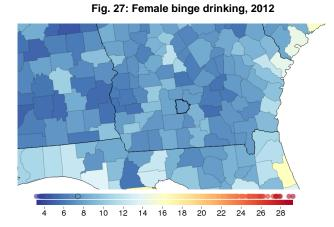
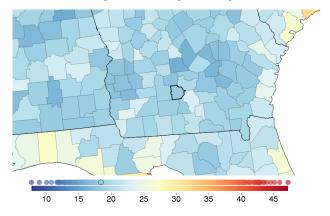


Fig. 28: Male binge drinking, 2012

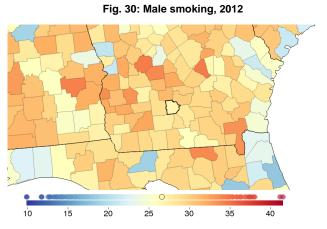


FINDINGS: SMOKING

Sex	Tift County	Georgia	National	National rank	% change 1996-2012
Female	24.1	17.9	17.9	2264	+4.9
Male	26.6	23.7	22.2	1867	-14.1

prevalence (%), age-standardized, 2012

Fig. 29: Female smoking, 2012 10 15 20 25 зо 35 40



FINDINGS: OBESITY

Sex	Tift County	Georgia	National	National rank	% change 2001-2011
Female	45.4	38.1	36.1	2784	+16.8
Male	37.1	34.6	33.8	1411	+24.0

prevalence (%), age-standardized, 2011

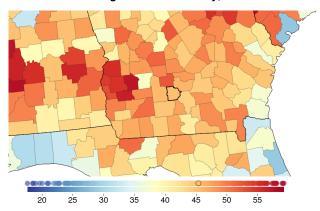
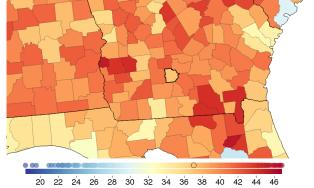


Fig. 31: Female obesity, 2011

Fig. 32: Male obesity, 2011



FINDINGS: RECOMMENDED PHYSICAL ACTIVITY

Sex	Tift County	Georgia	National	National rank	% change 2001-2011
Female	41.5	50.8	52.6	2704	+29.6
Male	54.8	54.6	56.3	1273	+20.1

prevalence (%), age-standardized, 2011

Fig. 33: Female recommended physical activity, 2011

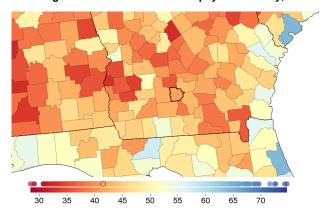
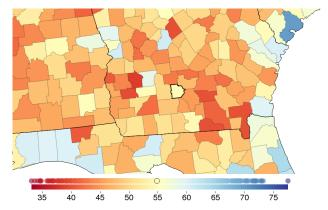


Fig. 34: Male recommended physical activity, 2011



CITATION:

Institute for Health Metrics and Evaluation (IHME), US County Profile: Tift County, Georgia. Seattle, WA: IHME, 2016.

Institute for Health Metrics and Evaluation 2301 Fifth Ave., Suite 600 Seattle, WA 98121 USA Telephone: +1-206-897-2800 E-mail: engage@healthdata.org www.healthdata.org

