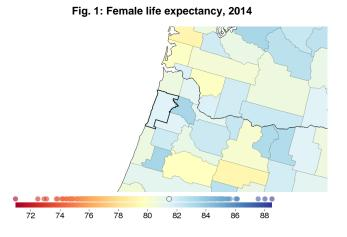
US COUNTY PERFORMANCE

The Institute for Health Metrics and Evaluation (IHME) at the University of Washington analyzed the performance of all 3,142 US counties or county-equivalents in terms of life expectancy at birth, mortality rates for select causes, alcohol use, smoking prevalence, obesity prevalence, and recommended physical activity using novel small area estimation techniques and the most up-to-date county-level information.

Explore more results using the interactive US Health Map data visualization (http://vizhub.healthdata.org/subnational/usa).

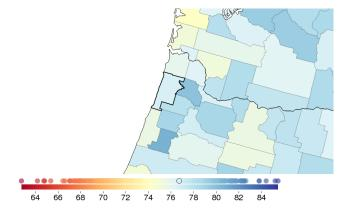
FINDINGS: LIFE EXPECTANCY

Sex	Tillamook County	Oregon	National	National rank	% change 1980-2014
Female	81.5	81.5	81.5	920	+4.0
Male	76.7	77.4	76.7	1051	+7.9



life expectancy at birth (years), 2014

Fig. 2: Male life expectancy, 2014



FINDINGS: ALL-CAUSE MORTALITY

Sex	Tillamook County	Oregon	National	National rank	% change 1980-2014
Female	661.4	662.2	667.8	900	-18.6
Male	922.9	896.3	930.1	952	-30.6

rate per 100,000 population, age-standardized, 2014

Fig. 3: Female all-cause mortality, 2014

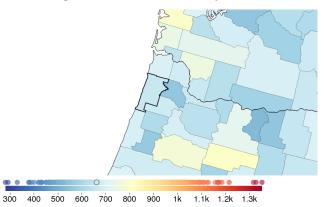
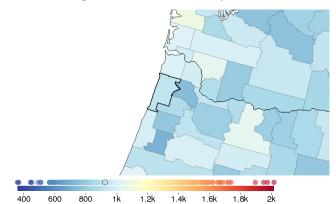


Fig. 4: Male all-cause mortality, 2014



FINDINGS: ISCHEMIC HEART DISEASE

Sex	Tillamook County	Oregon	National	National rank	% change 1980-2014
Female	82.4	84.3	124.9	179	-58.0
Male	154.4	144.8	191.5	407	-62.9

rate per 100,000 population, age-standardized, 2014

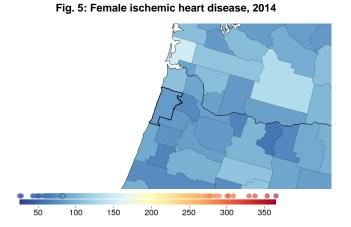
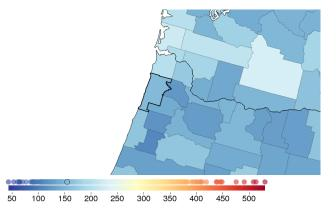


Fig. 6: Male ischemic heart disease, 2014



FINDINGS: CEREBROVASCULAR DISEASE (STROKE)

Sex	Tillamook County	Oregon	National	National rank	% change 1980-2014
Female	45.4	49.9	47.4	842	-47.9
Male	52.2	52.9	48.8	1589	-47.7

rate per 100,000 population, age-standardized, 2014

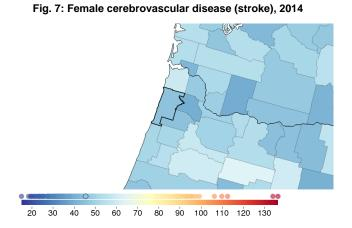
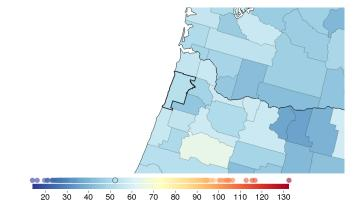


Fig. 8: Male cerebrovascular disease (stroke), 2014



FINDINGS: TRACHEAL, BRONCHUS, AND LUNG CANCER

Sex	Tillamook County	Oregon	National	National rank	% change 1980-2014
Female	47.0	47.5	43.8	1486	+17.2
Male	58.5	60.9	67.6	659	-41.8

rate per 100,000 population, age-standardized, 2014

Fig. 9: Female tracheal, bronchus, and lung cancer, 2014

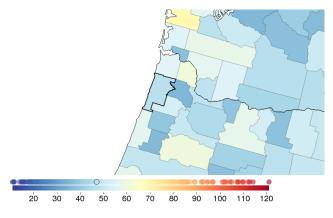
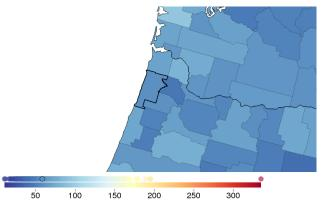


Fig. 10: Male tracheal, bronchus, and lung cancer, 2014



FINDINGS: BREAST CANCER

Sex	Tillamook County	Oregon	National	National rank	% change 1980-2014
Female	25.3	25.2	25.9	1395	-22.6
Male	0.3	0.3	0.3	690	-16.9

rate per 100,000 population, age-standardized, 2014

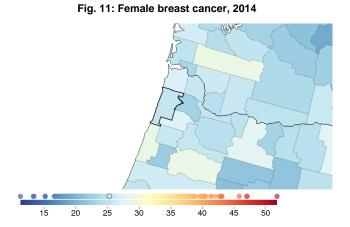
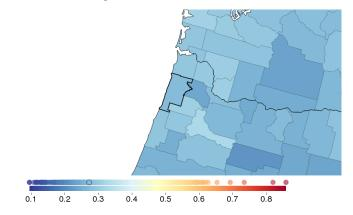


Fig. 12: Male breast cancer, 2014



FINDINGS: MALIGNANT SKIN MELANOMA

Sex	Tillamook County	Oregon	National	National rank	% change 1980-2014
Female	2.4	2.4	1.9	2292	+11.7
Male	5.1	5.0	4.5	1836	+28.3

rate per 100,000 population, age-standardized, 2014

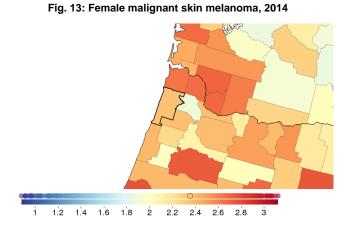
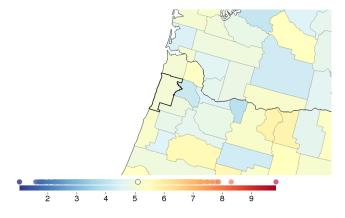


Fig. 14: Male malignant skin melanoma, 2014

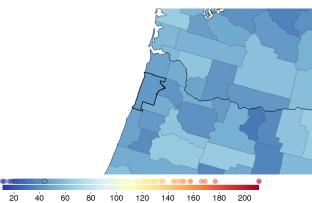


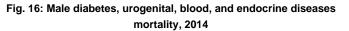
FINDINGS: DIABETES, UROGENITAL, BLOOD, AND ENDOCRINE DISEASES MORTALITY

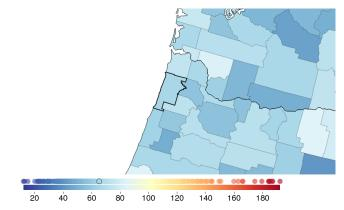
Sex	Tillamook County	Oregon	National	National rank	% change 1980-2014
Female	43.8	49.8	49.6	663	+58.2
Male	65.3	65.0	63.8	1402	+83.8

rate per 100,000 population, age-standardized, 2014

Fig. 15: Female diabetes, urogenital, blood, and endocrine diseases mortality, 2014





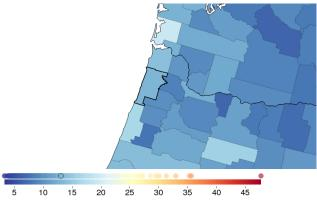


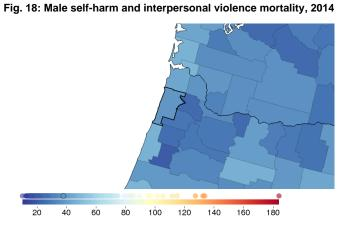
FINDINGS: SELF-HARM AND INTERPERSONAL VIOLENCE MORTALITY

Sex	Tillamook County	Oregon	National	National rank	% change 1980-2014
Female	13.0	11.5	9.0	2645	+19.3
Male	37.9	34.2	30.9	2189	+8.0

rate per 100,000 population, age-standardized, 2014

Fig. 17: Female self-harm and interpersonal violence mortality, 2014





FINDINGS: TRANSPORT INJURIES MORTALITY

Sex	Tillamook County	Oregon	National	National rank	% change 1980-2014
Female	11.1	7.0	8.1	1020	-50.3
Male	25.3	16.7	19.8	1036	-59.4

rate per 100,000 population, age-standardized, 2014

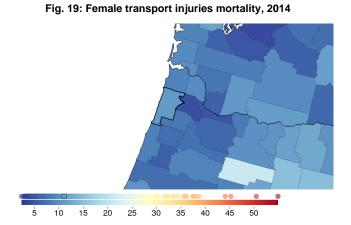
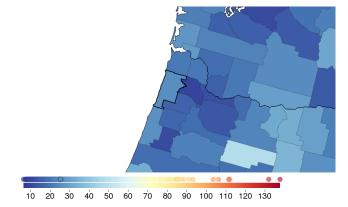


Fig. 20: Male transport injuries mortality, 2014

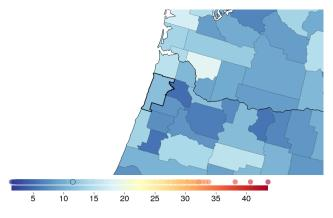


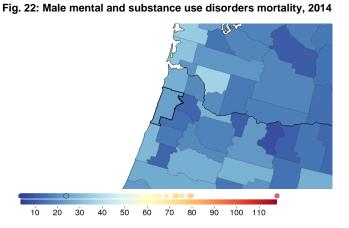
FINDINGS: MENTAL AND SUBSTANCE USE DISORDERS MORTALITY

Sex	Tillamook County	Oregon	National	National rank	% change 1980-2014
Female	11.5	9.1	8.2	2436	+248.8
Male	23.8	20.9	18.7	2571	+195.8

rate per 100,000 population, age-standardized, 2014







FINDINGS: CIRRHOSIS AND OTHER CHRONIC LIVER DISEASES MORTALITY

Sex	Tillamook County	Oregon	National	National rank	% change 1980-2014
Female	19.3	14.5	11.8	2921	+56.0
Male	29.4	25.7	22.2	2534	+47.3

rate per 100,000 population, age-standardized, 2014

Fig. 23: Female cirrhosis and other chronic liver diseases mortality,

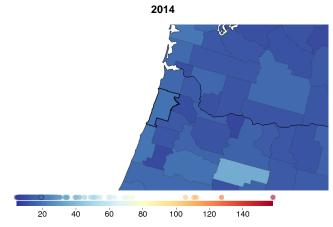
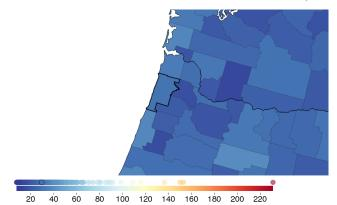


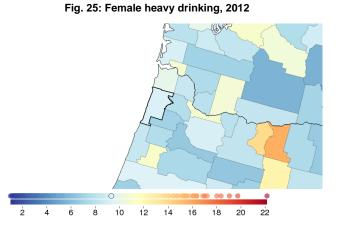
Fig. 24: Male cirrhosis and other chronic liver diseases mortality, 2014




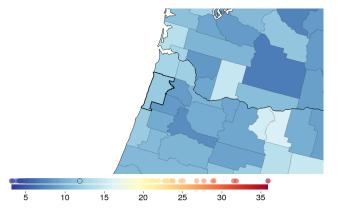
FINDINGS: HEAVY DRINKING

Sex	Tillamook County	Oregon	National	National rank	% change 2005-2012
Female	9.3	8.7	6.7	2852	+38.6
Male	11.9	10.0	9.9	2206	+8.2

prevalence (%), age-standardized, 2012







FINDINGS: BINGE DRINKING

Sex	Tillamook County	Oregon	National	National rank	% change 2002-2012
Female	13.4	13.0	12.4	2186	+2.4
Male	23.5	22.2	24.5	1441	-0.2

prevalence (%), age-standardized, 2012

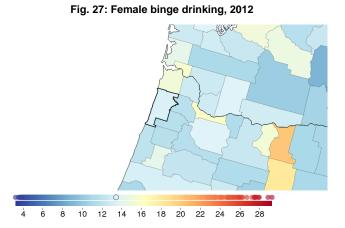
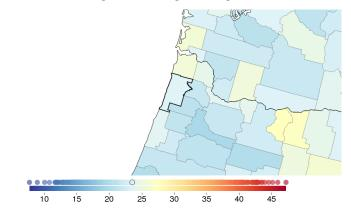


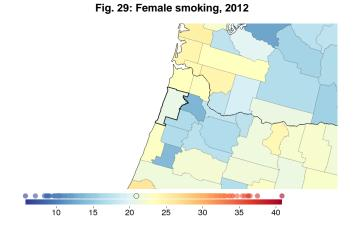
Fig. 28: Male binge drinking, 2012

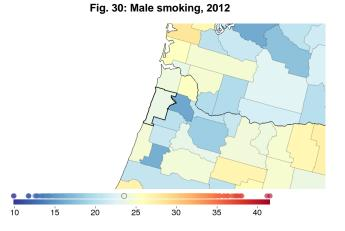


FINDINGS: SMOKING

Sex	Tillamook County	Oregon	National	National rank	% change 1996-2012
Female	20.9	18.4	17.9	1267	-10.6
Male	23.5	21.1	22.2	1008	-16.8

prevalence (%), age-standardized, 2012





FINDINGS: OBESITY

Sex	Tillamook County	Oregon	National	National rank	% change 2001-2011
Female	35.8	34.5	36.1	832	+23.2
Male	37.0	32.9	33.8	1406	+37.9

prevalence (%), age-standardized, 2011

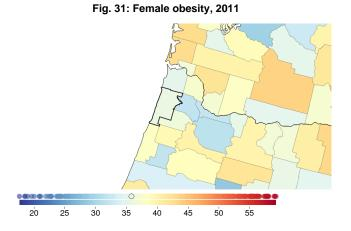
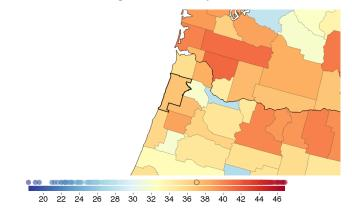


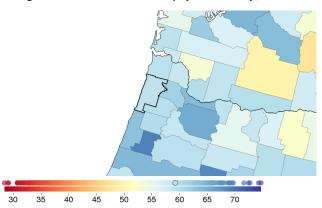
Fig. 32: Male obesity, 2011



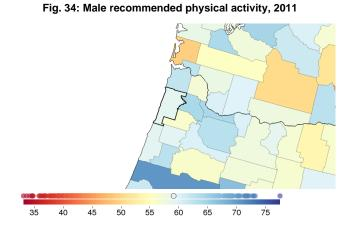
FINDINGS: RECOMMENDED PHYSICAL ACTIVITY

Sex	Tillamook County	Oregon	National	National rank	% change 2001-2011
Female	59.2	62.4	52.6	238	+13.8
Male	59.1	63.2	56.3	496	-5.4

prevalence (%), age-standardized, 2011







CITATION:

Institute for Health Metrics and Evaluation (IHME), US County Profile: Tillamook County, Oregon. Seattle, WA: IHME, 2016.

Institute for Health Metrics and Evaluation 2301 Fifth Ave., Suite 600 Seattle, WA 98121 USA Telephone: +1-206-897-2800 E-mail: engage@healthdata.org www.healthdata.org

