COUNTY PROFILE: Union Parish, Louisiana

US COUNTY PERFORMANCE

The Institute for Health Metrics and Evaluation (IHME) at the University of Washington analyzed the performance of all 3,142 US counties or county-equivalents in terms of life expectancy at birth, mortality rates for select causes, alcohol use, smoking prevalence, obesity prevalence, and recommended physical activity using novel small area estimation techniques and the most up-to-date county-level information.

Explore more results using the interactive US Health Map data visualization (http://vizhub.healthdata.org/subnational/usa).

FINDINGS: LIFE EXPECTANCY

% change 1980-2014	National rank	National	Louisiana	Union Parish	Sex
+1.6	2756	81.5	78.6	77.7	Female
+8.4	2503	76.7	73.1	73.1	Male

life expectancy at birth (years), 2014

Fig. 1: Female life expectancy, 2014

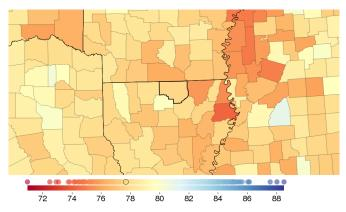
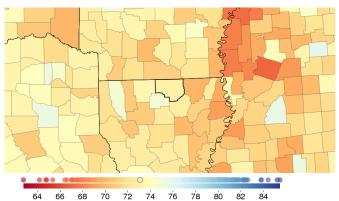


Fig. 2: Male life expectancy, 2014



FINDINGS: ALL-CAUSE MORTALITY

Sex	Union Parish	Louisiana	National	National rank	% change 1980-2014
Female	892.4	817.9	667.8	2781	-0.2
Male	1182.2	1161.0	930.1	2461	-27.9

Fig. 3: Female all-cause mortality, 2014

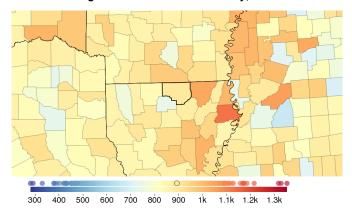
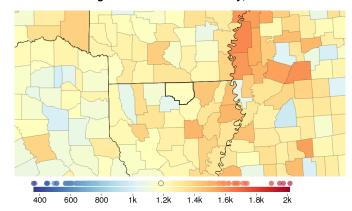


Fig. 4: Male all-cause mortality, 2014



FINDINGS: ISCHEMIC HEART DISEASE

% change 1980-2014	National rank	National	Louisiana	Union Parish	Sex
-45.4	2263	124.9	149.8	158.5	Female
-56.9	2065	191.5	234.0	230.5	Male

rate per 100,000 population, age-standardized, 2014

Fig. 5: Female ischemic heart disease, 2014

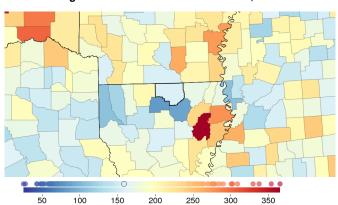
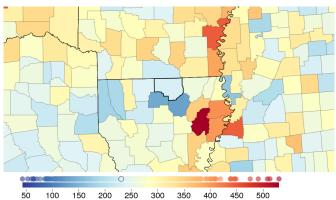


Fig. 6: Male ischemic heart disease, 2014



FINDINGS: CEREBROVASCULAR DISEASE (STROKE)

% change 1980-2014	National rank	National	Louisiana	Union Parish	Sex
-48.0	1788	47.4	53.5	53.2	Female
-63.5	744	48.8	56.9	44.8	Male

Fig. 7: Female cerebrovascular disease (stroke), 2014

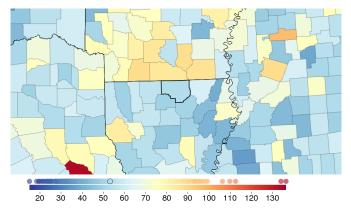
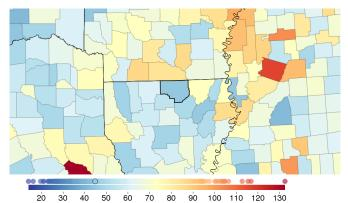


Fig. 8: Male cerebrovascular disease (stroke), 2014

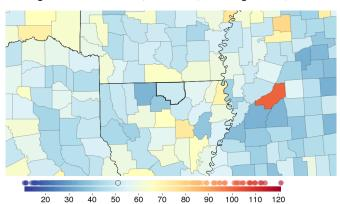


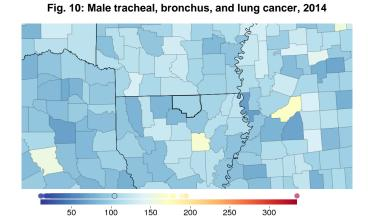
FINDINGS: TRACHEAL, BRONCHUS, AND LUNG CANCER

% change 1980-2014	National rank	National	Louisiana	Union Parish	Sex
+58.1	1945	43.8	50.3	51.0	Female
-33.5	2566	67.6	89.7	104.2	Male

rate per 100,000 population, age-standardized, 2014

Fig. 9: Female tracheal, bronchus, and lung cancer, 2014





FINDINGS: BREAST CANCER

% change 1980-2014	National rank	National	Louisiana	Union Parish	Sex
+2.2	2969	25.9	31.7	33.1	Female
-15.4	2750	0.3	0.5	0.4	Male

Fig. 11: Female breast cancer, 2014

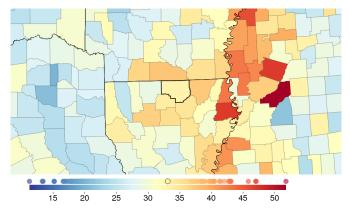
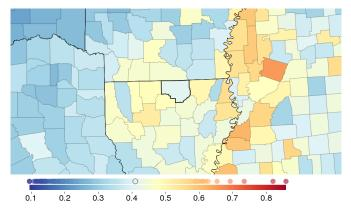


Fig. 12: Male breast cancer, 2014

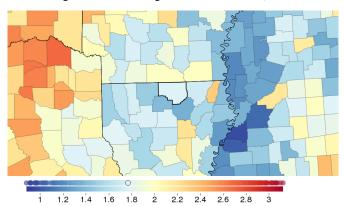


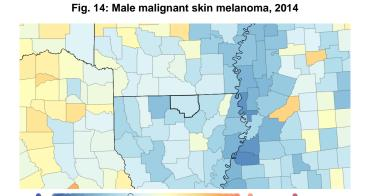
FINDINGS: MALIGNANT SKIN MELANOMA

% change 1980-2014	National rank	National	Louisiana	Union Parish	Sex
-13.9	564	1.9	1.5	1.8	Female
+29.0	767	4.5	3.7	4.2	Male

rate per 100,000 population, age-standardized, 2014

Fig. 13: Female malignant skin melanoma, 2014





FINDINGS: DIABETES, UROGENITAL, BLOOD, AND ENDOCRINE DISEASES MORTALITY

% change 1980-2014	National rank	National	Louisiana	Union Parish	Sex
+7.9	2896	49.6	73.7	82.2	Female
-2.5	2510	63.8	88.9	83.2	Male

Fig. 15: Female diabetes, urogenital, blood, and endocrine diseases mortality, 2014

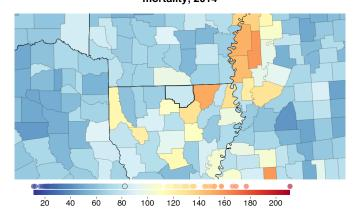
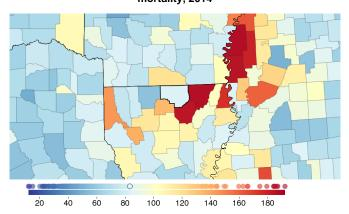


Fig. 16: Male diabetes, urogenital, blood, and endocrine diseases mortality, 2014

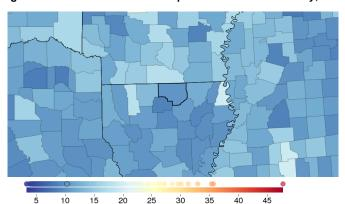


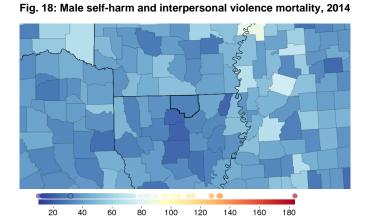
FINDINGS: SELF-HARM AND INTERPERSONAL VIOLENCE MORTALITY

Sex	Union Parish	Louisiana	National	National rank	% change 1980-2014
Female	10.3	11.8	9.0	1874	-7.7
Male	31.8	44.0	30.9	1450	-29.2

rate per 100,000 population, age-standardized, 2014

Fig. 17: Female self-harm and interpersonal violence mortality, 2014





FINDINGS: TRANSPORT INJURIES MORTALITY

% change 1980-2014	National rank	National	Louisiana	Union Parish	Sex
+7.0	2921	8.1	12.7	22.6	Female
-32.2	2766	19.8	32.0	47.6	Male

rate per 100,000 population, age-standardized, 2014

Fig. 19: Female transport injuries mortality, 2014

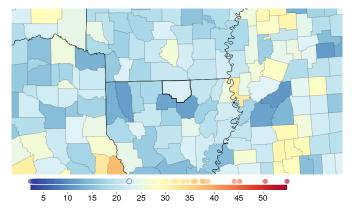
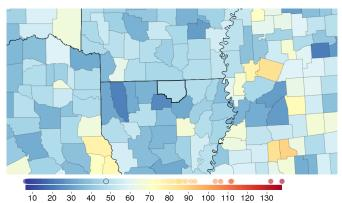


Fig. 20: Male transport injuries mortality, 2014



http://www.healthdata.org Union Parish, Louisiana | page 5

FINDINGS: MENTAL AND SUBSTANCE USE DISORDERS MORTALITY

% change 1980-2014	National rank	National	Louisiana	Union Parish	Sex
+463.4	994	8.2	9.6	6.2	Female
+135.7	1635	18.7	21.6	15.9	Male

rate per 100,000 population, age-standardized, 2014

Fig. 21: Female mental and substance use disorders mortality, 2014

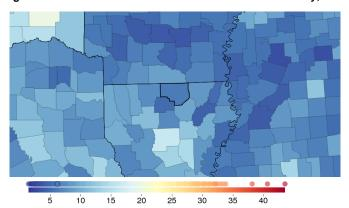
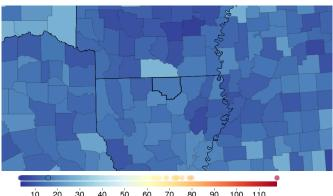


Fig. 22: Male mental and substance use disorders mortality, 2014



FINDINGS: CIRRHOSIS AND OTHER CHRONIC LIVER DISEASES MORTALITY

% change 1980-2014	National rank	National	Louisiana	Union Parish	Sex
+23.5	1546	11.8	12.9	12.3	Female
-6.7	1864	22.2	26.0	24.1	Male

Fig. 23: Female cirrhosis and other chronic liver diseases mortality,

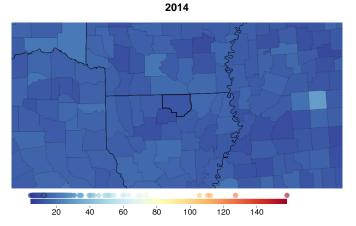
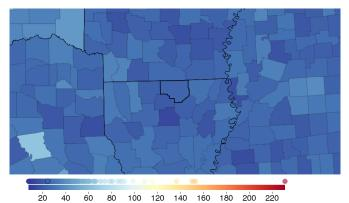


Fig. 24: Male cirrhosis and other chronic liver diseases mortality, 2014

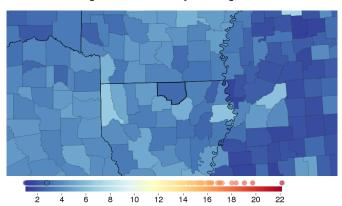


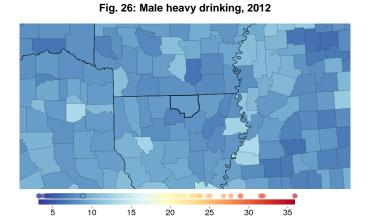
FINDINGS: HEAVY DRINKING

Sex	Union Parish	Louisiana	National	National rank	% change 2005-2012
Female	2.8	6.1	6.7	421	+58.7
Male	8.8	10.9	9.9	924	+22.5

prevalence (%), age-standardized, 2012

Fig. 25: Female heavy drinking, 2012





FINDINGS: BINGE DRINKING

% change 2002-2012	National rank	National	Louisiana	Union Parish	Sex
-7.9	95	12.4	11.3	4.8	Female
+3.3	592	24.5	25.4	19.3	Male

prevalence (%), age-standardized, 2012

Fig. 27: Female binge drinking, 2012

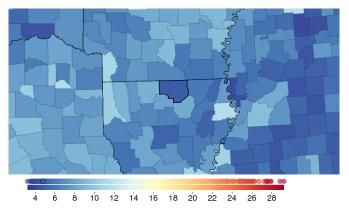
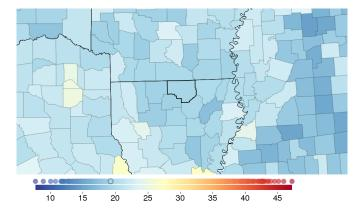


Fig. 28: Male binge drinking, 2012

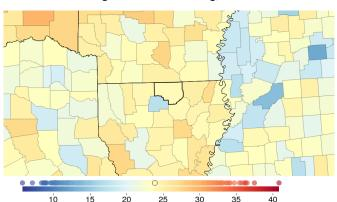


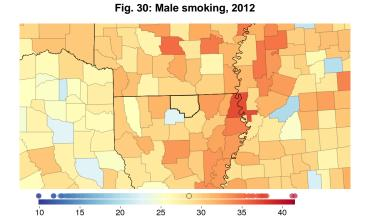
FINDINGS: SMOKING

% change 1996-2012	National rank	National	Louisiana	Union Parish	Sex
+8.0	2181	17.9	22.1	23.9	Female
-12.0	2311	22.2	27.9	28.5	Male

prevalence (%), age-standardized, 2012

Fig. 29: Female smoking, 2012





FINDINGS: OBESITY

% change 2001-2011	National rank	National	Louisiana	Union Parish	Sex
+33.4	2941	36.1	41.7	47.9	Female
+29.2	2722	33.8	39.4	40.6	Male

prevalence (%), age-standardized, 2011

Fig. 31: Female obesity, 2011

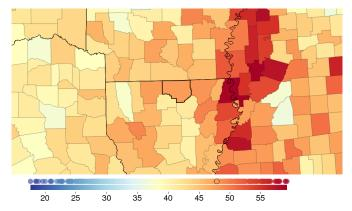
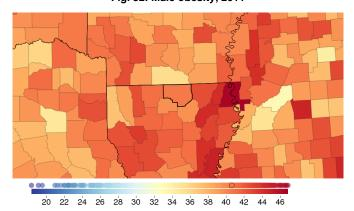


Fig. 32: Male obesity, 2011



FINDINGS: RECOMMENDED PHYSICAL ACTIVITY

Sex	Union Parish	Louisiana	National	National rank	% change 2001-2011
Female	39.9	42.8	52.6	2810	+13.3
Male	49.1	49.8	56.3	2350	+9.1

prevalence (%), age-standardized, 2011

Fig. 33: Female recommended physical activity, 2011

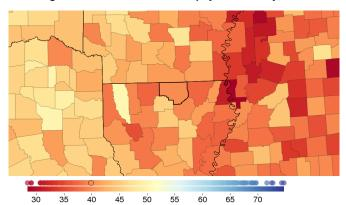
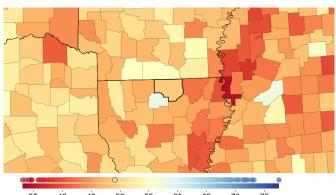


Fig. 34: Male recommended physical activity, 2011



CITATION:

Institute for Health Metrics and Evaluation (IHME), US County Profile: Union Parish, Louisiana. Seattle, WA: IHME, 2016.

Institute for Health Metrics and Evaluation 2301 Fifth Ave., Suite 600 Seattle, WA 98121 USA

Telephone: +1-206-897-2800 E-mail: engage@healthdata.org

www.healthdata.org

