US COUNTY PERFORMANCE

The Institute for Health Metrics and Evaluation (IHME) at the University of Washington analyzed the performance of all 3,142 US counties or county-equivalents in terms of life expectancy at birth, mortality rates for select causes, alcohol use, smoking prevalence, obesity prevalence, and recommended physical activity using novel small area estimation techniques and the most up-to-date county-level information.

Explore more results using the interactive US Health Map data visualization (http://vizhub.healthdata.org/subnational/usa).

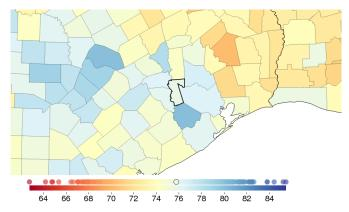
FINDINGS: LIFE EXPECTANCY

Sex	Waller County	Texas	National	National rank	% change 1980-2014
Female	80.3	80.8	81.5	1577	+3.4
Male	75.8	76.2	76.7	1521	+9.0

Fig. 1: Female life expectancy, 2014

life expectancy at birth (years), 2014

Fig. 2: Male life expectancy, 2014



FINDINGS: ALL-CAUSE MORTALITY

Sex	Waller County	Texas	National	National rank	% change 1980-2014
Female	733.1	694.2	667.8	1614	-13.2
Male	975.3	954.8	930.1	1318	-33.7

rate per 100,000 population, age-standardized, 2014

Fig. 3: Female all-cause mortality, 2014

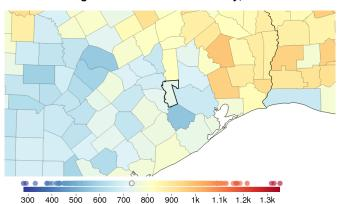
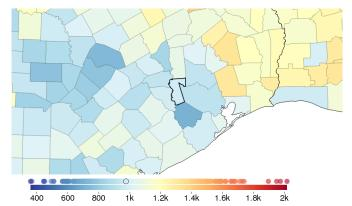


Fig. 4: Male all-cause mortality, 2014

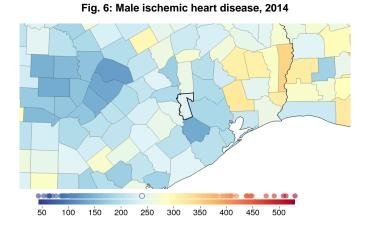


FINDINGS: ISCHEMIC HEART DISEASE

Sex	Waller County	Texas	National	National rank	% change 1980-2014
Female	173.5	127.2	124.9	2549	-21.7
Male	239.6	197.7	191.5	2227	-42.4

rate per 100,000 population, age-standardized, 2014

Fig. 5: Female ischemic heart disease, 2014



FINDINGS: CEREBROVASCULAR DISEASE (STROKE)

Sex	Waller County	Texas	National	National rank	% change 1980-2014
Female	52.9	52.0	47.4	1748	-39.0
Male	52.6	54.0	48.8	1643	-53.8

rate per 100,000 population, age-standardized, 2014

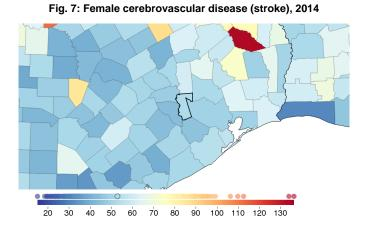
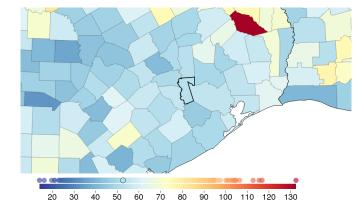


Fig. 8: Male cerebrovascular disease (stroke), 2014



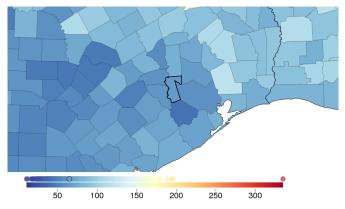
FINDINGS: TRACHEAL, BRONCHUS, AND LUNG CANCER

Sex	Waller County	Texas	National	National rank	% change 1980-2014
Female	39.6	38.4	43.8	785	+22.0
Male	64.8	62.9	67.6	968	-49.4

rate per 100,000 population, age-standardized, 2014

Fig. 9: Female tracheal, bronchus, and lung cancer, 2014

Fig. 10: Male tracheal, bronchus, and lung cancer, 2014



FINDINGS: BREAST CANCER

Sex	Waller County	Texas	National	National rank	% change 1980-2014
Female	30.6	25.6	25.9	2737	-8.7
Male	0.3	0.3	0.3	2100	-31.1

rate per 100,000 population, age-standardized, 2014

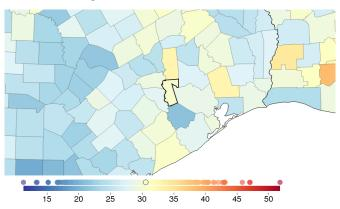
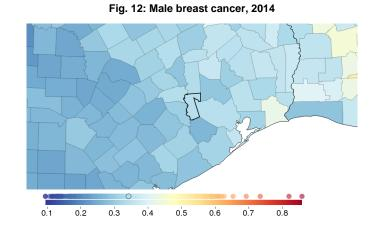


Fig. 11: Female breast cancer, 2014

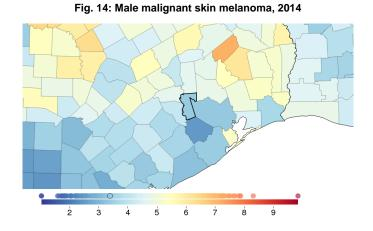


FINDINGS: MALIGNANT SKIN MELANOMA

Sex	Waller County	Texas	National	National rank	% change 1980-2014
Female	1.5	1.6	1.9	179	-13.4
Male	3.4	4.0	4.5	233	+7.8

rate per 100,000 population, age-standardized, 2014

Fig. 13: Female malignant skin melanoma, 2014



FINDINGS: DIABETES, UROGENITAL, BLOOD, AND ENDOCRINE DISEASES MORTALITY

Sex	Waller County	Texas	National	National rank	% change 1980-2014
Female	52.0	55.9	49.6	1317	-13.4
Male	61.2	66.9	63.8	1079	-5.5

rate per 100,000 population, age-standardized, 2014

Fig. 15: Female diabetes, urogenital, blood, and endocrine diseases mortality, 2014

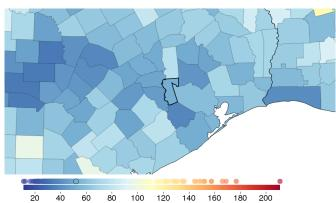
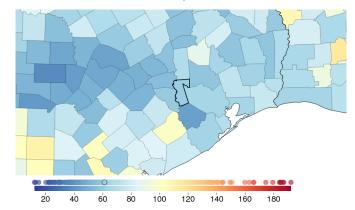


Fig. 16: Male diabetes, urogenital, blood, and endocrine diseases mortality, 2014

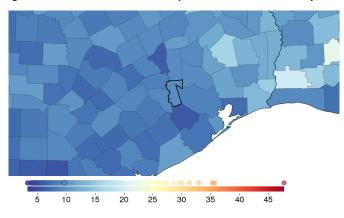


FINDINGS: SELF-HARM AND INTERPERSONAL VIOLENCE MORTALITY

Sex	Waller County	Texas	National	National rank	% change 1980-2014
Female	9.7	8.4	9.0	1632	-31.9
Male	31.3	28.8	30.9	1397	-29.5

rate per 100,000 population, age-standardized, 2014

Fig. 17: Female self-harm and interpersonal violence mortality, 2014



FINDINGS: TRANSPORT INJURIES MORTALITY

Sex	Waller County	Texas	National	National rank	% change 1980-2014
Female	13.8	9.5	8.1	1661	-31.2
Male	34.0	24.3	19.8	1881	-45.3

20

40

60

80

100

120

140

160

180

rate per 100,000 population, age-standardized, 2014

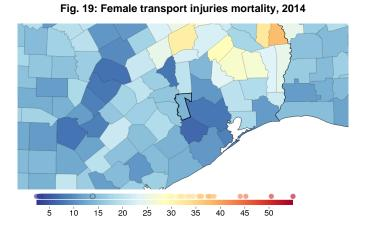
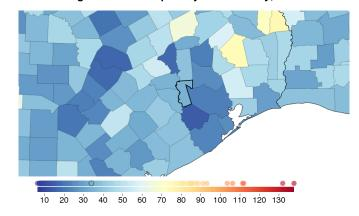


Fig. 20: Male transport injuries mortality, 2014

Fig. 18: Male self-harm and interpersonal violence mortality, 2014



FINDINGS: MENTAL AND SUBSTANCE USE DISORDERS MORTALITY

Sex	Waller County	Texas	National	National rank	% change 1980-2014
Female	9.8	6.4	8.2	2119	+503.7
Male	13.5	13.9	18.7	1214	+212.7

rate per 100,000 population, age-standardized, 2014

Fig. 21: Female mental and substance use disorders mortality, 2014

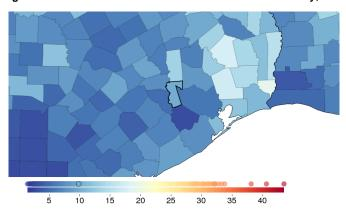
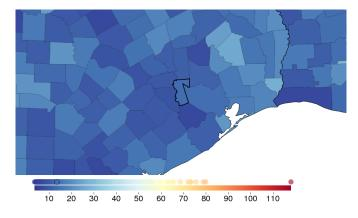


Fig. 22: Male mental and substance use disorders mortality, 2014



FINDINGS: CIRRHOSIS AND OTHER CHRONIC LIVER DISEASES MORTALITY

Sex	Waller County	Texas	National	National rank	% change 1980-2014
Female	11.1	14.5	11.8	1070	+2.5
Male	25.0	27.7	22.2	1997	-6.9

rate per 100,000 population, age-standardized, 2014

Fig. 23: Female cirrhosis and other chronic liver diseases mortality,

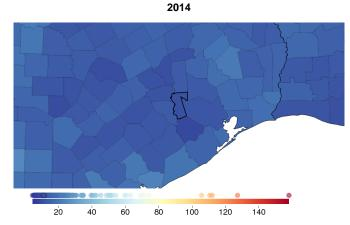
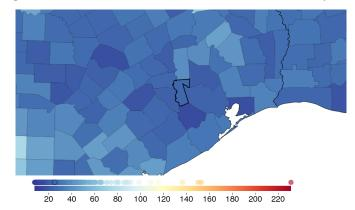


Fig. 24: Male cirrhosis and other chronic liver diseases mortality, 2014

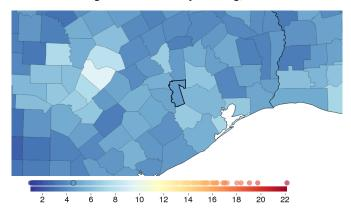


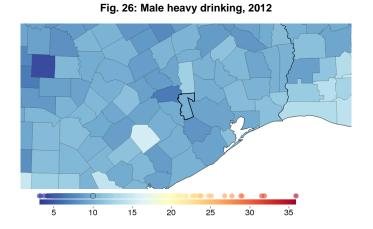
FINDINGS: HEAVY DRINKING

Sex	Waller County	Texas	National	National rank	% change 2005-2012
Female	4.5	5.3	6.7	1265	+6.3
Male	10.0	9.5	9.9	1449	+2.5

prevalence (%), age-standardized, 2012

Fig. 25: Female heavy drinking, 2012





FINDINGS: BINGE DRINKING

Sex	Waller County	Texas	National	National rank	% change 2002-2012
Female	8.1	10.8	12.4	874	-15.8
Male	24.7	24.5	24.5	1652	-4.2

prevalence (%), age-standardized, 2012

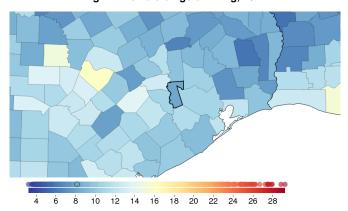


Fig. 27: Female binge drinking, 2012

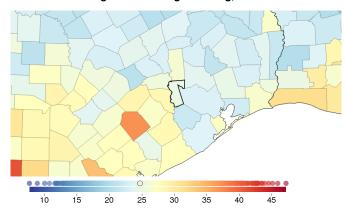


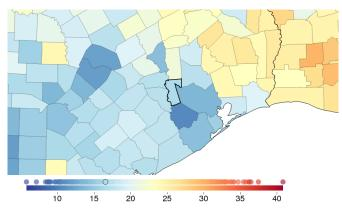
Fig. 28: Male binge drinking, 2012

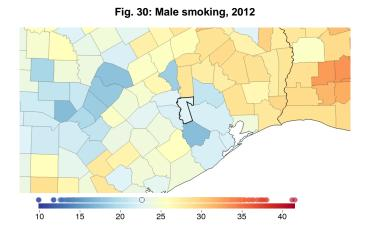
FINDINGS: SMOKING

Sex	Waller County	Texas	National	National rank	% change 1996-2012
Female	16.6	15.1	17.9	339	-15.7
Male	22.6	22.1	22.2	717	-19.4

prevalence (%), age-standardized, 2012

Fig. 29: Female smoking, 2012





FINDINGS: OBESITY

Sex	Waller County	Texas	National	National rank	% change 2001-2011
Female	42.6	38.9	36.1	2473	+18.4
Male	40.2	36.0	33.8	2641	+30.2

prevalence (%), age-standardized, 2011

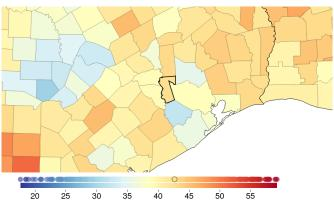
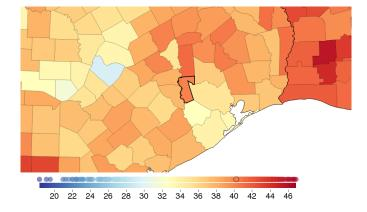
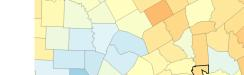


Fig. 31: Female obesity, 2011

Fig. 32: Male obesity, 2011





FINDINGS: RECOMMENDED PHYSICAL ACTIVITY

Sex	Waller County	Texas	National	National rank	% change 2001-2011
Female	45.7	49.5	52.6	2244	+13.6
Male	52.7	54.1	56.3	1731	+4.4

prevalence (%), age-standardized, 2011

Fig. 33: Female recommended physical activity, 2011

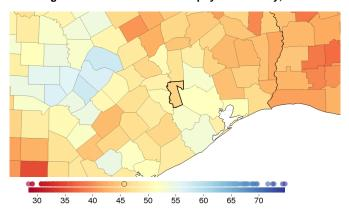
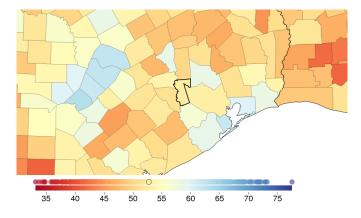


Fig. 34: Male recommended physical activity, 2011



CITATION:

Institute for Health Metrics and Evaluation (IHME), US County Profile: Waller County, Texas. Seattle, WA: IHME, 2016.

Institute for Health Metrics and Evaluation 2301 Fifth Ave., Suite 600 Seattle, WA 98121 USA Telephone: +1-206-897-2800 E-mail: engage@healthdata.org www.healthdata.org

